## Comprehensive Annual Financial Report

JUNE 30, 2002





Published and distributed by

### The Office of Business Services

Yavapai College 1100 East Sheldon Street Prescott, Arizona 86301 http://www.yc.edu

June 30, 2002



#### Yavapai County Community College District Comprehensive Annual Financial Report Fiscal Year Ended June 30, 2002

#### **Table of Contents**

#### **Introductory Section**

Letter of Transmittal	1
Government Finance Officers Association Certificate of Achievement	9
List of Principal Officers	10
Organizational Chart	11
Financial Section	
Independent Auditor's Report	13
Management's Discussion and Analysis	15
Basic Financial Statements:	
Statement of Net Assets	23
Statement of Revenues, Expenses, and Changes in Net Assets	24
Statement of Cash Flows	25
Notes to Financial Statements	27
Statistical Section	
Revenues by Source – Year Ended June 30, 2002	41
Expenses by Function – Year Ended June 30, 2002	<b>4</b> 2
Expenditure Limitation - Statutory Limit to Budgeted Expenditures -	
Last Ten Fiscal Years	<b>4</b> 3
Property Tax Levies and Collections - Last Ten Fiscal Years	44
Assessed Value and Current Market Value of All Taxable Property -	
Last Ten Fiscal Years	<b>4</b> 5
Property Tax Rates, Direct and Overlapping Governments -	
Last Ten Fiscal Years	<b>4</b> 6
Principal Taxpayers	47
Computation of Legal Debt Margin	48
Assessed Valuation, Tax Rate and Levy History - Last Ten Fiscal Years	49
Ratio of Net General Obligation Bonded Debt to Assessed Value and Net	
General Bonded Debt Per Capita - Last Ten Fiscal Years	<b>5</b> 0
Ratio of Annual Debt Service Expenditures for General Bonded Debt to	
Operating Expenses/Expenditures - Last Ten Fiscal Years	51
Computation of Direct and Overlapping Debt - General Obligation Bonds	52
Revenue Bond Coverage - Last Nine Fiscal Years	<b>5</b> 3
Historic Enrollment - Last Ten Fiscal Years	54
Student Enrollment/Demographic Statistics - Last Ten Fiscal Years	55
Economic Indicators for Yavapai County	56
Miscellaneous Statistics	57

#### **INTRODUCTORY**

[SECTION]





#### **Prescott Campus**

Business Services • 1100 East Sheldon Street, #6002 • Prescott, Arizona 86301-3297 (928) 776-2140 • FAX: (928) 776-2105

October 4, 2002

The District Governing Board of Yavapai County Community College District

The Comprehensive Annual Financial Report (CAFR) of the Yavapai County Community College District (the "District"), Prescott, Arizona for the fiscal year ended June 30, 2002, is submitted herewith.

Responsibility for both the accuracy of the presented data and the completeness and fairness of the presentation, including all disclosures, rest with the District. To the best of our knowledge and belief, the enclosed data is accurate in all material respects and are reported in a manner designed to present fairly the financial position and results of operations of the District. All disclosures necessary to enable the reader to gain an understanding of the District's financial activities have been included. Please read the management's discussion and analysis in conjunction with the Vice President of Finance and Facilities and Controller's transmittal letter.

This report is prepared in accordance with generally accepted accounting principles (GAAP) and in conformance with standards of financial reporting as established by the Government Accounting Standards Board (GASB) using the guidelines as recommended by the Government Finance Officers Association of the United States and Canada (GFOA).

This report has been separated into three sections:

- Introductory Section this section introduces the reader to the report and includes the Letter of Transmittal from the Vice President of Finance and Facilities and Controller, a list of principal officers, and the District's Organizational Chart.
- 2. <u>Financial Section</u> this section includes the management discussion and analysis, the basic financial statements, notes to the financial statements, as well as the independent auditors' report on the financial statements of the District.
- Statistical Section this section includes tables of unaudited data depicting the financial history of the District on a multi-year basis and other demographic information.

The District is required to undergo a single audit in conformity with the provisions of the Single Audit Act Amendments of 1996; the U.S. Office of Management and Budget Circular A-133; and <u>Government Auditing Standards</u> issued by the Comptroller General of the United States. Information related to this report, including the Schedule of Expenditures of Federal Awards and auditors' reports on internal controls and compliance with applicable laws and regulations will be available at a future date by contacting the Vice President of Finance and Facilities.

#### THE REPORTING ENTITY

The District is an independent reporting entity within the criteria established by GAAP and the GASB. Although the District shares the same geographic boundaries with Yavapai County, financial accountability over all activities related to public community college education in Yavapai County is exercised solely by the District. In accordance with GASB Statement No. 14, the financial reporting entity consists of a primary reporting entity and its component units. The District is a primary government because it is a special purpose political subdivision that has a separately elected governing body, is legally separate and is fiscally independent of other state and local governments. There are no component units combined with the District for financial statement presentation purposes, and the District is not included in any other government financial reporting entity.

The Yavapai College Foundation, Inc., is controlled by a separate board of directors and thus is not included in the financial statements of the District.

#### **HISTORY**

The District was established in 1966 under the Arizona Community College Law of 1960. During the first year of instruction, 1969-70, classes were held at various sites in Prescott. The first buildings were dedicated in February 1970 on 100 acres in Prescott that were once part of historic Fort Whipple. To better serve the growing communities on the east side of Yavapai County, the Verde Valley Campus was established in 1975 on 120 acres in Clarkdale. Yavapai College education centers have been built in Chino Valley and Prescott Valley, and a new Sedona Center for Arts and Technology opened in August 2000. Extension sites throughout the county complete the Yavapai District mosaic.

The District is accredited by the North Central Association of Colleges and Schools and has been throughout its history.

#### **SERVICE AREA**

Yavapai County, named for the Yavapai Native Americans ("Yavapai" means "The People of the Sun") is a land of extremes with a blend of the Old West and the contemporary. Yavapai County, one of the state's oldest counties, was among the original four counties created when Arizona was still a territory. The provisional seat of the Arizona territorial government was established at Fort Whipple on January 22, 1864. Yavapai County offers many local attractions ranging from natural to cultural to educational. Scenic pine forests provide year-round recreational opportunities. Museums, monuments, and rodeos reflect Arizona's tribal and territorial past.

The District serves a diverse student population in a rural area covering approximately 8,123 square miles (which is larger than the state of Massachusetts) with the 2000 census total population of 167,517, and a population density of 21 people per square mile.

#### **ECONOMIC OUTLOOK**

Yavapai County is located in the west central portion of the state. Its boundaries include the incorporated cities and towns of Camp Verde, Chino Valley, Clarkdale, Cottonwood, Prescott, Prescott Valley, and Sedona. The larger unincorporated areas of the county include the communities of Ashfork, Bagdad, Black Canyon City, Congress, Crown King, Mayer, Seligman, and Yarnell. Small business, light industry, service trades, ranching, mining, and tourism all contribute to the economy of Yavapai County. A rapidly growing retiree population has made Yavapai County one of the fastest growing rural counties in the country with a population estimated to increase to 240,000 by the year 2020.

Property taxes provide the majority of funding for the District. The assessed value of property will increase by 8.5% for fiscal year 2002-03. The value of new construction permits (commercial and residential) increased by 11.7 percent over last fiscal year. This growth, along with the increase in assessed property values, is projected to continue for the next few years.

The national economy has remained relatively stable this year; however, the state has experience a downturn in revenues. The state's dependence on sales tax revenues has suffered with the slowing of the state's economy. Yavapai County's economy has experienced continued growth. Despite the county's strengthening economy, the District must contend with the continued limited and/or reduced funding from the state. The District is committed to improving and offering additional service to meet the county needs. These efforts are achieved through careful monitoring of expenditures, innovative partnerships, and taking advantage of all cost savings.

#### **MAJOR PROGRAM INITIATIVES**

Yavapai College has made strides during the past year in the areas of master planning, new programs, student achievement, grant funded projects, North Central Association (NCA) accreditation, and facilities.

#### **Master Plan Implementation**

Implementations of the \$69.9 million master plan proceeded on schedule during the fiscal year ended June 30, 2002. The grand opening of the 14,000 square foot addition to the Prescott Valley Center was held in January 2002. The facility was expanded to house police, firefighter and emergency medical training programs. Groundbreaking for the new Agribusiness and Science Technology Center in Chino Valley took place in July 2002. The new center will provide needed space to support growing enrollment in the agribusiness

disciplines, as well as upgraded facilities for the construction technology programs. Design of the new 15,000 square foot Northern Arizona Regional Skill Center on the Verde Valley Campus was completed this year. Grounding is slated for November 2002. Programs at the center will focus on six key areas: business and office technology, basic health-related occupations, construction and building maintenance, hospitality and tourism, information technology management, and manufacturing/engineering technology.

#### **Enrollment**

The District experienced the highest enrollment in the college's 30-year history during the fiscal year. Full-time student equivalent (FTSE) increased by 5.2% for the fall semester and 7.7% for the spring semester, the largest increase in six years. This increase was the highest percentage increase in comparison with the other community college districts in the state. Individual programs with the highest increases included accounting, digital media arts, gunsmithing, fire science, liberal arts, science and math, technology, and administration of justice.

#### **Student Achievement**

Student accomplishment continues to be our most important gauge of success. Four students were named to the 2002 All-Arizona Academic Team. A total of 272 students graduated with degrees or certificates. Throughout the course of the academic year, 133 students completed the Career Skills program, 56 graduated from the Northern Arizona Regional Training Academy, and 45 students completed all requirements of the Nursing Program. An additional 345 students completed studies and passed the exam to earn a high school equivalency diploma.

#### North Central Association (NCA) Accreditation

The process for the continuing accreditation by the Higher Learning Commission of the NCA continued throughout the current fiscal year. There are 150 faculty, staff, adjunct faculty, administrators, and community members serving six criterion committees. The self-study steering committee will complete a draft of the study this summer. The report will be reviewed by the college community during the fall and the final report issued shortly thereafter. A team of higher education colleagues will visit Yavapai College in the spring of 2003 with official continuing accreditation announced in the fall of 2003 or early spring of the next year.

#### **Facilities**

The District was heavily involved in facilities planning, expansion, and construction processes. The District reached another master plan milestone as it completed the schematic design phase of all buildings, which are scheduled, for construction during fiscal year 2002-03. The District will use the newly acquired Arizona Department of Transportation (ADOT) building as swing space as the master plan construction begins during fiscal year 2002-03.

#### **FUTURE PROGRAM INITIATIVES**

The first issuance of general obligation bonds in the amount of \$25 million was secured August 1, 2001. This bond issue will fund Phase I of the Master Plan. Major facilities development initial construction projects include:

- The Verde Valley Campus Northern Arizona Regional Skill Center
- Library and computer commons on the Verde Valley Campus
- Construction of the computer commons/library/information center on the Prescott Campus
- Construction of the 3D Studio Arts building on the Prescott Campus
- Construction of community pool facility on the Prescott Campus
- Construction of the Agribusiness and Science Technology Center
- Rehabilitation of the ADOT property buildings and infrastructure for the Prescott Campus and District services use
- Upgrades to infrastructure and utilities on the Prescott and Verde Valley Campuses

Through a combination of District tax-based dollars and Proposition 301 funds (workforce development), the 2002-03 budget will support new programming in critically needed areas of workforce development. New and expanded programs will include:

- Expansion of the Agribusiness Technology Program
- Implementation of the Applied Gerontology Program
- Development of an Engineering Technology Program
- Digital photography/commercial graphics courses on the Prescott Campus
- Computer applications positions on the Prescott and Verde Valley Campuses
- County and statewide initiatives in teacher education and certification
- Vice President for Workforce and Economic Development

Continuation of support for the NCA re-accreditation process is planned for the upcoming year. Academic program reviews will continue in the areas of Allied Health and Nutrition, Art, Business Administration, Languages, Welding, Physical Education/Recreation, and Specialty Businesses. Service area program reviews will include Distributed Learning, Leadership Center, Library Learning Center, Business Office, Human Resources, and the Mail Center.

#### FINANCIAL INFORMATION

Effective management of these funds through internal control, budgetary controls, cash management, and financial reporting fulfills the District's responsibilities for stewardship, safeguarding of assets, and accountability to resource providers.

#### **Internal Control**

In developing and evaluating the District's accounting system, consideration is given to the adequacy of internal controls. Internal controls are designed to provide reasonable, but not absolute assurance regarding the safeguarding of assets against loss from unauthorized use or disposition, and the reliability of financial records for preparing financial statements and maintaining accountability for assets. The concept of reasonable assurance recognizes that the cost of a control should not exceed the benefits likely to be derived, and that the evaluation of costs and benefits requires estimates and judgments from management.

All internal control evaluations occur within the above framework. We believe that the District's internal controls adequately safeguard assets and provide reasonable assurance of proper recording of financial transactions.

#### **Budgetary Controls**

The District maintains budgetary controls in the form of line item budgets and budget transfer restrictions by function and object. The objective of these budgetary controls is to ensure compliance with the annual budget adopted by the District Governing Board.

The District complies with state statutes requiring that a report of the District's adopted budget be filed annually with the State Board of Directors for Community College of Arizona (State Board). The District also demonstrates compliance by issuance of an annual budgeted expenditure limitation report that is examined by the Office of the Auditor General. The expenditure limitation calculation determines the maximum allowable expenditure supported by state appropriations and property tax levies.

#### **Cash Management**

The District is governed by the Arizona Revised Statutes relating to the overall investment of idle public funds. The fiduciary responsibility of such investments is entrusted to the District Governing Board and facilitated through the Vice President of Finance and Facilities.

The District invests idle funds in a prudent, conservative, and secure manner for the highest yield as prescribed by Arizona Revised Statutes. The District has maintained a cash-forecasting program to obtain the highest yield on idle cash. The principal investment vehicle used during the fiscal year has been a pooled investment with the County Treasurer. The pool has provided the District with a safe, high yielding liquid investment.

#### **Financial Reporting**

The Comprehensive Annual Financial Report (CAFR) for the District was formulated with data from several sources including District records and the Yavapai County Treasurer and Assessor Offices. These statements present information on the financial condition of the District and whether resources were adequate to cover the costs of providing services

during the reporting period. The District's CAFR is distributed to the District Governing Board and executive management, Federal and State agencies, and financial institutions as well as others throughout the general public. Internal management reports are customized and provided to meet the information and decision-making needs at all levels of the organization and to aid management in the allocation of resources.

The Notes to the Financial Statements are an integral part of this Comprehensive Annual Financial Report and should be read for a full understanding of the financial information presented within.

#### **RISK MANAGEMENT**

The District maintains a full complement of insurance coverage in accordance with requirements established by the State Board. Liability coverage is carried on a broad basis, including errors and omissions and "wrongful acts" coverage and is maintained with the policy limits in excess of \$25,000,000. Property coverage is maintained on a replacement value basis in accordance with an agreed upon schedule of values. Additional coverage includes auto fleet liability, crime and fidelity coverage, boiler and machinery insurance, workers' compensation and student accident coverage. The District also maintains separate medical malpractice insurance covering students engaged in training in the health related professions.

District staff includes a full-time employee, dedicated to the risk management function, who endeavors to minimize the cost of funding risks through the implementation of safety and loss procedures.

#### **INDEPENDENT AUDIT**

The District utilizes the audit services of Miler, Allen and Company, P.C. to comply with Arizona Revised Statutes that require an annual audit of the District's financial statements. The Independent Auditor's Report is included in the CAFR. The District received an unqualified opinion.

#### GFOA CERTIFICATE OF ACHIEVEMENT

The Government Finance Officers Association of the United States and Canada (GFOA) awarded a Certificate of Achievement for Excellence in Financial Reporting to Yavapai County Community College District for its comprehensive annual financial report for the fiscal year ended June 30, 2001. In order to be awarded a Certificate of Achievement, a government must publish an easily readable and efficiently organized comprehensive annual financial report. This report must satisfy both generally accepted accounting principals and applicable legal requirements.

A Certificate of Achievement is valid for a period of one year only. We believe that our current comprehensive annual financial report continues to meet the Certificate of Achievement Program's requirements and we are submitting it to the GFOA to determine its eligibility for another certificate.

#### **ACKNOWLEDGEMENTS**

The preparation of this report could not be accomplished without the efficient and dedicated efforts of the Business Office staff. We would like to express our appreciation to all those who assisted in, and contributed to, the preparation of this report.

Respectfully submitted,

Terry W. Bowmaster

Vice President for Finance and Facilities

Robert E. Lynch

Rober E. Symb

Controller

# Certificate of Achievement for Excellence in Financial Reporting

Presented to

#### Yavapai County Community College District, Arizona

For its Comprehensive Annual Financial Report for the Fiscal Year Ended June 30, 2001

A Certificate of Achievement for Excellence in Financial Reporting is presented by the Government Finance Officers Association of the United States and Canada to government units and public employee retirement systems whose comprehensive annual financial reports (CAFRs) achieve the highest standards in government accounting and financial reporting.

UNITED STATES OF THE CANDA CORPORATION President

CANDADA CORPORATION

CANDADA CORPORATION

CHICAGO

EXECUTIVE Director

#### YAVAPAI COUNTY COMMUNITY COLLEGE DISTRICT

#### PRINCIPAL OFFICERS

June 30, 2002

#### DISTRICT GOVERNING BOARD

Dr. Ed Harris, Chair, District 3

Mr. Herald Harrington, Secretary, District 5

Dr. Donna Michaels Harrington, District 4

Mr. Tony Decker, District 2

Mr. Dan Main, District 1

#### **PRESIDENT**

Dr. Doreen D. Dailey

#### **ADMINISTRATION**

Mr. Bob Salmon, Vice President and District Provost

Mr. Paul Kessel, Vice President of Verde Valley and Instructional Support Services

Ms. Joan Laurence, Vice President of Workforce and Economic Development

Mr. Terry W. Bowmaster, Vice President for Finance and Facilities

Public Services Education & Training Athletics / HPER Science & Math Liberal Arts Technical Certification Career Skills Center Dean Of Instruction Curriculum; Prescott Campu Academic Operations Teacher Education Nursing Veteran's Upward Bound Prescott Valley Program Gunsmithing BUCS School-to-Work Bob Saimon

Voe President & Provost
Prescott, Chino, Pre scott Valley, &
belance of West County Agribusiness Technology Educational Talent Search Associate Dean Balance of County Program University Relations and Pertnerships Chino Valley Education Center Institutional Research Office of Instruction Faculty Senate Technology Olvision Non-credit Program Senior Programs (Elderhostel) Outlying Areas Landscape and Grds Supv Maintenance & Operations Purchasing & Contract Services Director Facilities Management Custodial Bervices Terry Bowmester
Wee President of Finance & Facilities Community Events Performence Hall Business Office Yavapai County Community College District Organizational Chart as of June 30, 2002 Yavapai College Foundation Professional Development Center Community and Professional Education Leadership Center Joan Lawrence Morkibros & Economic Davelopment Doreen Dalley President Advertising and Public Relations Design Services Recruitment Steve Morris Director of Marketing Project Management Human Resources Vacant Eliractor Human Resources Training Development & Grants Nell Goodell Design Project Manager Master Plan Student Services - Verde Valley Associate Dean Instructional Support, DIBC & Libraries West County - Assistant Dean Community Programs Sedona Center for the Arts & Technology Northern AZ Pegional Skills Center Information Technology Services Dean of Instruction Vends Velley Curriculum Programs Student Services Campus Safety Distributed Learning A.D.A. Coordinator Library Services Business Office - Verde Instruction - W Facilities - W Student Services

Visual & Performing Arts

This Page Intentionally Left Blank

**FINANCIAL** 

[SECTION]



#### MILLER, ALLEN & CO., P.C.

Certified Public Accountants

MARK L. LANDY, C.P.A. STEPHEN T. HARRIS, C.P.A. 5333 NORTH 7TH STREET, SUITE 100 PHOENIX, ARIZONA 85014 TEL (602) 264-3888 FAX (602) 230-0348

> ROBERT L. MILLER, C.P.A. (1931 - 1992)

#### Independent Auditors' Report

The Auditor General of the State of Arizona

The Governing Board of Yavapai County Community College District

We have audited the accompanying basic financial statements of Yavapai County Community College District as of and for the year ended June 30, 2002, as listed in the table of contents. These financial statements are the responsibility of the District's management. Our responsibility is to express an opinion on these financial statements based on our audit.

We conducted our audit in accordance with U.S. generally accepted auditing standards and the standards applicable to financial audits contained in *Government Auditing Standards*, issued by the Comptroller General of the United States. Those standards require that we plan and perform the audit to obtain reasonable assurance about whether the financial statements are free of material misstatement. An audit includes examining, on a test basis, evidence supporting the amounts and disclosures in the financial statements. An audit also includes assessing the accounting principles used and significant estimates made by management, as well as evaluating the overall financial statement presentation. We believe that our audit provides a reasonable basis for our opinion.

In our opinion, the basic financial statements referred to above present fairly, in all material respects, the financial position of Yavapai County Community College District as of June 30, 2002, and the changes in financial position, including cash flows, of the District for the year then ended in conformity with U.S. generally accepted accounting principles.

As described in Note 2, the District adopted the provisions of GASB Statement No. 35, Basic Financial Statements and Management's Discussion and Analysis for Public Colleges and Universities, as of June 30, 2002, to implement a new financial reporting model.

The Management's Discussion and Analysis on pages 15 through 22 is not a required part of the basic financial statements but is supplementary information required by the Governmental Accounting Standards Board. We have applied certain limited procedures, which consisted principally of inquiries of management regarding the methods of measurement and presentation of the required supplementary information. However, we did not audit the information and express no opinion on it.

The information included in the introductory and statistical sections listed in the table of contents has not been subjected to the auditing procedures applied in our audit of the basic financial statements and, accordingly, we express no opinion on such information.

In accordance with *Government Auditing Standards*, we have also issued our report dated October 4, 2002 on our consideration of the District's internal control over financial reporting and our tests of its compliance with certain provisions of laws, regulations, contracts, and grants. That report is an integral part of an audit preformed in accordance with *Government Auditing Standards* and should be read in conjunction with this report in considering the results of our audit.

Miller, Allen Eler, P.C.

#### MANAGEMENT'S DISCUSSION and ANALYSIS

This section of the Yavapai County Community College District (the "District"), Comprehensive Annual Financial Report (CAFR) presents management's discussion and analysis of the District's financial performance during the fiscal year ended June 30, 2002. This management's discussion and analysis is designed to focus on current activities, resulting change and current known facts. Please read it in conjunction with the Vice President for Finance and Facilities and Controller's transmittal letter on page 1, the District's financial statements which begin on page 23 and the notes to the financial statements beginning on page 27.

#### **Basic Financial Statements**

Beginning with fiscal year 2001-02, the District has presented its annual financial statements in accordance with newly-effective pronouncements issued by the Government Accounting Standards Board (GASB), the authoritative body for establishing Generally Accepted Accounting Principles (GAAP) for state and local governments, including public institutions of higher learning. These new pronouncements permit public colleges and universities to use the guidance for special-purpose governments engaged only in business-type activities in their separately issued financial statements. The reader will observe that the presentation format has shifted from a columnar fund group to a consolidated, single-column, entity-wide format – similar to the type of financial statements one might encounter from a typical business enterprise or a not-for-profit organization. The basic financial statements consist of the following:

The Statement of Net assets reflect the financial position of the District at June 30, 2002. It shows the various assets owned or controlled, related liabilities and other obligations and the various categories of net assets. Net assets is an accounting concept defined as total assets less total liabilities, and represents institutional equity or ownership in the total assets of the District.

The Statement of Revenues, Expenses, and Changes in Net Assets reflects the results of operations for the fiscal year ended June 30, 2002. It shows the various revenues and expenses, both operating and nonoperating, reconciling the beginning net asset amount to the ending net asset amount – which is shown on the Statement of Net Assets described above.

The Statement of Cash Flows reflects the cash inflows and outflows of cash and cash equivalents for the year ended June 30, 2002. It shows the various cash activities by type, reconciling the beginning cash and cash equivalents amount to the ending cash and cash equivalent amount – which is shown on The Statement of Net Assets described above. In addition, this statement reconciles cash flows from operating activities to operating income/(loss) on the Statement of Revenues, Expenses, and Changes in Net Assets described above.

#### **Financial Highlights and Analysis**

Consistent with its mission to provide effective learning environments, instruction is the primary function of the District. Major funding sources supporting all functions include property taxes, state appropriations, and tuition and fees. The District exercises primary and secondary tax levy authority for generation of funds for operating, capital equipment and improvements, and debt retirement purposes. Although total revenues have been increasing, in recent years the mix of funding sources has gradually been shifting. Over the past ten years, property taxes as a percent of total revenues has risen while the proportionate share of tuition and fees and state appropriations have declined.

The District has elected to not restate prior periods for purposes of providing the comparative data for this Management's Discussion and Analysis (MD&A). However, in future years, when prior-period information is available, a comparative analysis will be presented. The condensed financial information below highlights the main categories of the Statement of Net assets and the Statement of Revenues, Expenses, and Changes in Net Assets.

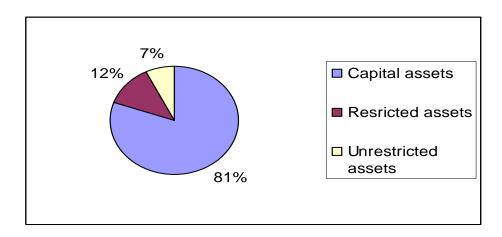
#### **Condensed Financial Information**

#### Condensed Statement of Net Assets as of June 30, 2002

Assets: Current assets Non-current assets, other than capital assets Capital assets, net of depreciation Total assets	\$ 4,558,612 20,700,161 <u>29,560,790</u> 54,819,563
Liabilities: Current liabilities Non-current liabilities Total liabilities	2,369,573 30,336,736 32,706,309
Net assets: Capital assets, net of related debt Restricted net assets Unrestricted net assets Total net assets	17,826,836 2,661,776 <u>1,624,642</u> \$22,113,254

As noted earlier, net assets reflect the financial position of the District. The largest portion of the District's net assets (80.6 percent) reflects our investment in capital assets (e.g., land, buildings, improvements other than buildings, equipment, and library collections), net of depreciation, less any related debt used to acquire those assets still outstanding. The District uses these assets to provide services to students; consequently, these assets are not available for future spending. Although the District's investment in its capital assets is reported net of related debt, it should be noted that the resources to repay this debt must be provided from other sources since the capital assets themselves cannot be used to liquidate these liabilities.

#### **Net Assets**



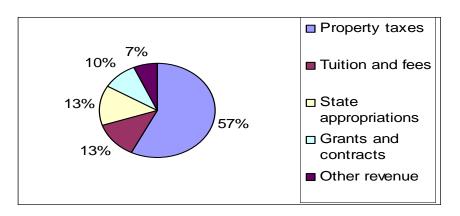
An additional portion of the District's net assets (12 percent) represents resources that are subject to external restrictions on how they may be used. The remaining balance of unrestricted net assets of \$1,624,642 may be used to meet the District's ongoing mission to the public. At the end of the year, the District is able to report positive balances in all three categories of net assets.

#### Condensed Statement of Revenues, Expenses, and Changes in Net Assets For the Year Ended June 30, 2002

#### Revenues Operating Tuition and fees \$5,743,255 Government grants and contracts 4,262,416 Other 2,270,716 Nonoperating 25,163,069 Property taxes State aid 5,304,876 Investment income 682,068 Other 37,671 Total revenues 43,464,071 **Expenses** Operating 39,606,188 Nonoperating 1,501,070 Total expenses 41,107,258 Income before other revenues, expenses, gains 2,356,813 Capital appropriations, grants, and gifts 611,767 Increase in net assets 2,968,580 Total net assets, July 1, 2001 19,144,674 Total net assets, June 30, 2002 \$22,113,254

Net assets increased by \$2,968,580 over the previous year. This increase was attributed to an increase in restricted net assets reserved for capital improvements and an increase in capital net assets with the completion of several major projects.

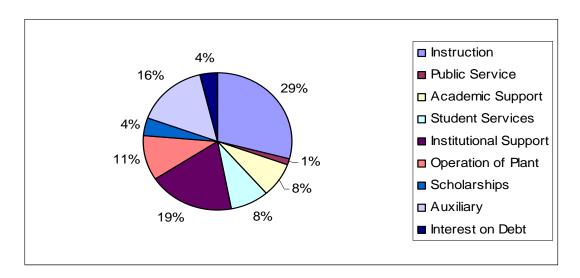
#### **Revenues by Source**



Operating revenues include tuition and fees – net of scholarship discounts and allowances. In compliance with the new reporting pronouncements issued by GASB, these are now recorded as an offset to revenue, instead of as an expense. Depreciation expense is recorded for the first time this fiscal year in accordance with the adoption of the full accrual basis of accounting. The construction and acquisition of capital assets, although budgeted and tracked as an expenditure in the accounting system, are not reflected as an expense in these statements. Such transactions are reported as an asset – with the systematic allocation of such costs expensed over the useful life of the asset constructed or acquired.

The District shows an operating loss, reflective of the fact that two of the three main revenue sources – property taxes and state appropriations – are considered nonoperating revenues. For a description of the difference between operating and nonoperating, please refer to the Summary of Significant Accounting Policies (Footnote 1).

#### **Expenses by Function**



#### Capital Assets and Debt Management

Several of the Master Plan Project construction projects were in progress during this year, with significant expansion and/or construction taking place at the Prescott Valley Center and the Agribusiness and Science Technology Center in Chino Valley. The new Prescott Valley Center was in operation for the spring semester. The Chino Valley Agribusiness and Science Technology Center will be completed in 2003. In addition, architects have been selected to design a new 15,000 square foot facility on the Verde Valley Campus and a new 50,000 square foot building on the Prescott Campus. Funding for this capital development plan came from general obligation bond debt (discussed below), which will be issued in series over the next several years.

Equipment, along with all other capital assets (except land), is reported net of accumulated depreciation for the first time this year in accordance with the new reporting standards issued by GASB. This has the effect of reducing the book value of overall assets. Depreciation totaled \$1,499,182 for the year, and is now shown as an operating expense on the Statement of Revenues, Expenses and Changes in Net Assets. Additional information on the District's capital assets can be found in Note 5 to the basic financial statements.

The District's general obligation bond debt issues are rated Aaa by Moody's Investors Service and AAA by Standard & Poors. The District revenue bond debt issue is rated BBB+ by Standard & Poors. These ratings indicate the high quality and strong credit attributes of the District's obligations. During the fiscal year, there have been no changes in credit ratings or debt limitations that may affect future financing for the District.

During the Project of 1988, the District issued \$11,300,000 in general obligation bonds in three separate series. This project included the construction of the Performance Hall and other improvements. On August 1, 1993, the District issued \$6,425,000 of general obligation refunding bonds which refunded a portion of the Project of 1988 Series A and B.

In March 1993, the District issued \$2,500,000 of revenue bonds to construct, furnish and equip a residence hall. Repayment of revenue bond debt is administered by the trust department of a local bank and is repaid from student fee revenues and interest earnings on investments held by the trustee. Revenue bond proceeds and required reserves are deposited into irrevocable trust accounts pursuant to the bond indentures.

On October 1, 1999, the District issued \$4,425,000 of fixed-rate pledged revenue obligations under a trust agreement with U.S. Bank. The obligations are payable solely from lease payments pursuant to a lease purchase agreement. The revenue obligations are subject to a one-time optional redemption by the District to be exercised on or before October 1, 2001. The financing provided funds for five capital projects involving new buildings and repairs, improvements, and major renovations to existing buildings.

On August 1, 2001, the District issued \$25,955,000 in general obligation improvement and refunding bonds. Of this amount, \$955,000 was used to refund the remaining balance of the Project of 1988, 1991 Series C, and, \$3,030,000 was used to defease the Pledged Revenue Obligations Series of 1999. The remaining balance of \$21,970, 000 will be used to fund the Master Plan Project of 2001 (see below). General obligation bond debt is funded from secondary property tax levies collected by the Yavapai County Treasurer.

Bonds outstanding at June 30, 2002, were as follows:

<u>Description</u> General obligation	Original <u>Amount</u>	Maturity <u>Ranges</u>	Interest <u>Rates</u>	Outstanding <u>Principal</u>
bonds Project of 2001- Series A	\$25,955,000	7/1/03-2022	3.75 – 4.75%	\$22,345,000
Series 1993 Capital Appreciation				
(face value of \$675,000 less unamortized				
discount of \$33,775) Current Interest	1,915,000 6,135,000	7/1/03 7/1/04-2010	5.2% 5.05 – 5.4%	641,225 5,175,000
Revenue bonds Series 1993	2,500,000	7/1/03-2012	5.55 – 6.0%	1,815,000

#### <u>Current Factors Having Probable Future Financial Significance</u>

The District is in the process of implementing the \$69.5 million voter-approved Master Plan Project of 2001. The second general obligation bond issue is planned for June 2003 in the amount of \$25 million to be funded by a secondary assessment of county property taxes. Major facilities development construction projects include:

- The Verde Valley Campus Northern Arizona Regional Skill Center
- Construction of a 50,000 square foot computer commons/library/information center on the Prescott Campus
- Construction of the Chino Valley Technical Training Center
- Rehabilitation of the ADOT property buildings and infrastructure for the Prescott Campus and College services use
- Expansion of Prescott Valley Public Services Education and Training areas
- Upgrades to infrastructure and utilities on the Prescott and Verde Campuses

#### **Request for Information**

This discussion and analysis is designed to provide a general overview of the Yavapai County Community College District's finances for all those with an interest in such matters. Questions concerning any of the information provided in this Comprehensive Annual Financial Report or requests for additional financial information should be addressed to the Office of Business Services, Yavapai District, 1100 E. Sheldon Street, Prescott, AZ 86301.

#### YAVAPAI COUNTY COMMUNITY COLLEGE DISTRICT (YAVAPAI COLLEGE) Statement of Net Assets June 30, 2002

ASSETS:	
Current assets:	
Cash and cash equivalents	\$ 2,703,35
Receivables (net of allowances for uncollectibles)	
Property tax	894,15
Government grants and contracts	362,19
Student loans, current portion	45,87
Other	265,63
Prepaid expenses	287,40
Total current assets	4,558,61
Noncurrent assets:	
Restricted assets:	
Cash and cash equivalents	19,583,53
Cash and investments held by trustee	411,27
Property tax receivable (net of allowance for uncollectibles)	284,73
Student loans receivable (net of allowance for uncollectibles)	347,21
Other Receivables	73,40
Capital assets, not being depreciated	2,414,56
Capital assets, being depreciated, net	27,146,22
Total noncurrent assets	50,260,95
Total assets	54,819,56
LIABILITIES:	
Current Liabilities:	
Accounts payable	370,20
Accrued payroll and employee benefits	565,23
Interest payable	53,08
Deposits held in custody for others	84,61
Deferred revenues	275,49
Current portion of compensated absences payable	86,91
Current portion of long-term debt	927,51
Other	6,50
Total current liabilities	2,369,57
Noncurrent liabilities:	
Compensated absences payable	818,23
Dormitory deposits	51,58
Long term debt	29,363,34
Other	103,57
Total noncurrent liabilities	30,336,73
Total liabilities	32,706,30
NET ASSETS:	
Invested in capital assets, net of related debt	17,826,83
Restricted:	1
Expendable:	1
Grants and contracts	91,18
Loans	619,15
Capital projects	1,497,34
Debt service	454,10
Unrestricted	1,624,64
a unitedituded	

#### YAVAPAI COUNTY COMMUNITY COLLEGE DISTRICT (YAVAPAI COLLEGE)

#### Statement of Revenues, Expenses, and Changes in Net Assets Year Ended June 30, 2002

Operating revenues:	
Tuition and fees pledged as security for revenue bonds (net of	
scholarship allowances \$798,058)	\$ 5,743,255
Government grants and contracts	4,262,416
Bookstore sales	111,627
Food service sales pledged as security for revenue bonds (net of	
scholarship allowances \$331,963)	431,637
Dormitory rentals pledged as security for revenue bonds (net of	
scholarship allowances \$306,474)	326,812
Other	1,400,640
Total operating revenues	12,276,387
Operating expenses:	
Educational and general:	
Instruction	11,601,616
Public service	536,281
Academic support	3,108,890
Student services	3,336,776
Institutional support	7,470,555
Operation and maintenance of plant	4,180,510
Scholarships	1,618,905
Auxiliary enterprises	6,253,473
Depreciation	1,499,182
Total operating expenses	39,606,188
Total operating supervises	
Operating loss	(27,329,801)
Nonoperating revenues(expenses):	
Property taxes	25,163,069
State appropriations	4,895,200
Share of state sales taxes	409,676
Private gifts	31,900
Investment income	682,068
Interest expense on debt	(1,501,070)
Gain on disposal of capital assets	5,771
Total nonoperating revenue(expenses)	29,686,614
Income before other revenues, expenses, gains or losses	2,356,813
expenses, gains or losses	
Capital appropriations	605,900
Capital grants and gifts	5,867
Increase in net assets	2,968,580
Net Assets:	
Total net assets - July 1, 2001, as restated	19,144,674
Total net assets - June 30, 2002	\$ 22,113,254

#### YAVAPAI COUNTY COMMUNITY COLLEGE DISTRICT (YAVAPAI COLLEGE) Statement of Cash Flows Year Ended June 30, 2002

CASH FLOWS FROM OPERATING ACTIVITIES:	
	6 700 4E4
Tuition and fees	\$ 5,768,454
Grants and contracts	4,220,205
Bookstore receipts	111,627
Food services receipts	431,637
Dormitory rentals	326,812
Collection of loans to students	46,261
Other receipts	1,370,700
Payments to suppliers and providers of goods and services	(13,513,304)
Payments to employees	(23,217,009)
Loans issued to students	(49,191)
Scholarship payments to students	(1,618,905)
Other payments	(19,025)
Net cash used for operating activities	(26,141,738)
CASH FLOW FROM NONCAPITAL FINANCING ACTIVITIES:	
Payment of bank overdraft	(560,649)
Property taxes	25,075,070
State appropriations	4,895,200
Share of state sales taxes	409,676
Private gifts	31,900
Loans issued to employees	(78,822)
Collection of loans to employees	78,830
Federal direct lending receipts	813,897
Federal direct lending disbursements	(814,320)
Deposits held in custody for others	(42,323)
Net cash provided by noncapital financing activities	29,808,459
CASH FLOW FROM CAPITAL AND RELATED FINANCING ACTIVITIES:	
Capital appropriations	605,900
Proceeds from issuance of capital debt	26,086,643
Proceeds from sales of capital assets	5,771
Principal paid on capital debt	(9,695,687)
Interest paid on capital debt	(1,549,319)
Purchases of capital assets	(3,764,745)
Net cash provided by capital and	(-3,,,,
related financing activities	11,688,563
CASH FLOWS FROM INVESTING ACTIVITIES:	
Interest received on investments	655,771
Net cash provided by investing activities	655,771
Net increase in cash and cash equivalents	16,011,055
Cash and cash equivalents, July 1, 2001	6,687,114
Cash and cash equivalents, June 30, 2002	\$ 22,698,169

#### YAVAPAI COUNTY QOMMUNITY COLLEGE DISTRICT (YAVAPAI COLLEGE) Statement of Cash Flows Year Ended June 30, 2002

Reconciliation of operating income (loss) to net cash provided by (used for) operating activities:	
Operating loss	\$ (27,329,801)
Adjustments to reconcile operating loss to net cash	
used for operating activities:  Depreciation expense	1,499,182
Provision for uncollectible accounts	39,187
Changes in assets and liabilities:	
Increase in:	(4.774)
Government grants and contracts receivable	(1,771)
Other receivables	(58,488)
Prepaid expenses	(10,804)
Student loans receivable	(2,930) 81,324
Accrued payroll and employee benefits	
Compensated absences payable	138,775
Deferred revenues	13,103
Decrease in:	(490,490)
Accounts payable	(16,860)
Other liabilities	(2,165)
Dormitory deposits	(2,100)
Net cash used for operating activities	\$ (26,141,738)

#### **Note 1 - Summary of Significant Accounting Policies**

The accounting policies of the Yavapai County Community College District (The District) conform to generally accepted accounting principles applicable to public institutions engaged only in business-type activities adopted by the Government Accounting Standards Board (GASB). During the year ended June 30, 2002, the District implemented GASB Statement No. 35, which prescribes a new reporting model for public colleges within the reporting guidelines of GASB Statement No. 34, as amended by GASB Statement No. 37. The District also implemented GASB Statement No. 38, which prescribes new and revised note disclosures.

#### A. Reporting Entity

The District is a special-purpose government that is governed by a separately elected governing body. It is legally separate and fiscally independent of other state and local governments. Furthermore, there are no component units combined with the District for financial statement presentation purposes, and it is not included in any other governmental reporting entity.

The financial activities of the Yavapai College Foundation are not included in the District's financial statements. The Foundation is a nonprofit corporation controlled by a separate board of directors. The Foundation's goals are to promote educational programs and District objectives.

#### B. Basis of Presentation and Accounting

The financial statements include a statement of net assets; a statement of revenues, expenses, and changes in net assets; and a statement of cash flows.

A statement of net assets provides information about the assets, liabilities, and net assets of the District at the end of the year. Assets and liabilities are classified as either current or noncurrent. Net assets are classified according to external donor restrictions or availability of assets to satisfy District obligations. Invested in capital assets net of related debt represents the net value of capital assets less the debt incurred to acquire or construct the asset. Nonexpendable restricted net assets are gifts that have been received for endowment purposes, the corpus of which cannot be expended. Expendable restricted net assets represents grants, contracts, gifts,

and other resources that have been externally restricted for specific purposes. Unrestricted net assets include all other net assets, including those that have been designated by management to be used for other than general operating purposes.

A statement of revenues, expenses, and changes in net assets provides information about the District's financial activities during the year. Revenues and expenditures are classified as either operating or nonoperating, and all changes in net assets are reported, including capital contributions and additions to endowments. Generally, revenues generated by the District for instruction and public service are considered to be operating revenues. Other revenues used for instruction and public service, such as property taxes and state appropriations, are not generated from operations and are considered to be non-operating revenues.

A statement of cash flows that provides information about the District's sources and uses of cash and cash equivalents during the year. Increases and decreases in cash and cash equivalents are classified as either operating, noncapital financing, capital financing, or investing.

The financial statements are reported using the economic resources measurement focus and the accrual basis of accounting. Revenues are recorded when earned and expenses are recorded at the time liabilities are incurred, regardless of when the related cash flows take place. Property taxes are recognized in the year in which they are levied. State appropriations are recognized as revenue in the year in which the appropriation is first made available for use. Grants and donations are recognized as revenue as soon as all eligibility requirements imposed by the provider have been met.

When both restricted and unrestricted resources are available for use, it is the District's policy to use restricted resources first, then unrestricted resources as they are needed.

The District follows FASB Statements and Interpretations issued on or before November 30, 1989; Accounting Principles Board Opinions; and Accounting Research Bulletins, unless those pronouncements conflict with GASB pronouncements.

#### C. Cash and Investments

The District's cash and cash equivalents are considered to be cash on hand, demand deposits, cash and investments held by the County Treasurer, investments in the State Treasurer's Local Government Investment Pool, and highly liquid investments. All investments are stated at fair value.

#### D. Capital Assets

Capital assets are reported at actual cost. Donated assets are reported at estimated fair value at the time received.

Capitalization thresholds (the dollar values above which asset acquisitions are added to the capital asset accounts), depreciation methods, and estimated useful lives of capital assets reported in the financial statements are as follows:

	Capitalization	Depreciation	<b>Estimated</b>
	Threshold	<u>Method</u>	<u>Useful Life</u>
Land	\$5,000	none	n/a
Buildings	\$5,000	Straight line	40 years
Other Improvements	\$5,000	Straight line	15 years
Equipment	\$5,000	Straight line	5 years
Library books	\$5,000	Straight line	10 years

#### E. Investment Income

Investment income is composed of interest, dividends, and net changes in the fair value of applicable investments.

#### F. Compensated Absences

Compensated absences consist of vacation leave and a calculated amount of sick leave earned by employees based on services already rendered.

Employees may accumulate up to twice the annual entitlement amount of vacation depending on years of service, but any vacation hours in excess of the maximum amount that are unused at year-end are forfeited. Annual leave balances remaining are paid upon termination. Generally, sick leave benefits provide for ordinary sick pay and are cumulative but do not vest with employees and therefore, are not accrued. However, for employees who have at least 15 years of service with the District and are eligible for retirement under the standards set by the Arizona State Retirement

System, sick leave benefits do vest and they may receive payment for up to 70 days of accumulated sick leave at \$60 a day. Accordingly, these benefits are accrued as a liability in the financial statements.

#### G. Scholarship Allowances

A scholarship allowance is the difference between the stated charge for goods or services provided by the District and the amount that is paid by the student or third parties making payments on behalf of the student. Accordingly, some types of student financial aid such as Pell grants and scholarships awarded by the District are considered to be scholarship allowances. These allowances are netted against tuition and fees, food service sales, and dormitory rental revenues in the statement of revenues, expenses, and changes in net assets.

#### Note 2 – Beginning Balances Restated

As a result of implementing GASB Statement No. 35, the District's aggregate fund balances reported as of June 30, 2001, totaling \$35,133,519, have been restated as beginning net assets of \$19,144,674. The difference is attributed to recording accumulated depreciation on capital assets.

#### Note 3 - Deposits and Investments

Arizona Revised Statutes (A.R.S.) require the District to deposit special tax levies for the District's maintenance or capital outlay with the County Treasurer. The statutes do not require the District to deposit other public monies in its custody with the County Treasurer; however, the District must act as a prudent person dealing with the property of another when making investment decisions about those monies.

**Deposits** - At June 30, 2002, the carrying amount of the District's deposits was \$214,144 and the bank balance was \$1,081,339. Of the bank balance, \$102,889 was covered by federal depository insurance, and \$978,450 was covered by collateral held by the pledging financial institution's trust department in the District's name.

Investments - At June 30, 2002, the District's investments consisted of the following:

	Fair <u>Value</u>
Cash and investments held	\$2,683,482
by the County Treasurer	
Investment in State Treasurer's investment pool	19,373,192
Cash and investments held	
by trustee	411,278
Total	<u>\$22,467,952</u>

The District's investment in the State or County Treasurer's investment pools represents a proportionate interest in those pool's portfolios; however, the District's portion is not identified with specific investments and is not subject to custodial credit risk.

Cash and investments held by trustee are restricted as to usage and held in bond trustee funds. The trustee holds the monies in mutual funds therefore; the District's portion is not identified with specific investments and is not subject to custodial credit risk. The fair value of a participant's position in the mutual funds approximates the value of that participant's shares.

A reconciliation of cash and investments to amounts shown on the Statement of Net Assets follows:

Cash and Investments:		Statement of Net Assets:	
Cash on hand	\$16,073	Cash and cash equivalents	\$2,703,353
Carrying amount of deposits	214,144	Restricted assets:  Cash and cash equivalents	19,583,538
Reported amount of		Cash and investments held by	
investments	22,467,952	trustee	<u>411,278</u>
Total	<u>\$22,698,169</u>	Total	<u>\$22,698,169</u>

#### Note 4 - Receivables

A summary of receivables and the related allowances for uncollectibles follows:

Receivables	Gross Receivable	Allowance for Uncollectibles	Net Receivable
Property tax			
Current	\$947,879	\$(53,727)	\$894,152
Noncurrent	291,996	(7,265)	284,731
Student loans			
Current	54,682	(8,809)	45,873
Noncurrent	413,889	(66,677)	347,212
Other-current	357,397	(91,761)	265,636

**Property Tax Receivable** - The Yavapai County Treasurer is responsible for collecting property taxes for all governmental entities within the County. The County levies the property taxes due the District in August. Two equal installments, payable in October and March, become delinquent after the first business day in November and May. A lien assessed against real and personal property attaches on the first day of January preceding the assessment and levy. Delinquent taxes are subject to a penalty of 16% per annum.

#### Note 5 - Capital Assets

Capital asset activity for the year ended June 30, 2002, was as follows:

	Balance			Balance
	July 1, 2001 as restated	Increases	Decreases	June 30, 2002
Capital assets not being	as restated	moreases	Deoreaded	04110 00, 2002
depreciated:				
Land	\$1,113,328			\$1,113,328
Construction in progress	, , ,			
(estimated cost to complete				
\$2,871,156)	919,554	\$1,301,241	\$919,554	<u>1,301,241</u>
Total capital assets not being				
depreciated	2,032,882	<u>1,301,241</u>	<u>919,554</u>	<u>2,414,569</u>
Capital assets being depreciated:	*****			
Buildings	31,076,271	2,601,305	46,720	33,630,856
Improvements other than buildings	3,449,471	89,942		3,539,413
Equipment	4,623,042	526,126	318,577	4,830,591
Library books	<u>2,178,210</u>	<u> 135,997</u>	<u>54,359</u>	<u>2,259,848</u>
Total capital assets being				
depreciated	<u>41,326,994</u>	<u>3,353,370</u>	<u>419,656</u>	<u>44,260,708</u>
Less accumulated depreciation for:				
Buildings	8,753,830	790,655	6,000	9,538,485
Improvements other than buildings	2,094,382	212,665		2,307,047
Equipment	3,540,054	395,868	313,181	3,622,741
Library books	<u>1,600,579</u>	<u>99,994</u>	<u>54,359</u>	<u>1,646,214</u>
Total accumulated				
depreciation	<u>15,988,845</u>	<u>1,499,182</u>	<u>373,540</u>	<u>17,114,487</u>
Total capital assets being				
depreciated, net	<u>25,338,149</u>	<u>1,854,188</u>	<u>46,116</u>	<u>27,146,221</u>
Capital assets, net	<u>\$27,371,031</u>	<u>\$3,155,429</u>	\$965,670	\$29,560,790

The District has active construction projects as of June 30, 2002. The projects relate to the District-wide master plan, including the Prescott and Verde Campuses design work, and the design and construction at the Chino Valley campus. At year end, the District's commitments with contractors are as follows:

Project	Spent-to-date	Remaining <u>Commitment</u>
Prescott campus	\$616,803	\$2,329,442
Verde Valley campus	212,986	532,450
Chino Valley campus	<u>471,452</u>	<u>9,264</u>
Total	<u>\$1,301,241</u>	<u>\$2,871,156</u>

#### Note 6 - Long-Term Liabilities

Long-term liability activity for the year ended June 30, 2002 was as follows:

	Balance July 1, 2001	Additions	Reductions	Balance <u>June 30, 2002</u>	Due within one year
Compensated absences					
payable	<u>\$766,373</u>	<u>\$138,775</u>	<u>-0-</u>	<u>\$905,148</u>	<u>\$86,910</u>
Bonds payable:					
General obligation bonds	\$7,363,705	\$25,955,000	\$5,157,480	\$28,161,225	\$641,225
Revenue bonds	<u>1,930,000</u>		<u> 115,000</u>	<u> 1,815,000</u>	<u>125,000</u>
Total bonds payable	9,293,705	25,955,000	5,272,480	29,976,225	766,225
Pledged revenue obligations	4,110,000		4,110,000		
Capital leases payable	<u>443,671</u>	<u>131,646</u>	<u>260,686</u>	<u>314,631</u>	<u>161,286</u>
Total long-term debt	<u>\$13,847,376</u>	<u>\$26,086,646</u>	<u>\$9,643,166</u>	\$30,290,856	<u>\$927,511</u>

Bonds – The District's bonded debt consists of various issues of general obligation and revenue bonds that are generally callable with interest payable semiannually. Bond proceeds primarily pay for acquiring or constructing capital facilities. Bonds have also been issued to advance-refund previously issued bonds. The District repays general obligation bonds from voter-approved property taxes. Revenue bonds are repaid from tuition, fees, rentals and other charges to students, faculty, and others. The original amounts of general obligation and revenue bonds issued in prior years were \$8,050,000 and \$2,500,000, respectively. During the year, The District issued general obligation bonds totaling \$25,955,000 to be expended for new construction and remodeling of existing facilities, furnishing buildings and facilities, purchasing land adjacent to existing campuses, paying all cost in connection with the foregoing, and paying obligations already incurred for any of the above purposes.

The \$25,955,000 general obligation bond issue is subject to the federal tax code arbitrage requirements. Excess earnings resulting from arbitrage will be rebated to the federal government. The District's general obligation bond legal debt limit is 15% of the secondary assessed value of real and personal property within Yavapai County. The District's total general obligation bond debt capacity was \$201,692,523 as of June 30, 2002. Of this amount, the District's has \$28,161,225 in general obligation bond debt applicable to the debt limit, leaving a legal debt margin of \$173,531,298.

### YAVAPAI COUNTY COMMUNITY COLLEGE DISTRICT (YAVAPAI COLLEGE)

### Notes to Financial Statements June 30, 2002

A sinking fund of \$231,900 as required by the revenue bond resolution, is reported in the noncurrent liabilities section of the Statement of Net Assets.

Of the total amount originally authorized, \$44,500,000 remains unissued. Bonds outstanding at June 30, 2002, were as follows:

Description	Original Amount	Maturity Ranges	Interest Rates	Outstanding Principal
General obligation				
bonds				
Project of 2001-Series A	\$25,955,000	7/1/03-2022	3.75 <b>– 4</b> .75%	\$22,345,000
Series 1993				
Capital Appreciation				
(face value of \$675,000				
less unamortized	1.045.000	7/4/00	5.00/	244.005
discount of \$33,775)	1,915,000	7/1/03	5.2%	641,225
Current Interest	6,135,000	7/1/04-2010	5.05 - 5.4%	5,175,000
Revenue bonds				
Series 1993	2,500,000	7/1/03-2012	5.55 - 6.0%	1,815,000

The following schedule details debt service requirements to maturity for the District's bonds payable at June 30, 2002.

General					
	<b>Obligation</b>	<b>Bonds</b>	Revenue	e Bonds	
	Principal	Interest	Principal	Interest	
Year Ending June 30,	-		-		
2003	\$ 641,225	\$ 752,366	\$ 125,000	\$102,805	
2004	4,440,000	1,155,933	130,000	95,822	
2005	2,145,000	1,020,260	135,000	88,401	
2006	2,240,000	929,435	145,000	80,418	
2007	1,690,000	844,563	155,000	71,755	
2008 – 12	7,365,000	3,011,881	910,000	207,780	
2013 – 17	5,390,000	1,616,990	215,000	6,450	
2018 – 22	<u>4,250,000</u>	<u>461,937</u>	0-		
Total	<u>\$28,161,225</u>	\$9,793,365	\$1,815,000	\$653,431	

During the year ended June 30, 2002, the District issued \$25,955,000 of general obligation bonds. The District received net proceeds of \$26,000,800 after payment of \$157,547 in underwriting fees, insurance, and other issuance costs. The District used \$3,971,000 of these proceeds, plus a District contribution of \$714,000, to advance-refund a total of \$4,685,000 older, higher rate general obligation bonds and pledged revenue obligations, with an average interest rate of 6.2 percent. The proceeds were used to purchase securities that were placed in an irrevocable trust to provide resources for all future debt service payments on the refunded debt. However, during the fiscal year, these trust account assets were used to call and redeem in full the refunded debt. The advance-refunding was undertaken to reduce debt service payments over 9 years by \$131,583 and resulted in an economic gain of \$110,045.

The District also defeased certain general obligation bonds in prior years by placing the proceeds of new bonds in an irrevocable trust to provide for all future debt service payments on the old bonds. Accordingly, the trust account assets and the liability for these defeased bonds are not included in the District's financial statements. The following schedule details all general obligation and revenue bonds considered defeased at June 30, 2002:

<u>Description</u>	<u>Amount</u>
· B ·	

General Obligation Bonds Project of 1988-Series B

\$3,025,000

Capital Leases - The District has acquired various machinery and equipment under the provisions of long-term lease agreements classified as capital leases for accounting purposes because they provide for a bargain purchase option or a transfer of ownership by the end of the lease term. Accordingly, such assets, totaling \$583,553, at June 30, 2002, are capitalized.

Equipment	\$583,553
Less: accumulated	
depreciation	<u>223,136</u>
Carrying value	\$360,417

The following schedule details debt service requirements to maturity for the District's capital leases payable at June 30, 2002.

Year ending June 30,	
2003	\$178,579
2004	107,760
2005	46,738
2006	5,472
2007	<u>1,815</u>
Net minimum lease payments	340,364
Less amount representing interest	<u>25,733</u>
Present value of net minimum lease payments	\$314,631

#### Note 7 - Risk Management

The District is exposed to various risks of loss related to torts; theft of, damage to, and destruction of assets; errors and omissions; injuries to employees; and natural disasters. The District carries commercial insurance for all such risks of loss, including workers' compensation and accident insurance. Settled claims resulting from these risks have not exceeded commercial insurance coverage in any of the past three fiscal years.

In addition, the District purchases health care insurance from the Yavapai Combined Trust, a public entity risk pool formed to provide health care benefits to employees of participating governmental units. The Trust is funded by irrevocable contributions from the District for employee coverage and from employees for dependent coverage. The District's contributions are reported as expenditures in the financial statements. The Trust provides coverage for claims up to \$100,000 for each insured's health claims, not to exceed a maximum aggregate attachment point of \$7,269,314. The Trust purchases commercial insurance coverage for claims in excess of these limits. Settled claims did not exceed the aggregate attachment point for fiscal year ended June 30, 2002. The District is not liable for claims in excess of coverage limits and cannot be assessed supplemental premiums. The Trust's assets are managed by a separate board of directors.

#### Note 8 - Retirement Plan

#### **Defined Benefit Plan**

**Plan Description -** The District contributes to a cost-sharing multiple-employer defined benefit pension plan administered by the Arizona State Retirement System. Benefits are established by state statute and generally provide retirement, death, long-term disability, survivor, and health insurance premium benefits. The System is governed by the Arizona State Retirement System Board according to the provisions of A.R.S. Title 38, Chapter 5, Article 2.

The System issues a comprehensive annual financial report that includes financial statements and required supplementary information. The most recent report may be obtained by writing the System, 3300 North Central Avenue, PO Box 33910, Phoenix, AZ 85067-3910 or by calling (602) 240-2000 or (800) 621-3778.

**Funding Policy** - The Arizona State Legislature establishes and may amend active plan members' and the District's contribution rates. For the year ended June 30, 2002, active plan members and the District were each required by statute to contribute at the actuarially determined rate of 2.49 percent (2.00 percent retirement and 0.49 percent long-term disability) of the members' annual covered payroll. The District's contributions to the System for the years ended June 30, 2002, 2001, and 2000 were \$285,169, \$286,664, and \$289,972, respectively, which were equal to the required contributions for the year.

#### **Defined Contribution Plans**

Plan Description - In accordance with A.R.S. 15-1451, District faculty, service professionals, and administrative staff have the option to participate in defined contribution pension plans. These plans are administered by independent insurance and annuity companies and are approved by the State Board of Directors for Community Colleges of Arizona. Beginning in fiscal year 1998-99, the District offered defined contribution plans by Teachers Insurance Annuity Association/College Retirement Equities Fund (TIAA/CREF), Variable Annuity Life Insurance Company (VALIC), and Aetna Life Insurance and Annuity Company (Aetna). Benefits under these plans depend solely on the contributed amounts and the returns earned on the investment of those contributions. Contributions made by employees vest immediately and District contributions vest after three years of full-time employment. Employee and District contributions and associated returns earned on investments may be withdrawn starting upon termination of employment, death, or retirement. The

distribution of employee and District contributions and associated investment earnings are made in accordance with the employee's contract with the applicable insurance and annuity company.

**Funding Policy** - The Arizona State Legislature allows the District to establish contribution rates each year, not to exceed seven percent of the member's covered payroll. For the year ended June 30, 2002, the District contributed at the rate of 4.5 percent of the members' annual covered payroll. Employees contributed 2 percent of covered payroll. Contributions to these plans for the year ended June 30, 2002, were as follows:

<u>Plan</u>	District Contributions <u>Rate</u>	District Contributions	Employee Contributions	Total <u>Contributions</u>
TIAA/CREF	4.50%	\$128,098	\$56,933	\$185,031
VALIC	4.50%	31,391	13,952	45,343
Aetna	4.50%	39,045	17,353	56,398

#### Note 9 – Operating Expenses

The District's operating expenses are presented by functional classification in the Statement of Revenues, Expenses, and Changes in Net assets. The operating expenses can also be classified into the following:

Personal services	\$23,437,107
Contract services	3,411,341
Supplies and other services	6,694,369
Communications and utilities	1,536,962
Scholarships	1,618,905
Depreciation	1,499,182
Other	<u>1,408,322</u>
Total	<u>\$39,606,188</u>

#### Note 10 - Subsequent Event

In June of 2003, the District plans to issue \$25,000,000 in General Obligation Bonds to meet the education service needs of the District. This issue will represent the second of a series of bonds to fulfill the Master Plan of \$69.5 million, approved by the voters in November, 2000. Projects include new construction and remodeling of existing facilities and the ability to acquire new buildings; improving security at each campus and educational center; furnishing buildings and facilities; installing new and upgrading existing utilities; making on-site and off-site improvements; constructing additional parking; removing obsolete buildings; purchasing land adjacent to existing campuses; paying all legal, financial and other costs in connection with the foregoing; and paying obligations already incurred for any of the above purposes.

**STATISTICAL** 

[SECTION]



#### YAVAPAI COUNTY COMMUNITY COLLEGE DISTRICT REVENUES by SOURCE Year Ended June 30, 2002

Source of Revenue		2001/02
Property taxes	\$	25,163,069
State appropriations		5,910,776
Governmental grants and contracts		4,262,416
Tuition and fees		5,743,255
Investment income		682,068
Bookstore sales		111,627
Food services sales		431,637
Dormitory rentals		326,812
Other	_	1,444,178
Total Revenues	\$	44,075,838

Source: Annual report on audited financial statements for the year ended June 30, 2002.

Note: Beginning in fiscal year 2001/02, the District implemented the reporting requirements of GASB statement No. 35. Since the prior year financial information has not been restated, only fiscal year 2001/02 revenues are presented above.

#### YAVAPAI COUNTY COMMUNITY COLLEGE DISTRICT EXPENSES by FUNCTION Year Ended June 30, 2002

Function	2001/02
Instruction	\$ 11,601,616
Public service	536,281
Academic support	3,108,890
Student services	3,336,776
Institutional support	7,470,555
Operation & maintenance of plant	4,180,510
Scholarships	1,618,905
Depreciation	1,499,182
Interest on debt	1,501,070
Auxiliary enterprises	6,253,473
Total Expenditures	\$41,107,258

Source: Annual report on audited financial statements for the year ended June 30, 2002.

Note: Beginning in fiscal year 2001/02, the District implemented the reporting requirements of GASB statement No. 35. Since the prior year financial information has not been restated, only fiscal year 2001/02 expenses are presented above.

#### YAVAPAI COUNTY COMMUNITY COLLEGE DISTRICT EXPENDITURE LIMITATION STATUTORY LIMIT TO BUDGETED EXPENDITURES Last Ten Fiscal Years

FISCAL YEAR	STATUTORY EXPENDITURE LIMITATION(1)		EX	BUDGETED PENDITURES BUBJECT TO MITATION(2)	UNUSED LEGAL LIMIT(3)	
1992/93	\$	17,817,884	\$	17,817,883	\$ 1	
1993/94		18,964,154		18,964,153	1	
1994/95		20,238,360		19,607,472	630,888	
1995/96		20,740,002		20,740,001	1	
1996/97		20,388,649		20,211,192	177,457	
1997/98		22,144,594		21,869,276	275,318	
1998/99		23,499,973		23,305,953	194,020	
1999/00		24,703,216		24,703,215	1	
2000/01		24,653,913		26,257,047	(1,603,134)	
2001/02		26,177,568		27,410,674	(1,233,106)	

Source: Audited Reports on Audit of Annual Budgeted Expenditure Limitation.

Note 1: The Statutory Expenditure Limitation is calculated by the Arizona Department of Revenue Economic Estimates Commission and applies to Current (General, Auxiliary Enterprises, and Restricted) and Plant Funds (Unexpended and Retirement of Indebtedness).

Note 2: Budgeted expenditures are net of allowable exclusions.

Note 3: The penalty for exceeding the expenditure limitation for fiscal years 2000-01 and 2001-02 was reduced to a maximum of a \$100 reduction in state aid by House Bill 2563, Laws 2000, Chapter 351.

### YAVAPAI COUNTY COMMUNITY COLLEGE DISTRICT PROPERTY TAX LEVIES and COLLECTIONS Last Ten Fiscal Years

Fiscal Year	(1) Total Tax Levy	(2) Current Tax Collection	Percent of Current Tax Collections to Total Tax Levy	(2) Delinquent Tax Collections	(2) Total Tax Collections	Percent of Total Tax Collections to Total Tax Levy
1992/93	\$ 9,816,809	\$ 8,992,438	91.60%	\$ 1,125,006	\$ 10,117,444	103.06%
1993/94	10,326,317	9,770,736	94.62%	736,924	10,507,660	101.76%
1994/95	9,565,672	9,050,532	94.61%	677,551	9,728,083	101.70%
1995/96	12,881,929	11,493,033	89.22%	1,201,926	12,694,959	98.55%
1996/97	12,014,785	11,740,957	97.72%	709,122	12,450,079	103.62%
1997/98	13,8 <b>44,4</b> 71	12,986,420	93.80%	795,379	13,781,799	99.55%
1998/99	14,637,304	13,811,366	94.36%	723,762	14,535,128	99.30%
1999/00	15,983,219	15,185,729	95.01%	766,258	15,951,987	99.80%
2000/01	16,596,181	15,792,827	95.16%	690,636	16,483,463	99.32%
2001/02	24,995,985	23,985,546	95.96%	895,273	24,880,819	99.54%

Source: Yavapai County Treasurer's Office and District records.

Note 1: All amounts shown are for the General Fund only through fiscal year 2000-01. Thereafter, amounts are presented district-wide, in accordance with GASB Statement Number 35.

Note 2: Amounts collected are recorded on a cash basis.

### YAVAPAI COUNTY COMMUNITY COLLEGE DISTRICT ASSESSED VALUE and CURRENT MARKET VALUE of ALL TAXABLE PROPERTY Last Ten Fiscal Years

Fiscal Year/ Levy Type	Net Assessed Value	Full Cash Value (1)	Percentage of Net Assessed to Full Cash Value
1992/93 primary	\$ 681,677,858	\$ 4,814,295,153	14.16%
1992/93 secondary	712,002,374	5,028,126,635	14.16%
1993/94 primary	719,941,799	5,166,385,978	13.94%
1993/94 secondary	743,355,645	5,332,284,928	13.94%
1994/95 primary	776,405,938	5,608,923,108	13.84%
1994/95 secondary	801,661,812	5,781,281,068	13.87%
1995/96 primary	829,329,208	6,212,217,161	13.35%
1995/96 secondary	876,036,688	6,547,667,732	13.38%
1996/97 primary	877,928,847	6,605,864,372	13.29%
1996/97 secondary	900,810,192	6,672,091,944	13.50%
1997/98 primary	961,650,156	7,378,952,854	13.03%
1997/98 secondary	1,006,364,142	7,706,940,981	13.06%
1998/99 primary	1,023,772,206	7,855,389,589	13.03%
1998/99 secondary	1,048,350,566	8,028,603,293	13.06%
1999/00 primary	1,097,131,069		12.88%
1999/00 secondary	1,186,775,025		12.84%
2000/01 primary 2000/01 secondary	1,181,301,079 1,247,635,912		
2001/02 primary	1,280,950,405		12.65%
2001/02 secondary	1,344,616,822		12.65%

Source: Yavapai County Assessor's Office.

#### YAVAPAI COUNTY COMMUNITY COLLEGE DISTRICT PROPERTY TAX RATES, DIRECT and OVERLAPPING GOVERNMENTS Last Ten Fiscal Years (Per \$100 of Assessed Value)

Fiscal Year	Yavapai College	(1) State of Arizona	Yavapai County	Cities/To Special I From		School D From	istricts To
1992/93	1.4723(p) .1526(s)	.4700(p) -	2.5720(p) .3424(s)	.5546(p) .1532(s)	1.9972(p) 6.4812(s)	2.3149(p) .2365(s)	7.4834(p) 3.2668(s)
1993/94	1.4986(p) .1459(s)	.4700(p) -	2.5720(p) .4607(s)	.5504(p) .1494(s)	2.0318(p) 6.1847(s)	2.3361(p) .2324(s)	7.6900(p) 3.4430(s)
1994/95	1.4730(p) .1347(s)	.4700(p) -	2.4813(p) .3992(s)	.5386(p) .1417(s)	1.9406(p) 6.4425(s)	1.8379(p) .2128(s)	7.6483(p) 2.8403(s)
1995/96	1.5448(p) .1223(s)	.4700(p) -	2.4713(p) .4784(s)	.5107(p) .1648(s)	1.7683(p) 7.9919(s)	2.5252(p) .2244(s)	7.7420(p) 2.5378(s)
1996/97	1.5237(p) .1223(s)	-	2.5108(p) .4278(s)	.4614(p) .1666(s)	1.7382(p) 7.5351(s)	2.2973(p) .2114(s)	6.8876(p) 2.4839(s)
1997/98	1.4589(p) .1055(s)		2.3363(p) .4097(s)		1.5951(p) 9.5182(p)	2.1269(p) .1857(s)	8.7736(p) 2.1236(s)
1998/99	1.4631(p) .1058(s)		2.2768(p) .4354(s)		1.4973(p) 8.4556(s)	2.1831(p) .2062(s)	8.2203(p) 2.1147(s)
1999/00	1.5294(p) .0956(s)		2.2374(p) .4452(s)		1.5382(p) 5.0680(s)		7.3800(p) 2.1583(s)
2000/01	1.5330(p) .0875(s)		2.1283(p) .4354(s)	** :	1.6280(p) 4.0624(s)	** *	7.0338(p) 2.1201(s)
2001/02	1.5325(p) .4163(s)		2.1040(p) .4286(s)		1.5235(p) 3.8269(s)		7.8089(p) 2.2354(s)

(p) - primary tax levy

(s) - secondary tax levy

Source: Yavapai County Board of Supervisors.

Note 1: State property tax eliminated in 1996.

#### YAVAPAI COUNTY COMMUNITY COLLEGE DISTRICT PRINCIPAL TAXPAYERS June 30, 2002

Taxpayer		2002 Primary Assessed Valuation	Percent of Yavapai County's 2001/02 Assessed Valuation
Arizona Public Service	\$	56,333,768	4.40%
Phelps Dodge Bagdad Copper Company	•	26,990,227	2.11%
Qwest		17,095,639	1.33%
Citizens Utility Company		12,614,932	0.98%
Burlington Northern Santa Fe Railroad		9,448,079	0.74%
El Paso Natural Gas Company		7,580,251	0.59%
Transwestern Pipeline Company		7,049,633	0.55%
New Enchantment LP		4,146,066	0.32%
Massachusetts Mutual Life Insurance Company		3,214,818	0.25%
ACE Hardware		3,209,200	0.25%

Source: Yavapai County Assessor.

#### YAVAPAI COUNTY COMMUNITY COLLEGE DISTRICT COMPUTATION of LEGAL DEBT MARGIN June 30, 2002

Secondary assessed value of real and personal property (1)	\$	1,344,616,822
Debt limit = 15% of secondary assessed value		201,692,523
Amount of debt applicable to debt limit:		
General obligation bonded debt		(28,161,225)
Legal debt margin, June 30, 2002	<u>\$</u>	173,531,298

Source: Yavapai County Assessor's Office and District records.

Note 1: Tax year 2002.

#### YAVAPAI COUNTY COMMUNITY COLLEGE DISTRICT ASSESSED VALUATION, TAX RATE and LEVY HISTORY Last Ten Fiscal Years

Fiscal Year	Primary Assessed Valuation	Tax Rate	(1) Tax Levy	Secondary Assessed Valuation	Tax Rate	(2) Tax Levy
1992/93	\$ 681,677,858	1.4723	\$ 10,036,450	\$ 712,002,374	0.1526	\$ 1,086,858
1993/94	719,941,799	1.4986	10,789,367	743,355,645	0.1459	1,084,665
1994/95	776,405,938	1.4730	11,436,500	801,661,812	0.1347	1,079,575
1995/96	829,329,208	1.5448	12,811,554	876,036,688	0.1222	1,071,288
1996/97	877,928,847	1.5237	13,376,674	900,810,192	0.1223	1,101,639
1997/98	961,650,156	1.4589	14,029,805	1,006,364,142	0.1055	1,061,930
1998/99	1,023,772,206	1.4631	14,978,983	1,048,350,566	0.1058	1,109,134
1999/00	1,097,131,069	1.5294	16,779,826	1,186,775,025	0.0956	1,135,081
2000/01	1,181,301,079	1.5330	18,109,635	1,247,635,912	0.0875	1,091,840
2001/02	1,280,950,405	1.5325	19,590,161	1,344,616,822	0.4163	5,405,824

Source: Yavapai County Assessor's Office and District records.

Note 1: Tax levy for primary property tax, net of adjustments to current or prior years' levy.

Note 2: Tax levy for secondary property tax, net of adjustments to current or prior years' levy.

#### YAVAPAI COUNTY COMMUNITY COLLEGE DISTRICT RATIO of NET GENERAL OBLIGATION BONDED DEBT to ASSESSED VALUE and NET GENERAL BONDED DEBT PER CAPITA Last Ten Fiscal Years

Fiscal Year	Estimated Population	Secondary Assessed Value of Real Estate	Bonds Payable	Amount Available For Retirement of General Obligation Bond Debt	Net Bonded Debt	Percentage of Net Bonded Debt to Assessed Value	Net Bonded Debt Per Capita
			<b>A</b> 40 545 000	A7.690	£40 £27 211	1. <b>48</b> %	\$ 88.91
1992/93	118,400	\$ 712,002,374	\$10,545,000		\$10,527,311		
1993/94	123,500	743,355,645	11,562,482	82,586	11,479,896	1.54%	92.95
1994/95	129,500	801,661,812	10,793,762	91,293	10,702,469	1.34%	82.64
1995/96	134,600	876,036,688	10,188,407	123,260	10,065,147	1.15%	74.78
1996/97	142,075	900,810,192	9,696,595	288,319	9,408,276	1.04%	66.22
1997/98	148,500	1,006,364,142	9,178,478	173,710	9,004,768	0.89%	60.64
1998/99	155,900	1,048,350,566	8,624,272	237,515	8,386,757	0.80%	53.80
1999/00	167,517	1,186,775,025	8,009,171	320,344	7,688,827	0.65%	45.90
2000/01	175,608	1,247,635,912	7,363,705	451,270	6,912,435	0.55%	39.36
2001/02	185,034	1,344,616,822	28,161,225	454,103	27,707,122	2.06%	149.74

Source: Northern Arizona Council of Governments and District records.

Note: Population figures are estimates as of July 1 of each fiscal year except for FY 1999-00 which reflects

the actual population determined from the 2000 census.

## YAVAPAI COUNTY COMMUNITY COLLEGE DISTRICT RATIO of ANNUAL DEBT SERVICE EXPENDITURES for GENERAL BONDED DEBT to OPERATING EXPENSES/EXPENDITURES Last Ten Fiscal Years

Fiscal Year	Principal	Interest	Total Debt Service	Total Operating Expenses/ Expenditures (1)	Percentage of Debt Service to Operating Expenses/ Expenditures
					F 400/
1992/93	\$ 290,000	\$ 796,533	\$ 1,086,533	\$ 19,791,437	5.49%
1993/94	490,000	594,664	1,084,664	22,148,931	4.90%
1994/95	495,000	584,575	1,079,575	24,467,175	4.41%
1995/96	525,000	546,288	1,071,288	25,232,290	4.25%
1996/97	565,000	505,363	1,070,363	27,021,270	3.96%
1997/98	595,000	466,930	1,061,930	28,895,259	3.68%
1998/99	635,000	429,605	1,064,605	30,743,524	3.46%
1999/00	700,000	390,130	1,090,130	32,407,067	3.36%
2000/01	715,000	370,680	1,085,680	34,937,931	3.11%
2001/02	4,255,000	1,373,823	5,628,823	39,606,188	14.21%

Source: District records.

Note 1: Amounts shown for operating expenditures represent current funds operating expenditures prior to fiscal year 2001-02. Beginning with fiscal year 2001-02, operating expenses are presented using GASB Statement Number 35.

#### YAVAPAI COUNTY COMMUNITY COLLEGE DISTRICT COMPUTATION OF DIRECT and OVERLAPPING DEBT GENERAL OBLIGATION BONDS June 30, 2002

Jurisdiction		
Direct: Yavapai County Community College District	\$	28,161,225
Overlapping (1): School Districts Fire Districts Water Districts	\$	73,005,000 26,000 387,000
Total	<u>\$</u>	101,579,225

Source: Yavapai County Treasurer's Office.

Note 1: Excludes improvements districts.

#### YAVAPAI COUNTY COMMUNITY COLLEGE DISTRICT REVENUE BOND COVERAGE Last Nine Fiscal Years

Fiscal Year	Pledged Revenues (1)	Req	Debt Service Requirements (2) Principal Interest		Total	Percentage of Debt Service Requirements To Pledged Revenues
1993/94	\$ 6,123,719		\$	202,785	\$ 202,785	3.31%
1994/95	6,894,346	\$ 80,0	00	152,089	232,089	3.37%
1995/96	7,427,905	85,0	00	145,589	230,589	3.10%
1996/97	8,489,989	90,0	00	138,683	228,683	2.69%
1997/98	8,438,057	100,0	00	131,370	231,370	2.74%
1998/99	8,967,443	105,0	00	123,245	228,245	2.55%
1999/00	9,340,604	110,0	00	117,995	227,995	2.44%
2000/01	9,418,594	115,0	00	112,275	227,275	2.41%
2001/02	8,686,966	125,0	00	106,180	231,180	2.66%

Source: District records.

Note 1: Pledged revenues include tuition and fees, bookstore revenues, food service sales, dormitory rentals, investment and other income. Beginning in fiscal year 2001-02, tuition and fees, food service sales, and domitory rentals are reported net of scholarships and allowances per GASB Statement Number 35.

Note 2: Revenue bonds issued March 1, 1993, with the first interest payment due on January 1, 1994.

### YAVAPAI COUNTY COMMUNITY COLLEGE DISTRICT HISTORIC ENROLLMENT Last Ten Fiscal Years

Fiscal Year	Historic Headcount	Historic FTSE (1)	Annual Tuition Rates (2)	
1992/93	8,211	2,364	\$666	
1993/94	9,128	2,501	666	
1994/95	9,192	2,490	666	
1995/96	9,768	2,718	666	
1996/97	9,719	2,608	846	
1997/98	10,280	2,763	936	
1998/99	10,073	2,800	930	
1999/00	11,645	2,885	930	
2000/01	13,838	2,936	930	
2001/02	14,426	3,110	930	

Source: State Board of Directors for Community Colleges of Arizona and District records.

Note 1: Full Time Student Equivalent (30 Credit Hours).

Note 2: Tuition based on one year of full-time equivalent credit.

#### YAVAPAI COUNTY COMMUNITY COLLEGE DISTRICT STUDENT ENROLLMENT/DEMOGRAPHIC STATISTICS Last Ten Fiscal Years

	Atten	Attendance		Gender		Residency			
Fiscal Year	Full-Time	Part-Time	Male	Female	Resident	Out of County	Out of State	Foreign	
		77.004	00.00/	00.00/	OF E0/	8.3%	5.2%	1.0%	
1992/93	22.7%	77.3%	38.0%	62.0%					
1993/94	21.7%	78.3%	36.6%	63.4%		9.1%	5.0%	0.9%	
1994/95	21.2%	78.8%	36.4%	63.6%	85.4%	9.0%	4.9%	0.6%	
1995/96	20.1%	79.9%	36.3%	63.7%	85.9%	8.6%	5.1%	0.5%	
1996/97	19.1%	1	36.4%	63.6%	87.2%	7.7%	4.3%	0.7%	
1997/98	20.0%	1	37.2%	62.8%	87.1%	7.4%	4.7%	0.8%	
1998/99	18.2%		37.0%	63.0%		7.0%	4.8%	0.6%	
	16.8%		37.9%	62.1%		6.5%	5.0%	0.5%	
1999/00	1					5.8%	4.2%		
2000/01	16.6%	i	36.8%	63.2%					
2001/02	17.3%	82.7%	36.6%	63.4%	88.8%	5.5%	5.0%	0.7%	

	Aç	je	Ethnic Background					
Fiscal Year	Median	Mean	American Indian	Asian American	Hispanic	African American	White	Other/ Unknown
		67	2.00/	0.00/	4.5%	0.5%	89.6%	1.5%
1992/93	34	37	3.0%	0.9%				
1993/94	35	38	3.5%	0.9%	4.9%	0.6%	84.7%	
1994/95	35	38	2.8%	0.9%	4.6%	0.6%	84.2%	
1995/96	35	38	2.6%	1.2%	4.5%	0.6%	84.9%	6.2%
1996/97	36	38	2.4%	1.3%	4.8%	0.6%	84.4%	
1997/98	36	39	2.4%	1.0%	4.2%	0.7%	83.8%	7.9%
1998/99	37	39	2.8%	0.8%	4.2%	0.7%	83.3%	8.2%
1999/00	38	40	2.4%	0.9%	4.3%	0.5%	82.7%	9.2%
2000/01	40	38	2.1%	1.0%	5.0%	0.6%	80.7%	10.6%
2001/02	38	40	1.9%			0.5%	81.0%	10.4%

Source: District records.

#### YAVAPAI COUNTY COMMUNITY COLLEGE DISTRICT ECONOMIC INDICATORS for YAVAPAI COUNTY June 30, 2002

Major Employers	Type of Business	Employees
		<u> </u>
Yavapai County	Government	1,213
Sturm Ruger & Company	Manufacturing	1,176
Yavapai Regional Medical Center	Healthcare	730
Yavapai College	Higher Education	638
Prescott Unitified School District	Education	573
Veterans Medical Center	Healthcare	550
Cyprus Bagdad Copper Mine	Mining	535
City of Prescott	Government	385
Verde Valley Medical Center	Healthcare	351
State of Arizona	Government	330
Wal-Mart Store	Retail store	300
Embry-Riddle University	Higher Education	300
Yavapai Gaming Agency	Government	284
Caradon Better Bilt	Manufacturing	275
E Lawrent has Souton		Employees
Employment by Sector		
Manufacturing		3,225
Minning and Quarrying		775
Construction		4,800
Public Utilities		1,350
Trade		14,275
Finance, Insurance, and Real Estate		1,550
Services and Miscellaneous		15,700
Government		10,375
Government		·
Employment by Occupation		Percent of
		Total
		24.8%
Office & Administrative		24.8% 24.0%
Food Preparation & Serving Related		24.0% 13.4%
Sales & Related Occupations		9.1%
Construction & Extraction		9.1% 8.2%
Management		7.4%
Production	•	7.4% 6.9%
Healthcare Practitioners & Technical		6.9% 6.2%
Transportation & Materials Moving		0.2%
Unemployment Rate		2.9%
Unemployment Nate		.270,70
Labor Force		70,821
Parci I Aida		

Source: Arizona Department of Commerce and Arizona Department of Economic Security.

#### YAVAPAI COUNTY COMMUNITY COLLEGE DISTRICT MISCELLANEOUS STATISTICS June 30, 2002

Established			July 1, 1966	
Geographical Location		t	West Central portion of Arizona	
County Seat			Prescott	
Personnel Statistics			Number	
Faculty	Regular faculty Adjunct faculty		93 572	
Staff	Regular staff Temporary staff (	Regular staff Temporary staff (1)		
Population	1980	1990	2000	
Yavapai County State of Arizona	68,145 2,716,546	107,714 3,665,228		
Age Distribution*			% of Total	
0-14 15-24 25-44 45-64 65+			17.2% 11.0% 22.4% 27.4% 22.0%	
Population Composition *			% of Total	
RACE White Hispanic African American Native American Asian or Pacific Islander Other TOTAL			86.6% 9.8% 0.4% 1.4% 0.6% 1.2% 100.0%	

<sup>\*</sup> Population composition is based on 2000 census.

Source: Arizona Department of Economic Security.

Note 1: Total represents full time equivalent (FTE) for category.