
FISCAL YEAR 2021

### Arizona State Treasurer KIMBERLY YEE







f @AZTreasury 💟 @AZTreasury



# STATE OF ARIZONA OFFICE OF THE TREASURER ANNUAL FINANCIAL REPORT JUNE 30, 2021

#### **TABLE OF CONTENTS**

LETTER FROM THE STATE TREASURER	1
FINANCIAL STATEMENTS	
Independent Auditors' Report	3
Statement of Net Position – Investment Pools and Individual Investment Account	6
Combining Statement of Net Position - External Investment Pools and Individual Investment Accour	nt . 7
Combining Statement of Changes in Net Position - External Investment Pools	
and Individual Investment Account	8
Notes to Financial Statements	9
SUPPLEMENTAL INFORMATION	
Composition of Investment Pools and the Individual Investment Account	26
Summary of Cash on Deposit with Treasurer	36
Note to Summary of Cash on Deposit with Treasurer	51

### KIMBERLY YEE

State Treasurer

#### **MANAGEMENT STAFF**

Jackie Harding Deputy Treasurer Operations

Tim White Director of Endowments

Michael Leslein
Investment Accounting Manager

Fareed Bailey
Director of
Legislative Affairs

Dennis Stevenson
Chief Investment Officer

Deborah Gomez
Executive Consultant

Mark Swenson Deputy Treasurer

Jake Richardson Portfolio Manager

Jenny Lim Manager of Administration and Banking



### ARIZONA STATE TREASURER



### KIMBERLY YEE TREASURER

October 25, 2021

The Honorable Douglas A. Ducey Governor, State of Arizona 1700 W. Washington Phoenix, AZ 85007

Dear Governor Ducey:

Please find attached the Arizona State Treasurer's Annual Audited Financial Statements for the fiscal year ending June 30, 2021.

During the past fiscal year, we have continued to earn a profit for both state and local taxpayers. In Fiscal Year 2021, we distributed investment earnings of \$448.5 million.

Highlights of the Treasurer's Office for the fiscal year:


- Fair value of combined investments totaled \$26.1 billion versus \$19.3 billion in FY 2020.
- Fair value of all Endowment Funds totaled \$7.6 billion, a 31.1% increase from the prior year; investment earnings of \$385 million distributed to beneficiaries, an increase of 4.6% from FY 2020.
- Fair value of State Agency and Local Government pools totaled \$18.4 billion, a 36.1% increase from the prior year with \$63.7 million distributed to pool participants, a 66.7% decrease from FY 2020, due to a decline in interest rates.
- The Land Endowment Fund had a total return of 27.54% for the fiscal year, the largest on record, and compares to its 3-year return of 12.04%, 10-year return of 9.83%, and inception-to-date return of 7.26%.
- State shared revenue distributions totaled \$15.3 billion.

It is an honor and a privilege to serve the citizens of Arizona as State Treasurer.

Sincerely,

Kimberly Yee

Arizona State Treasurer





LINDSEY A. PERRY AUDITOR GENERAL MELANIE M. CHESNEY
DEPUTY AUDITOR GENERAL

#### Independent auditors' report

Members of the Arizona State Legislature

The Honorable Kimberly Yee Arizona State Treasurer

#### Report on the financial statements

We have audited the accompanying financial statements of the investment pools and individual investment account of the Office of the Arizona State Treasurer as of and for the year ended June 30, 2021, and the related notes to the financial statements, which collectively comprise the Office of the Arizona State Treasurer's financial statements as listed in the table of contents.

#### Management's responsibility for the financial statements

Management is responsible for the preparation and fair presentation of these financial statements in accordance with U.S. generally accepted accounting principles; this includes the design, implementation, and maintenance of internal control relevant to the preparation and fair presentation of financial statements that are free from material misstatement, whether due to fraud or error.

#### Auditors' responsibility

Our responsibility is to express opinions on these financial statements based on our audit. We conducted our audit in accordance with U.S. generally accepted auditing standards and the standards applicable to financial audits contained in *Government Auditing Standards*, issued by the Comptroller General of the United States. Those standards require that we plan and perform the audit to obtain reasonable assurance about whether the financial statements are free from material misstatement.

An audit involves performing procedures to obtain audit evidence about the amounts and disclosures in the financial statements. The procedures selected depend on the auditors' judgment, including the assessment of the risks of material misstatement of the financial statements, whether due to fraud or error. In making those risk assessments, the auditors consider internal control relevant to the Office of the Arizona State Treasurer's preparation and fair presentation of the financial statements in order to design audit procedures that are appropriate in the circumstances, but not for the purpose of expressing an opinion on the effectiveness of the Office of the Arizona State Treasurer's internal control. Accordingly, we express no such opinion. An audit also includes evaluating the appropriateness of accounting policies used and the reasonableness of significant accounting estimates made by management, as well as evaluating the overall presentation of the financial statements.

We believe that the audit evidence we have obtained is sufficient and appropriate to provide a basis for our audit opinion.

#### **Opinions**

In our opinion, the financial statements referred to above present fairly, in all material respects, the respective financial position of the investment pools and individual investment account of the Office of the Arizona State Treasurer as of June 30, 2021, and the respective changes in financial position of its external investment pools and individual investment account for the year then ended in accordance with U.S. generally accepted accounting principles.

#### Emphasis of matter

As described in Note 1 to the financial statements, the Office of the Arizona State Treasurer's financial statements are intended to present the financial position and the changes in financial position of only that portion of the State of Arizona's assets that is attributable to the Office of the Arizona State Treasurer's transactions. They do not purport to, and do not, present fairly the financial position of the State of Arizona as of June 30, 2021, and the changes in financial position of the State of Arizona for the year then ended in conformity with U.S. generally accepted accounting principles. Our opinion was not modified with respect to this matter.

#### Other matters

Supplementary and other information

Our audit was conducted for the purpose of forming opinions on the financial statements that collectively comprise the Office of the Arizona State Treasurer's financial statements. The letter from the State Treasurer, the composition of investment pools and the individual investment account schedules, and summary of cash on deposit with the treasurer and accompanying note listed in the table of contents are presented for purposes of additional analysis and are not required parts of the financial statements.

The composition of investment pools and the individual investment account schedules are management's responsibility and were derived from and relate directly to the underlying accounting and other records used to prepare the basic financial statements. Such information has been subjected to the auditing procedures applied in the audit of the financial statements and certain additional procedures, including comparing and reconciling such information directly to the underlying accounting and other records used to prepare the financial statements or to the financial statements themselves, and other additional procedures in accordance with U.S. generally accepted auditing standards by us. In our opinion, based on our audit and the procedures performed as described above, the composition of investment pools and the individual investment account schedules are fairly stated, in all material respects, in relation to the basic financial statements as a whole.

The letter from the State Treasurer and the summary of cash on deposit with treasurer and accompanying note have not been subjected to the auditing procedures applied in the audit of the financial statements, and accordingly, we do not express an opinion or provide any assurance on them.

#### Other reporting required by Government Auditing Standards

In accordance with *Government Auditing Standards*, we have also issued our report dated October 25, 2021, on our consideration of the Office of the Arizona State Treasurer's internal control over financial reporting and on our tests of its compliance with certain provisions of laws, regulations, contracts, and other matters. The purpose of that report is solely to describe the scope of our testing of internal control over financial reporting and compliance and the results of that testing, and not to provide an opinion on the effectiveness of the Office of the Arizona State Treasurer's internal control over financial reporting or on compliance. That report is an integral part of an audit performed in accordance with *Government Auditing Standards* in considering the Office of the Arizona State Treasurer's internal control over financial reporting and compliance.

Lindsey A. Perry, CPA, CFE

Lindsey A. Perry

Auditor General

October 25, 2021



# STATE OF ARIZONA OFFICE OF THE TREASURER STATEMENT OF NET POSITION INVESTMENT POOLS AND INDIVIDUAL INVESTMENT ACCOUNT JUNE 30, 2021

	а	External restment Pools and Individual restment Account	Internal Investment Pools		Total
Assets					
Cash in bank and on hand	\$	5,742,637	\$ 98,652,198	\$	104,394,835
Investments in securities, at fair value		5,357,239,498	20,702,627,542		26,059,867,040
Securities lending collateral investments		16,116,501	88,253,120		104,369,621
Accrued interest and other receivables		3,141,601	22,989,039		26,130,640
Management fees receivable		-	762,448		762,448
Dividends receivable		-	3,345,859		3,345,859
Total assets		5,382,240,237	 20,916,630,206		26,298,870,443
Liabilities					
Management fees payable		205,585	556,863		762,448
Other fees payable		1,500	-		1,500
Obligations under security loan agreements		16,116,501	88,253,120		104,369,621
Purchased securities payable		1,998,980	18,992,260		20,991,240
Total liabilities		18,322,566	107,802,243	_	126,124,809
Net Position Held for:					
External investment participants		5,150,960,012	_		5,150,960,012
Internal investment participants		212,957,659	20,808,827,963		21,021,785,622
Total net position	\$	5,363,917,671	\$ 20,808,827,963	\$	26,172,745,634

See accompanying notes to financial statements

#### STATE OF ARIZONA

#### OFFICE OF THE TREASURER

#### **COMBINING STATEMENT OF NET POSITION**

### EXTERNAL INVESTMENT POOLS AND INDIVIDUAL INVESTMENT ACCOUNT JUNE 30, 2021

Individual

	External Investment Pools							Investment Account						
		cal Government vestment Pool (LGIP)	Inv	cal Government vestment Pool - FF&C (LGIP-GOV)	Inve M	al Government estment Pool - ledium Term (LGIP-MT)	Inv Med	cal Government restment Pool - lium Term FF&C .GIP-MT GOV)	ı	Local covernment nvestment man Brothers		entral Arizona er Conservation <u>District</u>		<u>Total</u>
ASSETS														
Cash in bank and on hand	\$	4,759,166	\$	-	\$	983,471	\$	-	\$	-	\$	-	\$	5,742,637
Investments in securities at fair value		1,938,255,323		1,993,202,114		612,322,952		307,728,890		92,532		505,637,687		5,357,239,498
Securities lending collateral investments		-		-		5,785,993		-		-		10,330,508		16,116,501
Accrued interest and other receivables		49,129		259,549		1,290,937		246,508		=		1,295,478		3,141,601
Total assets		1,943,063,618		1,993,461,663		620,383,353	_	307,975,398		92,532		517,263,673	_	5,382,240,237
LIABILITIES														
Management fees payable		91,623		50,967		26,503		13,727		=		22,765		205,585
Other fees payable		1,500		-		=		-		-		-		1,500
Obligations under security loan agreements		-		-		5,785,993		-		=		10,330,508		16,116,501
Purchased securities payable		-		-		1,998,980		-		-		-		1,998,980
Total liabilities	_	93,123		50,967		7,811,476		13,727		-		10,353,273		18,322,566
NET POSITION	\$	1,942,970,495	\$	1,993,410,696	\$	612,571,877	\$	307,961,671	\$	92,532	\$	506,910,400	\$	5,363,917,671
Net position consists of: Participant shares outstanding		1,942,970,495		1,993,410,696		586,708,864		303,708,793		21,053,634		503,879,454		5,351,731,936
Participant net position value per share (net position/shares outstanding		\$1.00		\$1.00		\$1.04		\$1.01		\$0.00		\$1.01		

See accompanying notes to financial statements

#### STATE OF ARIZONA

#### OFFICE OF THE TREASURER

### COMBINING STATEMENT OF CHANGES IN NET POSITION EXTERNAL INVESTMENT POOLS AND INDIVIDUAL INVESTMENT ACCOUNT YEAR ENDED JUNE 30, 2021

Individual **External Investment Pools Investment Account Local Government Local Government** Local **Local Government Local Government** Investment Pool -Investment Pool -Government **Central Arizona** Investment Pool -**Investment Pool** FF&C Water Conservation **Medium Term** Medium Term FF&C Investment (LGIP-GOV) (LGIP-MT) (LGIP-MT GOV) (LGIP) Lehman Brothers District Total **REVENUES** Interest income \$ 3,376,681 \$ 1,492,922 \$ 5.993.130 \$ 534,362 \$ \$ 7,733,065 \$ 19,130,160 Net increase (decrease) in fair value (171,246)26,839 (2.940.624)(1,107,832)(30,168)(6,161,096)(10,384,127)Income from securities lending activities: 4.946 12,824 Gross earnings 19,477 77,748 4,683 119,678 Rebates (paid) received 210 85 1.332 1,627 Less fees (5,843)(23,325)(1,545)(1,429)(4,243)(36,385)54.423 84.920 Net income from securities lending activities 13.634 3.611 3.339 9.913 (30,168) 3,219,069 1,574,184 3,056,117 (570, 131)1,581,882 8,830,953 Total revenues **EXPENSES** Management fees 1,094,379 840,422 271,072 139,173 258,022 2,603,068 Other fees 18,000 18,000 Total expenses 1,112,379 840,422 271,072 139,173 258,022 2,621,068 (30, 168)Net investment income (loss) 2.106.690 733.762 2,785,045 (709,304)1,323,860 6,209,885 Allocation to pool participants (2,785,045)709,304 (1,323,860)(2,106,690)(733,762)(6,240,053)Share transactions at net position value of \$1.00: 213,294,059 Purchase of units 3,212,236,310 2,638,706,050 238,453,574 6,437,108,851 134,418,858 Reinvestment of interest 2,303,174 744,110 5,285,162 939,819 6,885,247 16,157,512 Sale of units (3,215,245,610)(2,471,329,260)(25,680,780)(36, 137, 346)(53,352,932)(5,801,745,928)Transfer of units to/(from) pool 57 142,593 (142,593)Net increase (decrease) in net position (563,533)168,120,900 218,057,956 178,096,532 (142,593)87,951,173 651,520,435 resulting from share transactions Net Position - Beginning of period 1,943,534,028 1,825,289,796 394,513,921 129,865,139 265,293 418,959,227 4,712,427,404 Net Position - End of period 1,942,970,495 1,993,410,696 612,571,877 307,961,671 92,532 506,910,400 5,363,917,671 Ending net position consists of: External participants \$ 1,810,071,313 \$ 1,984,639,689 \$ 552.294.804 296.967.439 \$ 76.367 \$ 506.910.400 5.150.960.012

See accompanying notes to financial statements

60,277,073

\$

\$

10,994,232

\$

212,957,659

16,165

\$

8,771,007

\$

Internal participants

132,899,182

\$

#### NOTE 1 - SUMMARY OF SIGNIFICANT ACCOUNTING POLICIES

The accounting policies of the State of Arizona, Office of the Treasurer (Treasurer) conform to accounting principles applicable to governmental external investment pools adopted by the Governmental Accounting Standards Board (GASB).

Reporting Entity - The External Investment Pools, Individual Investment Account, and Internal Investment Pools represent the assets held by the Treasurer as fiscal agent for the various fund types of the State of Arizona as well as political subdivisions and public entities investing in the Local Government Investment Pool (LGIP), Local Government Investment Pool – FF&C (LGIP-GOV), Local Government Investment Pool – Medium Term FF&C (LGIP-MT GOV), Local Government Investment Lehman Brothers, and the Central Arizona Water Conservation District, an Individual Investment Account.

The External Investment Pools, Individual Investment Account, and Internal Investment Pools become part of the State of Arizona's governmental, proprietary, and fiduciary fund categories at the combined statewide level.

<u>Basis of Accounting</u> - The financial statements of the External Investment Pools, Individual Investment Account, and Internal Investment Pools are presented on the accrual basis of accounting. Revenues or receivables are recognized when they are earned, and expenses or liabilities are recognized when they are incurred. The purchase and sale of units consists of transfers of units between different investment pools in addition to external purchases and sales transactions.

Net Position Value - The Treasurer's Investment Policy requires the following Net Position valuations. For the LGIP and the LGIP-GOV pools, the portfolio manager shall strive to maintain a Net Position Value of \$1.00 for the pool. For the LGIP-MT and LGIP-MT GOV pools, the portfolio manager does not strive to maintain a Net Position Value of \$1.00 for the pool because securities purchased have longer term maturity dates and are thus more susceptible to changing market conditions. The securities held in the Local Government Investment Lehman Brothers are in Chapter 11 bankruptcy. However, there is still a market for these securities and the Net Position Value reflects the change in value from the previous fiscal year-end with the current fiscal year-end.

#### NOTE 1 – SUMMARY OF SIGNIFICANT ACCOUNTING POLICIES (Cont'd)

Arizona Endowment Trust - The Arizona Endowment Trust Fund allows external and internal participants the ability to invest assets to meet long-term objectives. Participants receive shares in the fund based on the value of the shares at time of purchase and the participants' contributions will be co-mingled with all participants in the fund. The Treasurer maintains the following internal investment pools in this fund: Pool 301 (Large Cap), Pool 303 (Mid Cap), Pool 304 (Small Cap), and Pool 305 (Fixed Income). The participants are accounted for by fund as the Arizona Endowment Trust Funds A101 – A103. Fund cost is allocated based on historical cost for each of these funds in proportion to total amounts invested in pools 301 through 305. Fund fair value is determined based on current fair value of pools 301 through 305 and is allocated based on shares for each of these funds in proportion to the total funds invested in pools 301 through 305. The Arizona Endowment Trust Funds A101 – A103 are presented in the Composition of Investment Pools and the Individual Investment Account on page 33 in the Supplemental Information section.

Allocation Method for Endowment Land Earnings Funds - The Treasurer invests and distributes Endowment Land Trust monies derived from the sale of state lands for certain state beneficiaries as required by the Arizona Constitution, Article X, Section 7. Accordingly, the Treasurer maintains the following Endowment Land Trust internal pools: The State of AZ Pool 201 (Large Cap), the State of AZ Pool 203 (Mid Cap), the State of AZ Pool 204 (Small Cap), the State of AZ Pool 205 (Fixed Income) and the State of AZ Pool 123 (ST Fixed Income). The state beneficiaries are accounted for by fund as the Endowment Land Earnings Funds P101 - P114. The Endowment Land Earnings Funds are permanent funds. Fund cost is allocated based on historical cost for each of these funds in proportion to total amounts invested in pools 201 through 205 and pool 123. Fund fair value is determined based on current fair value of pools 201 through 205 and pool 123 and is allocated based on shares for each of these funds in proportion to the total funds invested in pools 201 through 205 and pool 123. The Endowment Land Earnings Funds P101 – P114 are presented in the Composition of Investment Pools and the Individual Investment Account on pages 29 – 33 in the Supplemental Information section.

#### **NOTE 2 - ASSETS**

Deposits and Investments - Arizona Revised Statutes (A.R.S.) §§35-312 through 35-314 authorize the Treasurer to invest operating, trust, and permanent endowment fund monies in permitted investments. A.R.S. and the Treasurer's Investment Policies designed to administer the statutes restrict investments to obligations of the U.S. Government and its agencies; obligations or other evidence of indebtedness of the state and certain local government subdivisions; negotiable certificates of deposit; bonds, debentures and notes issued by entities which are U.S. dollar-denominated; commercial paper issued by entities which are U.S. dollar-denominated; bankers acceptances; collateralized repurchase agreements; money market mutual funds; exchange traded funds; equities; and other securities. The investment pool or fund is designed in a manner which may not permit all such investments to be made. In accordance with the requirements of the statutes, deposits and investments at June 30, 2021 included collateralized repurchase agreements, bills, notes, and other obligations of the U.S. government and its agencies, Federal Deposit Insurance Corporation (FDIC) and negotiable certificates of deposit, corporate notes, corporate asset backed securities, corporate mortgage backed securities, commercial paper, money market mutual funds, municipal bonds, and equities of the S&P 400, S&P 500, and S&P 600 indexes (combined in the security category, equities).

The general disclosure requirements for deposit and investment policies for custodial credit risk, credit risk, concentration of credit risk, and interest rate risk are set forth in the analysis of each area below. Arizona statutes do not allow foreign investments unless the investment is denominated in U.S. dollars.

#### **Custodial Credit Risk - Deposits and Investments**

Custodial credit risk for deposits, including non-negotiable certificates of deposit, is the risk that, in the event of the failure of a depository financial institution, the deposits or collateral securities may not be recovered from an outside party. Custodial credit risk for investments is the risk that, in the event of the failure of the counterparty to a transaction, the value of the investment or collateral securities that are in the possession of an outside party may not be recovered.

In accordance with A.R.S. and the Treasurer's Investment Policy, deposits are held in an eligible depository with its principal place of business in the United States which is insured by the FDIC. The statute further authorizes the Treasurer to enter into an agreement with the trust department of any bank authorized to do business in this state for safekeeping and handling of securities. The safekeeping and handling of investments are conducted through a bank trust department authorized to do business in this state. Securities received by the custodian are held in the Treasurer's name in book-entry form. Also, the securities custodian is not the counterparty. Underlying collateral securities for deposits, repurchase agreements, and tri-party repurchase agreements are held by the bank trust department and pledged on behalf of the State Treasurer's Office. Deposits, repurchase agreements, and tri-party repurchase agreements on deposit in the bank that are greater than the FDIC insured amounts are collateralized at no less than 102%.

#### NOTE 2 - ASSETS (Cont'd)

#### Investments

A.R.S. and the Treasurer's Investment Policy define the types of securities authorized as appropriate investments and the conditions for making investment transactions. The securities are reported at fair value on the Statement of Net Position.

The State Treasurer's Office invests in SEC-registered investment company shares that have readily available share prices. Fair values of securities are determined using State Street prices. State Street obtains prices from independent industry recognized data vendors who provide values that are either exchange based or based on an evaluated bid. Equities are priced utilizing the primary exchange closing price. All bonds are priced using an evaluated bid, except securities with a remaining maturity of 90 days or less are priced at amortized cost (amortizing premium/accreting discount on a straight-line to maturity method). The evaluated bid is based on a compilation of primary observable market information or a broker quote in a non-active market.

There is no income from investments associated with one pool that is assigned to another pool.

As of June 30, 2021, the Treasurer's Office had the following investments:

Commercial Paper	\$ 4,656,456,964
Corporate Asset Backed Securities	322,112,275
Corporate Mortgage Backed Securities	44,713,428
Corporate Notes	4,544,625,918
FDIC Certificates of Deposit	100,053,621
Money Market Mutual Funds	1,912,966,314
Municipal Bonds	318,738,817
Repurchase Agreements	4,507,670,867
U.S. Agency Asset Backed Securities Full Faith	7,210,895
U.S. Agency Mortgage Backed Securities	594,769,594
U.S. Agency Mortgage Backed Securities Full Faith	477,250,262
U.S. Agency Securities	702,968,518
U.S. Agency Securities Full Faith	141,576,343
U.S. Treasury Securities	3,023,265,459
Equities	4,705,487,765
TOTAL INVESTMENTS	\$ 26,059,867,040

See the Supplemental Information section for the composition of each of the external investment pools, individual investment account, and the internal investment pools beginning on page 26.

NOTE 2 - ASSETS (Cont'd)

#### **Credit Risk**

Credit risk is the risk that an issuer or other counterparty to an investment will not fulfill its obligation to the holder of the investment. A.R.S. and the Treasurer's Investment Policy require that commercial paper must be rated by at least two nationally recognized statistical rating organizations (NRSRO's). Commercial paper held in Pool 5 must be of the two highest rating categories for short-term obligations when purchased. Corporate bonds, debentures, notes, negotiable certificates of deposit, and municipal bonds must carry an investment grade rating by any NRSRO. For securities of or any other interests in any open-end management type investment company or investment trust including exchange traded funds, the underlying investments must be securities which are allowable under A.R.S. There is no statute or investment policy on ratings or credit quality for obligations issued by the U.S. government or its agencies or repurchase agreements. The underlying securities for repurchase agreements are either directly guaranteed by the U.S. government (Treasury securities) or implicitly guaranteed by the U.S. Government (Agency securities).

The rating for the LGIP pool as of June 30, 2021, is AAAf/S1+. The other investment pools are not rated by a NRSRO. The investments within all pools are rated, monitored, and reported monthly.

The following table presents the ratings with the greatest degree of risk for each investment type as of June 30, 2021, using Standard and Poor's rating scale:

#### CREDIT RISK - CREDIT QUALITY (in thousands)

INVESTMENT TYPE	FAIR VALUE	AAA	AA	А	ВВВ	BB*	A-1	A-2	A-3	Not Rated
Commercial Paper	\$4,656,457						\$3,596,958	\$1,004,551	\$54,948	_
Corporate ABS	322,112	\$227,483	\$12,319	\$80,879	\$1,431					
Corporate MBS	44,713	44,713								
Corporate Notes	4,544,627	350,882	444,261	1,893,625	1,279,954	\$39,947	521,162			\$14,796
MM Mutual Funds	1,912,966		1,912,966							
Municipal Bonds	318,739	92,781	192,449	33,509						
Repurch Agreements	1,600,000		1,600,000							
U.S. Agency MBS	594,769		589,639	5,130						
U.S. Agency Securities	702,968	8,036	694,932							
	\$14,697,351	\$723,895	\$5,446,566	\$2,013,143	\$1,281,385	\$39,947	\$4,118,120	\$1,004,551	\$54,948	\$14,796

<sup>\*</sup> Securities in this category were rated BBB or better at purchase date

Although the U.S. Agency Securities listed in the table are not backed by the full faith and credit of the federal government, investors generally treat agency securities as if they have negligible credit risk. Because of the importance of the agencies in promoting public policy, there is a widespread view that the federal government would prevent an agency or government-sponsored enterprise from defaulting on its debt obligations.

NOTE 2 - ASSETS (Cont'd)

#### **Concentration of Credit Risk**

Concentration of credit risk is the risk of loss attributed to the magnitude of a government's investment in a single issuer, A.R.S. do not include a requirement for concentration of credit risk. The Treasurer's Investment Policy is to diversify the investment pools to minimize losses due to various circumstances, including issuer defaults; market price changes; non-earning assets; technical complications leading to a temporary lack of liquidity; or an overconcentration of assets in a specific maturity, a specific issuer, a specific geographical distribution, or a specific class of securities. The diversification policy provides that no more than five percent of the total of each pool (defined as five percent of the prior month's ending market value on the date purchased), or no more than five percent of the issues outstanding, whichever is less, shall be invested in securities issued by a single corporation and its subsidiaries/affiliates. This policy applies only to the LGIP and the LGIP Medium Term within the external investment pools, the Central Arizona Water Conservation District within the Individual Investment Account, and the State Agencies Diversified, State Operating, State Operating Liquidity, Early Childhood Development and Health Board (ECDHB), the Endowment Land Trust's fixed income pools 205 and 123, and the Arizona Endowment Trust's fixed income pool 305 within the internal investment pools. For Pools 205 and 123, any single issuer may not exceed five percent of the combined market value for both pools. Securities issued by the U.S. government, or its agencies, sponsored agencies, corporations, sponsored corporations, or instrumentalities are exempt. Also exempt from this policy are bonds issued by an Agency of the State of Arizona and pre-refunded municipal bonds issued by any entity that is invested in obligations issued or guaranteed by the U.S. government or any of its agencies, sponsored agencies, corporations, sponsored corporations, or instrumentalities.

As of June 30, 2021, no investments in any one non-exempt issuer exceeded five percent of any pool's or pool group's investments fair value.

#### **Interest Rate Risk**

Interest rate risk is the risk that changes in interest rates will adversely affect the fair value of an investment.

A.R.S. address the maximum maturity for local government investments and maximum duration for General Fund operating money investments. The Treasurer's Investment Policy incorporates the A.R.S. limitations and sets forth various thresholds or parameters relating to interest rate risk in accordance with each investment pool's structure. The policy provides either maturity or duration limitations for various investment pools. The Treasurer manages its exposure to interest rate risk by purchasing a combination of shorter-term and longer-term investments and timing cash flows from maturities to meet projected cash flow and liquidity needs of the participants. The interest rate risk inherent in the investment pools is monitored monthly by measuring the weighted average maturity and/or duration.

#### NOTE 2 - ASSETS (Cont'd)

At June 30, 2021, the State Treasurer's Office had the following investments in debt securities:

INVESTMENT TYPE	FAIR VALUE	WEIGHTED AVG MATURITY (YEARS)
Commercial Paper	\$ 4,656,456,964	0.16
Corporate Asset Backed Securities	322,112,275	3.09
Corporate Mortgage Backed Securities	44,713,428	12.18
Corporate Notes	4,544,625,918	2.79
FDIC Certificates of Deposit	100,053,621	0.37
Money Market Mutual Funds	1,912,966,314	0.00
Municipal Bonds	318,738,817	0.28
Repurchase Agreements	4,507,670,867	0.01
U.S. Agency Asset Backed Securities Full Faith	7,210,895	1.36
U.S. Agency Mortgage Backed Securities	594,769,594	14.58
U.S. Agency Mort. Backed Securities Full Faith	477,250,262	17.24
U.S. Agency Securities	702,968,518	2.78
U.S. Agency Securities Full Faith	141,576,343	1.80
U.S. Treasury Securities	3,023,265,459	0.78
Total Fair Value of Debt Securities	<u>\$ 21,354,379,275</u>	
Weighted Average Maturity		<u>1.72</u>

#### NOTE 2 – ASSETS (Cont'd)

As of June 30, 2021, \$2,270,999,543, or 8.7%, of total investments was considered highly sensitive to interest rate changes:

Corporate Notes with coupon tied to the London Interbank Offered Rate (LIBOR), U.S. International Swaps and Derivatives Association (USISDA), or Secured Overnight Financing Rate (SOFR) plus/minus a fixed basis point amount which resets quarterly.	\$ 716,391,405
Corporate Notes - where on certain specified dates, the issuer can call the security. If the security is not called, the interest rate is increased by a specified amount. Prevailing interest rates may go up faster than the increases in the coupon interest rate.	200,379,582
Corporate Asset Backed Securities with coupon tied to LIBOR or SOFR plus/minus a fixed basis point amount which resets from monthly to quarterly.	19,326,430
Corporate Mortgage Backed Securities – when interest rates fall, mortgages are refinanced and paid off early. The reduced stream of future interest payments diminishes the fair value of the investment.	44,713,428
U.S. Agency Asset Backed Securities Full Faith with coupon tied to Prime Index plus/minus a fixed basis point amount which resets monthly.	5,499,777
U.S. Agency Securities and U.S. Agency Securities Full Faith with coupon tied to LIBOR or SOFR plus/minus a fixed basis point amount which resets from monthly to semi-annual	. 182,650,350
U.S. Agency Mortgage Backed Securities and U.S. Agency Mortgage Backed Securities Full Faith – when interest rates fall, mortgages are refinanced and paid off early. The reduced stream of future interest payments diminishes the fair value of the investment.	1,072,019,855
U.S. Treasury Securities with coupon tied to U.S. Treasury 3 Month Bill Money Market Yield plus/minus a fixed basis point amount which resets weekly.	30,018,716
Total	<u>\$ 2,270,999,543</u>

NOTE 2 - ASSETS (Cont'd)

#### **Internal Investment Pools**

Deposits made with the State Treasurer by State Agencies with statutory authority to invest and all General Fund monies are invested in various pooled funds. The State Agencies, the State Operating, the Permanent Endowment Land Trust pools, the Arizona Endowment Trust, and the Early Childhood Development and Health Board (ECDHB), a Separately Managed Account which meets the minimum deposit requirements and terms as set by the State Board of Investment as authorized by A.R.S. §35-326.01, are internal investment pools. The State Agencies Diversified – Pool 3 and the State Operating – Pool 10 are managed by both internal and external portfolio managers. The pools are not required to register (and are not registered) with the Securities and Exchange Commission (SEC) under the Dodd-Frank Act of 2010. The activity and performance of the pools are reviewed monthly by the State Board of Investment in accordance with A.R.S. §35-311.

The fair value of investments is measured on a monthly basis.

Participant shares are purchased and sold based on the Net Position Value of the shares. The Net Position Value is determined by dividing the fair value of the investment pool by the total shares outstanding.

#### **External Investment Pools**

The Local Government Investment Pool (LGIP), Local Government Investment Pool - FF&C (LGIP-GOV), Local Government Investment Pool - Medium Term (LGIP-MT), and Local Government Investment Pool - Medium Term FF&C (LGIP-MT GOV) are external investment pools. The pools are not required to register (and are not registered) with the SEC under the Dodd-Frank Act of 2010. The activity and performance of the pools are reviewed monthly by the State Board of Investment in accordance with A.R.S. §35-311.

The LGIP's share of the Lehman Brothers bond value of \$39.4 million was transferred in September of 2008 to the Local Government Investment Lehman Brothers – Pool 57 due to Lehman Brothers filing for Chapter 11 bankruptcy protection on September 15, 2008. The transfer was made to provide for the decline in fair value of the Lehman Brothers securities held by the LGIP.

#### NOTE 2 - ASSETS (Cont'd)

In December of 2011, the United States Bankruptcy Court for the Southern District of New York entered an order confirming the Modified Third Amended Lehman Brothers Joint Plan of Liquidation. During the current year, approximately \$0.14 million was received as payout of funds being held by the Indenture Trustee for Lehman Brothers securities. The payout received was allocated to participants based on the participant's share balance and then transferred to the LGIP Pool 5 reducing the carry or cost basis in the Local Government Investment Lehman Brothers - Pool 57. As of June 30, 2021, the carry or cost basis and the fair value for the Local Government Investment Lehman Brothers - Pool 57 were \$21.0 million and \$0.01 million, respectively. There was a distribution in June 2021 during Fiscal Year 20-21. Future distributions are generally expected every year thereafter. The remaining amount to be recovered is unknown.

The fair value of investments is measured on a monthly basis.

Participant shares are purchased and sold based on the Net Position Value of the shares. The Net Position Value is determined by dividing the fair value of the investment pool by the total shares outstanding.

The State Treasurer's Office does not contract with an outside insurer in order to guarantee the value of the investment pools or the price of shares redeemed. The State Treasurer's Office only makes investments that are registered with the SEC or issued directly by the U.S. Treasury and federal agencies or from financial institutions which offer FDIC insured investments. The State Treasurer's Office is not an involuntary participant in another entity's external investment pool. The State Treasurer's Office is not aware of any involuntary participation in the pools. Participants meeting the criteria established under A.R.S. §35-316 are eligible to participate in the pools and are not required to disclose the reason for requesting the account.

#### **Individual Investment Account**

The Central Arizona Water Conservation District (CAWCD) is reported as an individual investment account.

NOTE 2 - ASSETS (Cont'd)

#### **External Investment Pools and Individual Investment Account**

The following is summary information for the external investment pools and the individual investment account as of June 30, 2021:

#### Local Government Investment - Pool 5

				Interest Rates		Maturit	y Dates
	Par	Cost	Fair Value	From	То	From	То
Commercial Paper	\$1,364,827,000	\$1,364,542,725	\$1,364,542,725	0.05%	0.40%	07/01/21	03/25/22
Corporate ABS	38,680,952	38,680,952	38,681,184	0.11	0.24	10/15/21	05/20/22
Corporate Notes	213,000,000	212,909,329	212,909,329	0.08	0.24	07/07/21	06/07/22
Money Mkt Mutual Funds	75,007,997	75,007,997	75,007,997	0.00	0.00	07/01/21	07/01/21
Repurchase Agreements	227,113,697	227,113,697	227,113,697	0.02	0.04	07/01/21	07/01/21
U.S. Treasury Securities	20,000,000	20,001,323	20,000,391	0.01	0.13	07/01/21	08/31/22
	\$1,938,629,646	\$1,938,256,023	\$1,938,255,323				

#### Local Government Investment FF&C - Pool 7

				Interest	Rates	Maturity Dates		
	Par	Cost	Fair Value	From	То	From	То	
FDIC Certificates of Deposit	\$73,036,437	\$73,036,437	\$73,036,437	0.20%	0.25%	07/01/21	06/23/22	
Money Mkt Mutual Funds	31,246,224	31,246,224	31,246,224	0.00	0.05	07/01/21	07/01/21	
Repurchase Agreements	730,709,773	730,709,773	730,709,773	0.00	0.20	07/01/21	07/13/21	
U.S. Treasury Securities	1,158,000,000	1,158,227,512	1,158,209,680	0.00	2.13	07/01/21	11/30/22	
	\$1,992,992,434	\$1,993,219,946	\$1,993,202,114					

#### Local Government Investment Medium Term - Pool 500

				Interest Rates		Maturit	y Dates
	Par	Cost	Fair Value	From	То	From	То
Commercial Paper	\$115,609,000	\$115,522,213	\$115,534,746	0.13%	0.40%	07/01/21	04/29/22
Corporate ABS	15,962,131	15,960,974	16,045,017	0.22	3.23	07/16/21	02/20/25
Corporate Notes	363,768,000	363,656,826	366,792,786	0.18	3.95	07/12/21	06/16/26
Repurchase Agreements	32,377,803	32,377,803	32,377,803	0.00	0.35	07/01/21	08/02/21
U.S. Agency MBS	28,176,620	28,772,995	29,350,804	1.50	6.00	07/25/21	09/25/44
U.S. Agency MBS Full Faith	5,365,053	5,379,710	5,468,547	1.50	2.40	05/16/42	11/20/69
U.S. Agency Securities	44,925,000	44,926,232	44,782,702	0.35	2.63	08/06/21	03/23/26
U.S. Treasury Securities	2,000,000	1,990,167	1,970,547	0.50	0.50	02/28/26	02/28/26
	\$608,183,607	\$608,586,920	\$612,322,952				

#### NOTE 2 - ASSETS (Cont'd)

#### Local Government Investment Medium Term FF&C - Pool 700

				Interest Rates		Maturit	y Dates
	Par	Cost	Fair Value	From	То	From	То
FDIC Certificates of Deposit	\$27,017,184	\$27,017,184	\$27,017,184	0.20%	0.25%	07/01/21	06/23/22
Repurchase Agreements	43,546,594	43,546,594	43,546,594	0.00	0.12	07/01/21	07/01/21
U.S. Agency ABS Full Faith	81,325	81,574	82,094	2.77	2.77	03/10/22	03/10/22
U.S. Agency MBS Full Faith	24,444,063	25,021,568	25,146,431	0.76	5.50	07/16/21	11/20/69
U.S. Agency Sec Full Faith	40,830,496	40,884,843	40,854,018	0.00	2.57	07/23/21	04/09/26
U.S. Treasury Securities	171,000,000	171,397,145	171,082,569	0.01	2.75	07/01/21	03/31/26
-	\$306,919,662	\$307,948,908	\$307,728,890				
-							

#### Local Government Investment Lehman Brothers - Pool 57

				Interes	t Rates	<b>Maturity Dates</b>	
	Par	Cost	Fair Value	From	То	From	То
Corporate Notes	\$21,053,634	\$21,041,092	\$92,532	N/A	N/A	N/A	N/A
	\$21,053,634	\$21,041,092	\$92,532				

#### Individual Investment Account - Pool 12

				Interest	Rates	Maturit	y Dates
	Par	Cost	Fair Value	From	То	From	То
Commercial Paper	\$15,000,000	\$14,988,572	\$14,988,572	0.20%	0.36%	08/26/21	11/01/21
Corporate ABS	24,432,148	24,576,487	25,042,421	0.41	3.19	07/16/21	04/15/33
Corporate MBS	4,946,685	4,717,808	4,723,253	1.40	1.40	07/25/21	07/25/21
Corporate Notes	272,749,000	274,099,435	276,169,501	0.25	7.88	07/13/21	05/15/50
Repurchase Agreements	74,625,644	74,625,644	74,625,644	0.00	0.30	07/01/21	08/09/21
U.S. Agency MBS	46,008,206	47,063,868	47,666,719	0.59	4.50	07/25/21	05/25/51
U.S. Agency MBS Full Faith	25,638,769	26,153,837	26,649,366	1.09	3.50	07/20/21	12/20/69
U.S. Agency Securities	28,570,000	31,445,897	30,713,813	0.41	3.68	07/07/21	03/20/35
U.S. Treasury Securities	5,000,000	5,006,093	5,058,398	2.63	2.63	12/15/21	12/15/21
	\$496,970,452	\$502,677,641	\$505,637,687				

NOTE 2 - ASSETS (Cont'd)

#### Fair Value Measurement and Application for Investments

The investments at June 30, 2021, categorized within the fair value hierarchy established by generally accepted accounting principles, were as follows:

		Fair Value Measurement Using				
		Quoted Prices				
		in Active	Significant			
		Markets for	Other	Significant		
		Identical	Observable	Unobservable		
		Assets	Inputs	Inputs		
Investments by Fair Value Level	<u>Amount</u>	(Level 1)	(Level 2)	(Level 3)		
Commercial Paper	\$ 4,656,456,964		\$ 4,656,456,964			
Corporate Asset Backed	322,112,275		322,112,275			
Corporate Mortgage Backed	44,713,428		44,713,428			
Corporate Notes	4,544,625,918		4,544,625,918			
Money Market Mutual Funds	1,912,966,314		1,912,966,314			
Municipal Bonds	318,738,817		318,738,817			
Repurchase Agreements	4,507,670,867		4,507,670,867			
U.S. Agency Asset Backed Full Faith	7,210,895		7,210,895			
U.S. Agency Mortgage Backed	594,769,594		594,769,594			
U.S Agency Mortgage Backed FF&C	477,250,262		477,250,262			
U.S. Agency	702,968,518		702,968,518			
U.S. Agency Full Faith	141,576,343		141,576,343			
U.S. Treasury	3,023,265,459		3,023,265,459			
Securities lending collateral investments	104,369,621		104,369,621			
Equities	4,705,487,765	\$ 4,705,487,765				
TOTAL	\$ 26,064,183,040	\$ 4,705,487,765	\$21,358,695,275	\$ -		

Investments categorized as Level 1 are valued using prices quoted in active markets for those investments. Investments categorized as Level 2 are valued using evaluated bids. The evaluated bid is based on a compilation of primary observable market information or a broker quote in a non-active market.

#### **NOTE 3 - MONIES ON DEPOSIT**

The State Treasurer holds monies for state agencies, other political subdivisions (primarily counties, cities, and towns), and public entities. The unaudited detail of those monies, as recorded on the Arizona Financial Information System (AFIS) at June 30, 2021, is set forth in the supplemental information section titled, "Summary of Cash on Deposit with Treasurer".

The difference between the amount presented on the summary and total liabilities and net position equity reported on the Statement of Net Position is the result of timing differences and other reconciling items.

#### **NOTE 4 – SECURITIES LENDING PROGRAM**

The State Treasurer is permitted under A.R.S. §§35-313 and 35-324 to enter into securities lending transactions. The State Treasurer's custodial bank manages the securities lending program through a contractual agreement. At fiscal year-end, the State Treasurer had no credit risk exposure to borrowers because the amount the State Treasurer owes to the borrowers exceeds the amount the borrowers owe the State Treasurer. All securities are eligible for loan, but equities and U.S. Treasuries comprise a majority of securities that are on loan. There are no restrictions on the dollar amount of security loans that may be made by the State Treasurer. Securities are loaned for collateral that may include cash (U.S. currency), U.S. and non-U.S. equities and other assets permissible under Rule 15c3-3 under the Securities Exchange Act of 1934. Securities are loaned for collateral valued at not less than 102% of the market value of the securities loaned at the close of trading on the preceding business day. Investments made with cash collateral are done on an individual investment pool basis and are restricted to the limitations for that investment pool set forth in the State Treasurer's Investment Policy, except for equity investments made for the Endowment equity pools 201, 203, and 204 in the Endowment Land Earnings Funds P101 - P114. Permitted investments for these equity pools include those investments authorized in section IV of the State Treasurer's Investment Policy. Cash collateral investments include:

- A) obligations issued or guaranteed by the United States or any of its agencies, sponsored agencies, corporations, sponsored corporations, or instrumentalities including repurchase, and tri-party repurchase agreements collateralized at no less than 102% by securities,100% by cash, and 102% by mortgage-backed securities,
- B) U.S. 2a-7 money market mutual funds which are SEC regulated and rated in the highest category by at least one NRSRO.

The State Treasurer records the cash collateral received as an asset and the same amount as an obligation under security loan agreements. As of June 30, 2021, the cost and fair value of securities on loan were \$495 million and \$512 million, respectively. The associated fair value of the invested collateral was \$523 million, of which \$104 million was invested cash collateral. All securities loans can be terminated on demand by either the State Treasurer or the borrower. For the cash collateral investments, the weighted average maturity was one day.

#### NOTE 4 – SECURITIES LENDING PROGRAM (Cont'd)

The State Treasurer does not have the ability to pledge or sell the non-cash collateral unless there is a borrower default. The State Treasurer is indemnified against gross negligence, bad faith, or willful misconduct and borrower default by the lending agent. There were no borrower defaults during the current fiscal year. At June 30, 2021, the State Treasurer had \$104 million outstanding as payable for securities lending, and the following securities on loan were uninsured and held by the bank trust department not in the Treasurer's name as follows:

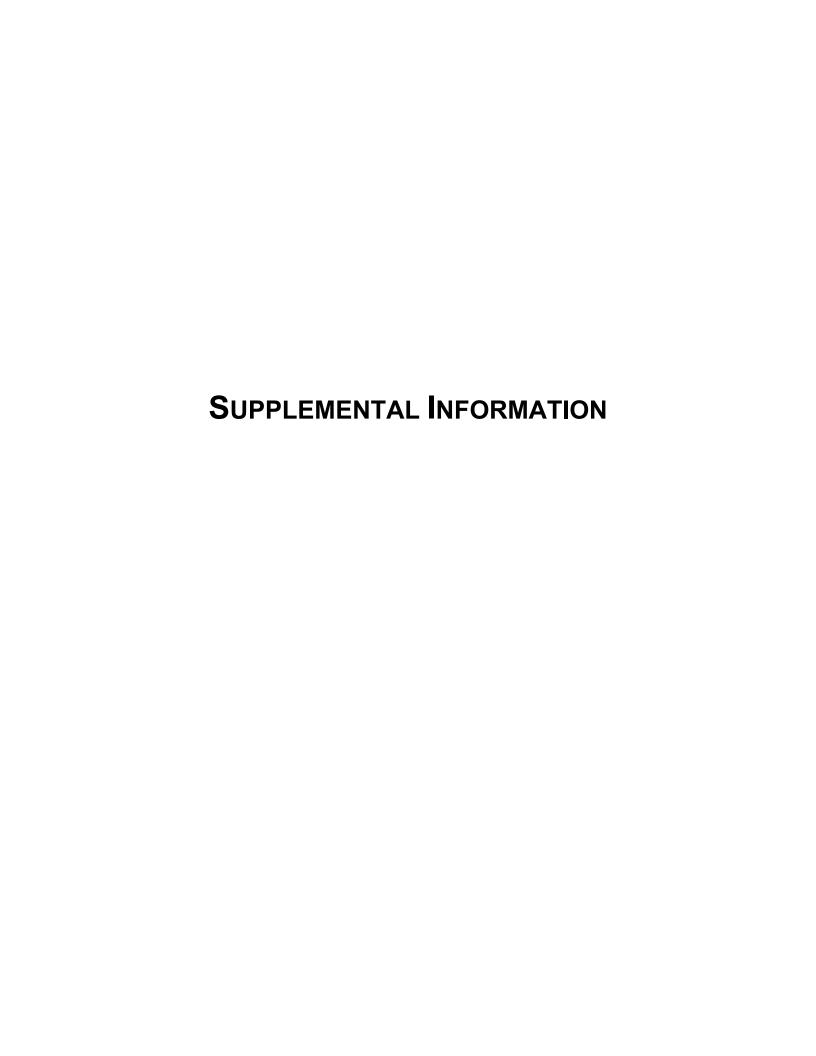
U.S. Treasury Securities	\$	368,455,542
Equities		38,865,820
Corporate Notes	<u> </u>	2,443,453
	-	_
TOTAL FAIR VALUE	\$	409,764,815

#### **NOTE 5 – CUSTODIAL SECURITIES**

In accordance with A.R.S., various state agencies deposit securities with the Treasurer for safekeeping. The following agencies had securities in safekeeping with the Treasurer in the form of U.S. government and agency securities, certificates of deposit, letters of credit, municipal and corporate bonds, money market mutual funds and cash, and surety bonds at June 30, 2021.

State Agency	<u>Description</u>	Par Amount
Department of Insurance and Financial Institutions	Insurance Company Premium Bonds, Mortgage Brokers, Mortgage Bankers, and Escrow Agent Bonds	\$ 239,438,000
Industrial Commission	Worker's Compensation Self Insurance	59,851,250
State Mine Inspector	Mine Reclamation Performance Bonds	106,466,805
State Treasurer	Deposits in Lieu of Auto Insurance	5,057,679
State Treasurer	Contracted Fund Raiser Bonds	3,125,000
State Treasurer	Telephone Solicitor Bonds	3,975,000
State Treasurer	Discount Buying Organization Bonds	1,110,000
Land Department	Mining / Land Use Performance Bonds	3,635,219
Department of Transportation	Aircraft Dealer Bonds	100,000
Department of Environmental Quality	Aquifer Protection Permit	4,541,223
	TOTAL CUSTODIAL SECURITIES	<u>\$ 427,300,176</u>

Custodial securities and other assets summarized above are not included in the Statement of Net Position because they are held by the Treasurer for safekeeping only.



# COMPOSITION OF INVESTMENT POOLS AND THE INDIVIDUAL INVESTMENT ACCOUNT

### STATE OF ARIZONA OFFICE OF THE TREASURER

### COMPOSITION OF INVESTMENT POOLS AND THE INDIVIDUAL INVESTMENT ACCOUNT JUNE 30, 2021

The following schedule presents the investments at cost and fair value at June 30, 2021. All securities of the internal and external investment pools and individual investment account were purchased from registered securities dealers, from financial institutions which offer FDIC insured investments, or from financial services companies which offer money market investments.

#### **External Investment Pools**

Pool/Fund Name and Number	Cost	Fair Value
Local Government Investment - Pool 5		
Commercial Paper	\$ 1,364,542,725	\$ 1,364,542,725
Corporate Asset Backed Securities	38,680,952	38,681,184
Corporate Notes	212,909,329	212,909,329
Money Market Mutual Funds	75,007,997	75,007,997
Repurchase Agreements	227,113,697	227,113,697
U.S. Treasury Securities	20,001,323	20,000,391
Total Pool	\$ 1,938,256,023	\$ 1,938,255,323
Local Government Investment FF&C - Pool 7		
FDIC Certificates of Deposit	\$ 73,036,437	\$ 73,036,437
Money Market Mutual Funds	31,246,224	31,246,224
Repurchase Agreements	730,709,773	730,709,773
U.S. Treasury Securities	1,158,227,512	1,158,209,680
Total Pool	\$ 1,993,219,946	\$ 1,993,202,114
Local Government Investment Lehman Brothers - Pool 57		
Corporate Notes	\$ 21,041,092	\$ 92,532
Total Pool	\$ 21,041,092	\$ 92,532
Local Government Investment Medium Term - Pool 500		
Commercial Paper	\$ 115,522,213	\$ 115,534,746
Corporate Asset Backed Securities	15,960,974	16,045,017
Corporate Notes	363,656,826	366,792,786
Repurchase Agreements	32,377,803	32,377,803
U.S. Agency Mortgage Backed Securities	28,772,995	29,350,804
U.S. Agency Mortgage Backed Securities Full Faith	5,379,710	5,468,547
U.S. Agency Securities	44,926,232	44,782,702
U.S. Treasury Securities	1,990,167	1,970,547
Total Pool	\$ 608,586,920	\$ 612,322,952
Local Government Investment Medium Term FF&C - Pool 700		
FDIC Certificates of Deposit	\$ 27,017,184	\$ 27,017,184
Repurchase Agreements	43,546,594	43,546,594
U.S. Agency Asset Backed Securities Full Faith	81,574	82,094
U.S. Agency Mortgage Backed Securities Full Faith	25,021,568	25,146,431
U.S. Agency Securities Full Faith	40,884,843	40,854,018
U.S. Treasury Securities	171,397,145	171,082,569
Total Pool	\$ 307,948,908	\$ 307,728,890

#### STATE OF ARIZONA

#### OFFICE OF THE TREASURER

### COMPOSITION OF INVESTMENT POOLS AND THE INDIVIDUAL INVESTMENT ACCOUNT JUNE 30, 2021

#### **Individual Investment Account**

Pool/Fund Name and Number	Cost	Fair Value		
Individual Investment Account - Pool 12				
Commercial Paper	\$ 14,988,572	\$ 14,988,572		
Corporate Asset Backed Securities	24,576,487	25,042,421		
Corporate Mortgage Backed Securities	4,717,808	4,723,253		
Corporate Notes	274,099,435	276,169,501		
Repurchase Agreements	74,625,644	74,625,644		
U.S. Agency Mortgage Backed Securities	47,063,868	47,666,719		
U.S. Agency Mortgage Backed Securities Full Faith	26,153,837	26,649,366		
U.S. Agency Securities	31,445,897	30,713,813		
U.S. Treasury Securities	5,006,093	5,058,398		
Total Pool	\$ 502,677,641	\$ 505,637,687		
Internal Investment Pools				
State Agencies FF&C - Pool 2				
Money Market Mutual Funds	\$ 130,014,013	\$ 130,014,013		
Repurchase Agreements	274,826,759	274,826,759		
U.S. Agency Asset Backed Securities Full Faith	7,241,345	7,128,801		
U.S. Agency Mortgage Backed Securities Full Faith	95,881,530	97,962,750		
U.S. Agency Securities Full Faith	69,973,237	70,197,215		
U.S. Treasury Securities	675,094,991	675,439,877		
Total Pool	\$ 1,253,031,875	\$ 1,255,569,415		
State Agencies Diversified - Pool 3				
Commercial Paper	\$ 1,811,952,656	\$ 1,811,983,872		
Corporate Asset Backed Securities	167,622,095	168,086,553		
Corporate Notes	2,225,765,263	2,228,326,234		
Money Market Mutual Funds	461,450,457	461,450,457		
Repurchase Agreements	2,125,059,584	2,125,059,584		
U.S. Agency Mortgage Backed Securities	60,441,588	61,039,827		
U.S. Agency Mortgage Backed Securities Full Faith	15,693,662	16,000,380		
U.S. Agency Securities	259,967,298	259,623,533		
U.S. Agency Securities Full Faith	21,496,656	21,496,655		
U.S. Treasury Securities	215,755,249	215,747,579		
Total Pool	\$ 7,365,204,508	\$ 7,368,814,674		

#### STATE OF ARIZONA

#### OFFICE OF THE TREASURER

### COMPOSITION OF INVESTMENT POOLS AND THE INDIVIDUAL INVESTMENT ACCOUNT JUNE 30, 2021

Internal Investment Pools (cont.)

Pool/Fund Name and Number		Cost		Fair Value
State Agencies GOV - Pool 4				
Money Market Mutual Funds	\$	75,054,472	\$	75,054,472
Repurchase Agreements	*	275,524,426	•	275,524,426
U.S. Agency Mortgage Backed Securities		29,241,494		30,180,156
U.S. Agency Mortgage Backed Securities Full Faith		27,437,414		28,765,839
U.S. Agency Securities		270,993,612		271,270,758
U.S. Agency Securities Full Faith		5,570,307		5,528,455
U.S. Treasury Securities		309,833,076		309,997,032
Total Pool	\$	993,654,801	\$	996,321,138
State Operating - Pool 10				
Commercial Paper	\$	90,953,724	\$	90,953,724
Corporate Asset Backed Securities		10,627,658		10,737,511
Corporate Notes		80,716,083		81,084,713
Money Market Mutual Funds		338,598,021		338,591,265
Municipal Bonds		311,574,653		311,945,067
Repurchase Agreements		153,772,944		153,772,944
U.S. Agency Mortgage Backed Securities		41,505,065		42,513,717
U.S. Agency Mortgage Backed Securities Full Faith		13,222,549		13,918,035
U.S. Agency Securities		13,237,918		13,224,626
U.S. Agency Securities Full Faith		3,500,000		3,500,000
U.S. Treasury Securities		5,006,093		5,058,398
Total Pool	\$	1,062,714,708	\$	1,065,300,000
State Operating Liquidity - Pool 15				
Commercial Paper	\$	583,801,827	\$	583,801,827
Corporate Notes		114,962,026		114,962,026
Money Market Mutual Funds		675,011,154		675,011,154
Repurchase Agreements		542,692,441		542,692,441
U.S. Treasury Securities		174,999,550		174,999,550
Total Pool	\$	2,091,466,998	\$	2,091,466,998
Early Childhood Development and Health Board (ECDHB) - Pool 16				
Commercial Paper	\$	4,997,589	\$	4,997,589
Corporate Asset Backed Securities		11,406,284		11,554,237
Corporate Mortgage Backed Securities		8,362,249		8,324,391
Corporate Notes		163,868,714		166,469,227
Repurchase Agreements		27,375,945		27,375,945
U.S. Agency Mortgage Backed Securities		37,937,129		38,580,705
U.S. Agency Mortgage Backed Securities Full Faith		6,420,239		6,689,559
U.S. Agency Securities		15,535,635		15,988,274
Total Pool	\$	275,903,784	\$	279,979,927

#### Internal - Endowment Pools

Pool/Fund Name and Number		Cost		Fair Value
A&M Colleges Land Earnings - Fund P101				
Commercial Paper	\$	504,825	\$	1,360,902
Corporate Asset Backed Securities	7	39,175	•	105,606
Corporate Mortgage Backed Securities		23,872		64,353
Corporate Notes		822,186		2,216,441
Money Market Mutual Funds		215,894		215,894
Municipal Bonds		5,122		13,807
Repurchase Agreements		78		78
U.S. Agency Mortgage Backed Securities		260,412		702,014
U.S. Agency Mortgage Backed Securities Full Faith		193,478		521,575
U.S. Agency Securities		50,784		136,902
U.S. Treasury Securities		215,379		580,616
Equities		2,303,806		9,637,491
Total Fund	\$	4,635,011	\$	15,555,679
State Hospital Land Earnings - Fund P102				
Commercial Paper	\$	696,030	\$	1,372,811
Corporate Asset Backed Securities	•	54,012	•	106,531
Corporate Mortgage Backed Securities		32,913		64,916
Corporate Notes		1,133,593		2,235,837
Money Market Mutual Funds		297,665		297,665
Municipal Bonds		7,061		13,927
Repurchase Agreements		108		108
U.S. Agency Mortgage Backed Securities		359,044		708,158
U.S. Agency Mortgage Backed Securities Full Faith		266,758		526,139
U.S. Agency Securities		70,018		138,100
U.S. Treasury Securities		296,955		585,697
Equities		3,702,236		9,319,945
Total Fund	\$	6,916,393	\$	15,369,834
Legal, Executive, & Judicial Land Earnings - Fund P103				
Commercial Paper	\$	449,025	\$	1,209,032
Corporate Asset Backed Securities		34,844		93,821
Corporate Mortgage Backed Securities		21,233		57,171
Corporate Notes		731,306		1,969,097
Money Market Mutual Funds		192,030		192,030
Municipal Bonds		4,555		12,266
Repurchase Agreements		69		69
U.S. Agency Mortgage Backed Securities		231,627		623,673
U.S. Agency Mortgage Backed Securities Full Faith		172,092		463,370
U.S. Agency Securities		45,170		121,624
U.S. Treasury Securities		191,572		515,822
Equities		2,028,218	_	7,898,705
Total Fund	\$	4,101,741	\$	13,156,680

Miners Hospital Land Earnings - Fund P105 Commercial Paper \$ 1, Corporate Asset Backed Securities Corporate Mortgage Backed Securities Corporate Notes \$ 2, Money Market Mutual Funds Municipal Bonds Repurchase Agreements U.S. Agency Mortgage Backed Securities Full Faith U.S. Agency Mortgage Backed Securities Full Faith U.S. Arency Securities U.S. Treasury Securities U.S. Treasury Securities U.S. Treasury Securities Equities 7, Total Fund \$ 15,  Normal School ASU/NAU Land Earnings - Fund P107 Commercial Paper \$ Corporate Asset Backed Securities Corporate Mortgage Backed Securities Corporate Mortgage Backed Securities U.S. Agency Mortgage Backed Securities U.S. Agency Mortgage Backed Securities Corporate Notes Money Market Mutual Funds Municipal Bonds Repurchase Agreements U.S. Agency Mortgage Backed Securities U.S. Agency Mortgage Backed Securities Full Faith U.S. Agency Mortgage Backed Securities Full Faith U.S. Agency Mortgage Backed Securities Full Faith U.S. Agency Securities	st	Fair Value		
Commercial Paper Corporate Asset Backed Securities Corporate Mortgage Backed Securities Corporate Notes Money Market Mutual Funds Municipal Bonds Repurchase Agreements U.S. Agency Mortgage Backed Securities Full Faith U.S. Agency Mortgage Backed Securities Full Faith U.S. Agency Securities U.S. Treasury Securities U.S. Treasury Securities Equities  Total Fund  Miners Hospital Land Earnings - Fund P105 Commercial Paper Corporate Asset Backed Securities Corporate Mortgage Backed Securities Corporate Mortgage Backed Securities Corporate Mortgage Backed Securities U.S. Agency Mortgage Backed Securities Corporate Asset Backed Securities U.S. Treasury Securities Equities  Total Fund  \$ 15,  Normal School ASU/NAU Land Earnings - Fund P107 Commercial Paper Corporate Asset Backed Securities U.S. Agency Mortgage Backed Securities U.S. Agency Securities				
Corporate Asset Backed Securities Corporate Mortgage Backed Securities Corporate Notes Money Market Mutual Funds Municipal Bonds Repurchase Agreements U.S. Agency Mortgage Backed Securities U.S. Agency Mortgage Backed Securities U.S. Agency Securities U.S. Agency Securities U.S. Treasury Securities Equities  Total Fund  Miners Hospital Land Earnings - Fund P105 Commercial Paper Corporate Asset Backed Securities Corporate Mortgage Backed Securities Corporate Mortgage Backed Securities Corporate Mortgage Backed Securities Corporate Notes Municipal Bonds Repurchase Agreements U.S. Agency Mortgage Backed Securities U.S. Agency Mortgage Backed Securities U.S. Agency Securities U.S. Treasury Securities U.S. Treasury Securities U.S. Treasury Securities U.S. Treasury Securities U.S. Total Fund  Normal School ASU/NAU Land Earnings - Fund P107 Commercial Paper Corporate Asset Backed Securities Corporate Mortgage Backed Securities Corporate Mortgage Backed Securities U.S. Agency Mortgage Backed Securities Corporate Mortgage Backed Securities U.S. Agency Mortgage Backed Securities	30,245	\$	82,897	
Corporate Mortage Backed Securities Corporate Notes Money Market Mutual Funds Municipal Bonds Repurchase Agreements U.S. Agency Mortgage Backed Securities U.S. Agency Mortgage Backed Securities U.S. Agency Securities U.S. Agency Securities  Total Fund  Miners Hospital Land Earnings - Fund P105 Commercial Paper Corporate Asset Backed Securities Corporate Mortgage Backed Securities Corporate Mortgage Backed Securities Corporate Notes Quantification Survival Securities U.S. Agency Mortgage Backed Securities U.S. Treasury Securities U.S. Agency Mortgage Backed Securities Corporate Mortgage Backed Securities U.S. Agency Securities	2,347	•	6,433	
Corporate Notes Money Market Mutual Funds Municipal Bonds Repurchase Agreements U.S. Agency Mortgage Backed Securities U.S. Agency Mortgage Backed Securities Full Faith U.S. Agency Securities U.S. Treasury Securities Equities  Total Fund  Miners Hospital Land Earnings - Fund P105 Commercial Paper  Corporate Asset Backed Securities Corporate Mortgage Backed Securities Corporate Mortgage Backed Securities Corporate Mortgage Backed Securities U.S. Agency Mortgage Backed Securities U.S. Treasury Securities U.S. Treasury Securities U.S. Treasury Securities Corporate Asset Backed Securities U.S. Treasury Securities U.S. Treasury Securities Equities  Total Fund  \$  Normal School ASU/NAU Land Earnings - Fund P107 Commercial Paper Corporate Asset Backed Securities Corporate Mortgage Backed Securities Corporate Mortgage Backed Securities U.S. Agency Mortgage Backed Securities	1,430		3,920	
Money Market Mutual Funds Municipal Bonds Repurchase Agreements U.S. Agency Mortgage Backed Securities U.S. Agency Mortgage Backed Securities Full Faith U.S. Agency Securities U.S. Treasury Securities Equities  Total Fund  \$  Miners Hospital Land Earnings - Fund P105  Commercial Paper  Corporate Asset Backed Securities Corporate Mortgage Backed Securities Corporate Mortgage Backed Securities Corporate Notes  Amoney Market Mutual Funds Municipal Bonds Repurchase Agreements U.S. Agency Mortgage Backed Securities U.S. Agency Mortgage Backed Securities U.S. Agency Mortgage Backed Securities U.S. Agency Securities U.S. Treasury Securities Equities  Total Fund  Total Fund  Normal School ASU/NAU Land Earnings - Fund P107  Commercial Paper Corporate Asset Backed Securities Corporate Asset Backed Securities Corporate Mortgage Backed Securities Corporate Mortgage Backed Securities Corporate Mortgage Backed Securities Corporate Mortgage Backed Securities U.S. Agency Mortgage Backed Securities	49,259		135,010	
Municipal Bonds Repurchase Agreements U.S. Agency Mortgage Backed Securities U.S. Agency Securities Equities  Total Fund  Miners Hospital Land Earnings - Fund P105 Commercial Paper Corporate Asset Backed Securities Corporate Mortgage Backed Securities Corporate Mortgage Backed Securities Corporate Mortgage Backed Securities U.S. Agency Mortgage Backed Securities U.S. Agency Mortgage Backed Securities U.S. Agency Mortgage Backed Securities Full Faith U.S. Agency Securities U.S. Treasury Securities U.S. Treasury Securities U.S. Treasury Securities U.S. Troal Fund  Normal School ASU/NAU Land Earnings - Fund P107 Commercial Paper Corporate Asset Backed Securities Corporate Mortgage Backed Securities Corporate Mortgage Backed Securities Corporate Mortgage Backed Securities U.S. Agency Mortgage Backed Securities	12,935		12,935	
Repurchase Agreements U.S. Agency Mortgage Backed Securities U.S. Agency Mortgage Backed Securities Full Faith U.S. Agency Securities U.S. Treasury Securities Equities  Total Fund  Miners Hospital Land Earnings - Fund P105 Commercial Paper Corporate Asset Backed Securities Corporate Mortgage Backed Securities U.S. Agency Securities U.S. Agency Securities U.S. Agency Securities U.S. Agency Mortgage Backed Securities	307		841	
U.S. Agency Mortgage Backed Securities U.S. Agency Securities U.S. Treasury Securities Equities  Total Fund  \$  Miners Hospital Land Earnings - Fund P105 Commercial Paper \$ 1, Corporate Asset Backed Securities Corporate Mortgage Backed Securities U.S. Agency Mortgage Backed Securities Corporate Notes Municipal Bonds Repurchase Agreements U.S. Agency Mortgage Backed Securities U.S. Agency Mortgage Backed Securities U.S. Agency Mortgage Backed Securities U.S. Agency Securities U.S. Trotal Fund  Normal School ASU/NAU Land Earnings - Fund P107 Commercial Paper Corporate Asset Backed Securities Corporate Mortgage Backed Securities U.S. Agency Mortgage Backed Securities Corporate Mortgage Backed Securities Corporate Notes Money Market Mutual Funds Municipal Bonds Repurchase Agreements U.S. Agency Mortgage Backed Securities Full Faith U.S. Agency Mortgage Backed Securities	5		5	
U.S. Agency Mortgage Backed Securities Full Faith U.S. Agency Securities U.S. Treasury Securities Equities  Total Fund  Miners Hospital Land Earnings - Fund P105 Commercial Paper \$ 1, Corporate Asset Backed Securities Corporate Mortgage Backed Securities Corporate Notes \$ 2, Money Market Mutual Funds Municipal Bonds Repurchase Agreements U.S. Agency Mortgage Backed Securities Full Faith U.S. Agency Mortgage Backed Securities U.S. Treasury Securities U.S. Treasury Securities U.S. Treasury Securities Equities Total Fund  Normal School ASU/NAU Land Earnings - Fund P107 Commercial Paper Corporate Asset Backed Securities Corporate Mortgage Backed Securities Corporate Mortgage Backed Securities Corporate Mortgage Backed Securities Corporate Notes Money Market Mutual Funds Municipal Bonds Repurchase Agreements U.S. Agency Mortgage Backed Securities Full Faith U.S. Agency Mortgage Backed Securities Full Faith U.S. Agency Mortgage Backed Securities Full Faith U.S. Agency Securities	15,602		42,762	
U.S. Agency Securities U.S. Treasury Securities Equities  Total Fund  Miners Hospital Land Earnings - Fund P105 Commercial Paper \$ 1, Corporate Asset Backed Securities Corporate Mortgage Backed Securities Corporate Notes \$ 2, Money Market Mutual Funds Municipal Bonds Repurchase Agreements U.S. Agency Mortgage Backed Securities Full Faith U.S. Agency Mortgage Backed Securities Full Faith U.S. Treasury Securities U.S. Treasury Securities U.S. Treasury Securities Corporate Asset Backed Securities Corporate Asset Backed Securities Corporate Asset Backed Securities Corporate Asset Backed Securities Corporate Mortgage Backed Securities Corporate Mortgage Backed Securities Corporate Mortgage Backed Securities Corporate Notes Money Market Mutual Funds Municipal Bonds Repurchase Agreements U.S. Agency Mortgage Backed Securities Full Faith U.S. Agency Mortgage Backed Securities U.S. Agency Mortgage Backed Securities Full Faith U.S. Agency Mortgage Backed Securities	11,592		31,771	
U.S. Treasury Securities  Equities  Total Fund  Miners Hospital Land Earnings - Fund P105  Commercial Paper Corporate Asset Backed Securities Corporate Mortgage Backed Securities Corporate Notes Money Market Mutual Funds Municipal Bonds Repurchase Agreements U.S. Agency Mortgage Backed Securities Full Faith U.S. Agency Mortgage Backed Securities Full Faith U.S. Treasury Securities U.S. Treasury Securities Equities  Total Fund  Total Fund  Normal School ASU/NAU Land Earnings - Fund P107 Commercial Paper Corporate Asset Backed Securities Corporate Mortgage Backed Securities Corporate Mortgage Backed Securities Corporate Notes Money Market Mutual Funds Municipal Bonds Repurchase Agreements U.S. Agency Mortgage Backed Securities Full Faith U.S. Agency Mortgage Backed Securities Full Faith U.S. Agency Securities	3,043		8,339	
Equities  Total Fund  \$  Miners Hospital Land Earnings - Fund P105  Commercial Paper \$ 1, Corporate Asset Backed Securities Corporate Mortgage Backed Securities Corporate Notes \$ 2, Money Market Mutual Funds Municipal Bonds Repurchase Agreements U.S. Agency Mortgage Backed Securities U.S. Agency Mortgage Backed Securities Full Faith U.S. Agency Securities U.S. Treasury Securities Equities 7, Total Fund \$ 15,  Normal School ASU/NAU Land Earnings - Fund P107  Commercial Paper \$ \$ Corporate Asset Backed Securities Corporate Mortgage Backed Securities U.S. Agency Mortgage Backed Securities Full Faith U.S. Agency Securities	12,904		35,367	
Miners Hospital Land Earnings - Fund P105 Commercial Paper \$ 1, Corporate Asset Backed Securities Corporate Mortgage Backed Securities Corporate Notes \$ 2, Money Market Mutual Funds Municipal Bonds Repurchase Agreements U.S. Agency Mortgage Backed Securities Full Faith U.S. Agency Mortgage Backed Securities Full Faith U.S. Agency Securities U.S. Treasury Securities Equities 7, Total Fund \$ 15,  Normal School ASU/NAU Land Earnings - Fund P107 Commercial Paper \$ Corporate Asset Backed Securities Corporate Mortgage Backed Securities Corporate Mortgage Backed Securities U.S. Agency Mortgage Backed Securities Corporate Mortgage Backed Securities Corporate Mortgage Backed Securities Corporate Notes Money Market Mutual Funds Municipal Bonds Repurchase Agreements U.S. Agency Mortgage Backed Securities Full Faith U.S. Agency Securities	140,354		527,339	
Miners Hospital Land Earnings - Fund P105  Commercial Paper \$ 1, Corporate Asset Backed Securities Corporate Mortgage Backed Securities Corporate Notes \$ 2, Money Market Mutual Funds Municipal Bonds Repurchase Agreements U.S. Agency Mortgage Backed Securities U.S. Agency Mortgage Backed Securities Full Faith U.S. Agency Securities U.S. Treasury Securities Equities 7, Total Fund \$ 15,  Normal School ASU/NAU Land Earnings - Fund P107 Commercial Paper \$ Corporate Asset Backed Securities Corporate Mortgage Backed Securities Money Market Mutual Funds Municipal Bonds Repurchase Agreements U.S. Agency Mortgage Backed Securities Full Faith U.S. Agency Mortgage Backed Securities Full Faith U.S. Agency Securities	280,023	\$	887,619	
Commercial Paper \$ 1, Corporate Asset Backed Securities Corporate Mortgage Backed Securities Corporate Notes 2, Money Market Mutual Funds Municipal Bonds Repurchase Agreements U.S. Agency Mortgage Backed Securities Full Faith U.S. Agency Mortgage Backed Securities Full Faith U.S. Agency Securities U.S. Treasury Securities U.S. Treasury Securities Equities 7, Total Fund \$ 15,  Normal School ASU/NAU Land Earnings - Fund P107 Commercial Paper \$ Corporate Asset Backed Securities Corporate Mortgage Backed Securities Corporate Mortgage Backed Securities Corporate Mortgage Backed Securities Corporate Notes Money Market Mutual Funds Municipal Bonds Repurchase Agreements U.S. Agency Mortgage Backed Securities Full Faith U.S. Agency Securities		<u> </u>	551,525	
Corporate Asset Backed Securities Corporate Mortgage Backed Securities Corporate Notes 2, Money Market Mutual Funds Municipal Bonds Repurchase Agreements U.S. Agency Mortgage Backed Securities U.S. Agency Mortgage Backed Securities Full Faith U.S. Agency Securities U.S. Treasury Securities U.S. Treasury Securities Equities 7, Total Fund \$ 15,  Normal School ASU/NAU Land Earnings - Fund P107 Commercial Paper \$ Corporate Asset Backed Securities Corporate Mortgage Backed Securities Corporate Notes Money Market Mutual Funds Municipal Bonds Repurchase Agreements U.S. Agency Mortgage Backed Securities Full Faith U.S. Agency Securities				
Corporate Mortgage Backed Securities Corporate Notes 2, Money Market Mutual Funds Municipal Bonds Repurchase Agreements U.S. Agency Mortgage Backed Securities U.S. Agency Mortgage Backed Securities Full Faith U.S. Agency Securities U.S. Treasury Securities Equities 7, Total Fund \$ 15,  Normal School ASU/NAU Land Earnings - Fund P107 Commercial Paper \$ Corporate Asset Backed Securities Corporate Mortgage Backed Securities Corporate Mortgage Backed Securities Corporate Notes Money Market Mutual Funds Municipal Bonds Repurchase Agreements U.S. Agency Mortgage Backed Securities Full Faith U.S. Agency Mortgage Backed Securities Full Faith U.S. Agency Mortgage Backed Securities Full Faith U.S. Agency Securities	652,927	\$	3,609,552	
Corporate Notes 2, Money Market Mutual Funds Municipal Bonds Repurchase Agreements U.S. Agency Mortgage Backed Securities U.S. Agency Mortgage Backed Securities Full Faith U.S. Agency Securities U.S. Treasury Securities U.S. Treasury Securities Fund 7, Total Fund \$ 15,  Normal School ASU/NAU Land Earnings - Fund P107  Commercial Paper \$ Corporate Asset Backed Securities Corporate Mortgage Backed Securities Corporate Notes Money Market Mutual Funds Municipal Bonds Repurchase Agreements U.S. Agency Mortgage Backed Securities U.S. Agency Mortgage Backed Securities Full Faith U.S. Agency Mortgage Backed Securities Full Faith U.S. Agency Securities	128,268		280,102	
Money Market Mutual Funds Municipal Bonds Repurchase Agreements U.S. Agency Mortgage Backed Securities U.S. Agency Mortgage Backed Securities Full Faith U.S. Agency Securities U.S. Treasury Securities Equities Total Fund Fund Securities Corporate Asset Backed Securities Corporate Mortgage Backed Securities Corporate Mortgage Backed Securities Total Fund Total F	78,162		170,684	
Municipal Bonds Repurchase Agreements U.S. Agency Mortgage Backed Securities U.S. Agency Mortgage Backed Securities Full Faith U.S. Agency Securities U.S. Treasury Securities Equities Total Fund Fund Sunda School ASU/NAU Land Earnings - Fund P107 Commercial Paper Corporate Asset Backed Securities Corporate Mortgage Backed Securities Corporate Mortgage Backed Securities Corporate Notes Money Market Mutual Funds Municipal Bonds Repurchase Agreements U.S. Agency Mortgage Backed Securities Full Faith U.S. Agency Securities	692,050		5,878,718	
Repurchase Agreements U.S. Agency Mortgage Backed Securities U.S. Agency Mortgage Backed Securities Full Faith U.S. Agency Securities U.S. Treasury Securities Equities  Total Fund  Total Fund  Total Fund  Normal School ASU/NAU Land Earnings - Fund P107 Commercial Paper Corporate Asset Backed Securities Corporate Mortgage Backed Securities Corporate Notes Money Market Mutual Funds Municipal Bonds Repurchase Agreements U.S. Agency Mortgage Backed Securities U.S. Agency Mortgage Backed Securities U.S. Agency Mortgage Backed Securities Full Faith U.S. Agency Securities	706,893		706,893	
U.S. Agency Mortgage Backed Securities U.S. Agency Securities U.S. Agency Securities U.S. Treasury Securities Equities  Total Fund  Total Fund  Total Fund  Normal School ASU/NAU Land Earnings - Fund P107 Commercial Paper Corporate Asset Backed Securities Corporate Mortgage Backed Securities Corporate Notes Money Market Mutual Funds Municipal Bonds Repurchase Agreements U.S. Agency Mortgage Backed Securities Full Faith U.S. Agency Mortgage Backed Securities Full Faith U.S. Agency Securities	16,769		36,620	
U.S. Agency Mortgage Backed Securities Full Faith U.S. Agency Securities U.S. Treasury Securities Equities  Total Fund  Total Fund  Normal School ASU/NAU Land Earnings - Fund P107 Commercial Paper Corporate Asset Backed Securities Corporate Mortgage Backed Securities Corporate Notes Money Market Mutual Funds Municipal Bonds Repurchase Agreements U.S. Agency Mortgage Backed Securities Full Faith U.S. Agency Securities	256		256	
U.S. Agency Securities U.S. Treasury Securities Equities  Total Fund  Total Fund  Total Fund  Total Fund  Total Fund  Total Fund P107  Commercial Paper  Corporate Asset Backed Securities Corporate Mortgage Backed Securities Corporate Notes  Money Market Mutual Funds Municipal Bonds Repurchase Agreements U.S. Agency Mortgage Backed Securities U.S. Agency Mortgage Backed Securities Full Faith U.S. Agency Securities	852,654		1,861,970	
U.S. Treasury Securities  Equities Total Fund Total Fund Total Fund P107  Commercial Paper Corporate Asset Backed Securities Corporate Mortgage Backed Securities Corporate Notes Money Market Mutual Funds Municipal Bonds Repurchase Agreements U.S. Agency Mortgage Backed Securities Full Faith U.S. Agency Securities	633,495		1,383,385	
Equities Total Fund To	166,279		363,108	
Total Fund \$ 15,  Normal School ASU/NAU Land Earnings - Fund P107  Commercial Paper \$ Corporate Asset Backed Securities  Corporate Mortgage Backed Securities  Corporate Notes  Money Market Mutual Funds  Municipal Bonds  Repurchase Agreements  U.S. Agency Mortgage Backed Securities Full Faith  U.S. Agency Securities	705,206		1,539,981	
Normal School ASU/NAU Land Earnings - Fund P107  Commercial Paper \$  Corporate Asset Backed Securities  Corporate Mortgage Backed Securities  Corporate Notes  Money Market Mutual Funds  Municipal Bonds  Repurchase Agreements  U.S. Agency Mortgage Backed Securities Full Faith  U.S. Agency Securities	897,860		25,363,213	
Commercial Paper \$  Corporate Asset Backed Securities  Corporate Mortgage Backed Securities  Corporate Notes  Money Market Mutual Funds  Municipal Bonds  Repurchase Agreements  U.S. Agency Mortgage Backed Securities Full Faith  U.S. Agency Securities	530,819	\$	41,194,482	
Commercial Paper \$  Corporate Asset Backed Securities  Corporate Mortgage Backed Securities  Corporate Notes  Money Market Mutual Funds  Municipal Bonds  Repurchase Agreements  U.S. Agency Mortgage Backed Securities  U.S. Agency Mortgage Backed Securities Full Faith  U.S. Agency Securities				
Corporate Asset Backed Securities Corporate Mortgage Backed Securities Corporate Notes Money Market Mutual Funds Municipal Bonds Repurchase Agreements U.S. Agency Mortgage Backed Securities U.S. Agency Mortgage Backed Securities Full Faith U.S. Agency Securities	291,185	\$	699,807	
Corporate Notes  Money Market Mutual Funds  Municipal Bonds  Repurchase Agreements  U.S. Agency Mortgage Backed Securities  U.S. Agency Mortgage Backed Securities Full Faith  U.S. Agency Securities	22,596	•	54,305	
Money Market Mutual Funds Municipal Bonds Repurchase Agreements U.S. Agency Mortgage Backed Securities U.S. Agency Mortgage Backed Securities Full Faith U.S. Agency Securities	13,769		33,092	
Money Market Mutual Funds Municipal Bonds Repurchase Agreements U.S. Agency Mortgage Backed Securities U.S. Agency Mortgage Backed Securities Full Faith U.S. Agency Securities	474,241		1,139,745	
Municipal Bonds Repurchase Agreements U.S. Agency Mortgage Backed Securities U.S. Agency Mortgage Backed Securities Full Faith U.S. Agency Securities	124,529		124,529	
Repurchase Agreements U.S. Agency Mortgage Backed Securities U.S. Agency Mortgage Backed Securities Full Faith U.S. Agency Securities	2,954		7,100	
U.S. Agency Mortgage Backed Securities U.S. Agency Mortgage Backed Securities Full Faith U.S. Agency Securities	45		45	
U.S. Agency Mortgage Backed Securities Full Faith U.S. Agency Securities	150,207		360,992	
U.S. Agency Securities	111,599		268,206	
	29,292		70,398	
	124,232		298,566	
	407,692		4,772,380	
· ————	752,341	\$	7,829,165	

Pool/Fund Name and Number	<u> </u>	Cost		Fair Value
Penitentiaries Land Earnings - Fund P108				
Commercial Paper	\$	974,145	\$	2,282,824
Corporate Asset Backed Securities		75,594		177,148
Corporate Mortgage Backed Securities		46,064		107,947
Corporate Notes		1,586,547		3,717,935
Money Market Mutual Funds		416,604		416,604
Municipal Bonds		9,883		23,160
Repurchase Agreements		151		151
U.S. Agency Mortgage Backed Securities		502,508		1,177,584
U.S. Agency Mortgage Backed Securities Full Faith		373,348		874,908
U.S. Agency Securities		97,996		229,644
U.S. Treasury Securities		415,610		973,945
Equities		4,527,465		15,720,522
Total Fund	\$	9,025,915	\$	25,702,372
	<u></u>	-,,-	<u></u>	-, -, -
Permanent Common School Land Earnings - Fund P109				
Commercial Paper	\$	270,699,340	\$	621,689,449
Corporate Asset Backed Securities		21,006,353		48,243,295
Corporate Mortgage Backed Securities		12,800,503		29,397,699
Corporate Notes		440,876,071		1,012,518,179
Money Market Mutual Funds		115,767,633		115,767,633
Municipal Bonds		2,746,290		6,307,141
Repurchase Agreements		41,872		41,872
U.S. Agency Mortgage Backed Securities		139,638,919		320,695,435
U.S. Agency Mortgage Backed Securities Full Faith		103,747,339		238,266,652
U.S. Agency Securities		27,231,395		62,539,757
U.S. Treasury Securities		115,491,285		265,237,858
Equities		1,269,895,922		4,357,693,506
Total Fund	\$	2,519,942,922	\$	7,078,398,476
School for Deaf & Blind Land Earnings - Fund P110				
Commercial Paper	\$	382,162	\$	931,430
Corporate Asset Backed Securities		29,656		72,279
Corporate Mortgage Backed Securities		18,071		44,044
Corporate Notes		622,410		1,516,979
Money Market Mutual Funds		163,436		163,436
Municipal Bonds		3,877		9,450
Repurchase Agreements		59		59
U.S. Agency Mortgage Backed Securities		197,136		480,474
U.S. Agency Mortgage Backed Securities Full Faith		146,466		356,977
U.S. Agency Securities		38,444		93,699
U.S. Treasury Securities		163,046		397,386
Equities		1,651,714		5,758,969
Total Fund	\$	3,416,477	\$	9,825,182
Total Lunu	<del>-</del>	3,710,477	<u>ب</u>	J,02J,10Z

Pool/Fund Name and Number	Cost	Fair Value
School of Mines Land Earnings - Fund P111		
Commercial Paper	\$ 613,882	\$ 1,595,612
Corporate Asset Backed Securities	47,637	123,820
Corporate Mortgage Backed Securities	29,029	75,451
Corporate Notes	999,803	2,598,703
Money Market Mutual Funds	262,534	262,534
Municipal Bonds	6,228	16,188
Repurchase Agreements	95	95
U.S. Agency Mortgage Backed Securities	316,668	823,089
U.S. Agency Mortgage Backed Securities Full Faith	235,275	611,529
U.S. Agency Securities	61,754	160,513
U.S. Treasury Securities	261,907	680,753
Equities	2,786,781	10,925,318
Total Fund	\$ 5,621,593	\$ 17,873,605
State Charitable Land Earnings - Fund P112		
Commercial Paper	\$ 9,532,151	\$ 19,847,120
Corporate Asset Backed Securities	739,698	1,540,143
Corporate Mortgage Backed Securities	450,745	938,507
Corporate Notes	15,524,594	32,324,129
Money Market Mutual Funds	4,076,532	4,076,532
Municipal Bonds	96,705	201,352
Repurchase Agreements	1,474	1,474
U.S. Agency Mortgage Backed Securities	4,917,113	10,238,039
U.S. Agency Mortgage Backed Securities Full Faith	3,653,261	7,606,542
U.S. Agency Securities	958,901	1,996,550
U.S. Treasury Securities	4,066,801	8,467,584
Equities	50,111,385	142,812,307
Total Fund	\$ 94,129,360	\$ 230,050,279
University Fund Land Earnings - Fund P113		
Commercial Paper	\$ 1,685,077	\$ 3,682,934
Corporate Asset Backed Securities	130,762	285,797
Corporate Mortgage Backed Securities	79,682	174,154
Corporate Notes	2,744,410	5,998,232
Money Market Mutual Funds	720,642	720,642
Municipal Bonds	17,095	37,364
Repurchase Agreements	261	261
U.S. Agency Mortgage Backed Securities	869,239	1,899,823
U.S. Agency Mortgage Backed Securities Full Faith	645,817	1,411,509
U.S. Agency Securities	169,513	370,490
U.S. Treasury Securities	718,922	1,571,289
Equities	8,984,507	25,148,688
Total Fund	\$ 16,765,927	\$ 41,301,183

ame of Pool/Fund and Number		Cost		Fair Value		
U of A Land Earnings 1881 - Fe	und P114					
Commercial Paper		\$	5,070,426	\$	11,289,539	
Corporate Asset Backed Secur	ities		393,467		876,072	
Corporate Mortgage Backed S	ecurities		239,764		533,846	
Corporate Notes			8,257,979		18,386,775	
Money Market Mutual Funds			2,168,425		2,168,425	
Municipal Bonds			51,440		114,534	
Repurchase Agreements			784		784	
U.S. Agency Mortgage Backed	Securities		2,615,554		5,823,653	
U.S. Agency Mortgage Backed	Securities Full Faith		1,943,275		4,326,792	
U.S. Agency Securities			510,067		1,135,688	
U.S. Treasury Securities			2,163,249		4,816,574	
Equities			25,751,122		77,273,990	
	Total Fund	\$	49,165,552	\$	126,746,672	
Game & Fish - Fund A101						
Corporate Notes		\$	415,823	\$	572,053	
Money Market Mutual Funds		*	104,177	*	104,177	
Equities			780,000		995,292	
-4	Total Fund	\$	1,300,000	\$	1,671,522	
Budget Stabilization - Fund A	102 *					
Corporate Notes	102	\$	3,032,703	\$	4,007,638	
Money Market Mutual Funds		Ą	759,785	Ą	759,785	
Equities			5,688,731		7,135,490	
Equities	Total Fund	\$	9,481,219	\$	11,902,913	
Early Childhood - Fund A103 Corporate Notes		\$	2,398,982	\$	2,604,099	
Money Market Mutual Funds		T	601,018	•	601,018	
Equities			4,500,000		4,504,610	
•	Total Fund	\$	7,500,000	\$	7,709,727	

Name of Pool/Fund and Number	Cost	Fair Value
GRAND TOTAL - ALL POOLS AND FUNDS		
Commercial Paper	\$ 4,279,340,726	\$ 4,656,456,964
Corporate Asset Backed Securities	291,578,859	322,112,275
Corporate Mortgage Backed Securities	26,915,294	44,713,428
Corporate Notes	3,939,380,725	4,544,625,918
FDIC Certificates of Deposit	100,053,621	100,053,621
Money Market Mutual Funds	1,912,973,070	1,912,966,314
Municipal Bonds	314,542,939	318,738,817
Repurchase Agreements	4,507,670,867	4,507,670,867
U.S. Agency Asset Backed Securities Full Faith	7,322,919	7,210,895
U.S. Agency Mortgage Backed Securities	395,888,822	594,769,594
U.S. Agency Mortgage Backed Securities Full Faith	327,344,304	477,250,262
U.S. Agency Securities	665,539,248	702,968,518
U.S. Agency Securities Full Faith	141,425,043	141,576,343
U.S. Treasury Securities	2,862,138,267	3,023,265,459
Equities	1,392,157,793	4,705,487,765
Total Investments	\$ 21,164,272,497	\$ 26,059,867,040

<sup>\*</sup> Funds held in the Budget Stabilization - Fund A102 represent only a portion of the total Budget Stabilization Fund. A majority of the Fund is held in State Operating - Pool 10.

## SUMMARY OF CASH ON DEPOSIT

WITH TREASURER

ABA 1000 GENERAL FUND 1,860 ADA 1000 GENERAL FUND (1,961,79 AEA 1000 GENERAL FUND (1,961,79 AEA 1000 GENERAL FUND (1,761,79 AGA 1000 GENERAL FUND (7,761,79 AGA 1000 GENERAL FUND (1,49,451,451,451,451,451,451,451,451,451,451	
ABA 1000 GENERAL FUND 1,961,79 ADA 1000 GENERAL FUND (1,961,79 AEA 1000 GENERAL FUND (1,961,79 AFA 1000 GENERAL FUND (75 AGA 1000 GENERAL FUND (149,45 AGA 1000 GENERAL FUND (149,45 AHA 1000 GENERAL FUND (43,90 AHA 1000 GENERAL FUND (80 AMA 1000 GENERAL FUND (80 ANA 1000 GENERAL FUND (2,307,54 AUA 1000 GENERAL FUND (137,93 BAA 1000 GENERAL FUND (137,93 BBA 1000 GENERAL FUND (137,93 BHA 1000 GENERAL FUND (146,98 BNA 1000 GENERAL FUND (146,98 BNA 1000 GENERAL FUND (146,98 CAA 1000 GENERAL FUND (5,53 CBA 1000 GENERAL FUND (5,53 CCA 1000 GENERAL FUND (33 CCA 1000 GENERAL FUND (33 CCA 1000 GENERAL FUND (33 CCA 1000 GENERAL FUND (35,82 CCA 1000 GENERAL FUND (33 CCA 1000 GENERAL FUND (35,82	alance
ADA 1000 GENERAL FUND (1,961,763 AEA 1000 GENERAL FUND (1,961,763 AFA 1000 GENERAL FUND (75 AGA 1000 GENERAL FUND (149,45 AGA 1000 GENERAL FUND (149,45 AHA 1000 GENERAL FUND (43,90 AMA 1000 GENERAL FUND (80 ANA 1000 GENERAL FUND (2,307,54 AUA 1000 GENERAL FUND (137,93 BAA 1000 GENERAL FUND (137,93 BBA 1000 GENERAL FUND (3,304 BBA 1000 GENERAL FUND (1,49 BNA 1000 GENERAL FUND (1,59 BNA 1000 G	4,668.90
AEA 1000 GENERAL FUND (149,45) AGA 1000 GENERAL FUND (149,45) AGA 1000 GENERAL FUND (149,45) AHA 1000 GENERAL FUND (43,90) AHA 1000 GENERAL FUND (43,90) AMA 1000 GENERAL FUND (2,307,54) ANA 1000 GENERAL FUND (137,93) BAA 1000 GENERAL FUND (137,93) BAA 1000 GENERAL FUND (137,93) BBA 1000 GENERAL FUND (33,84) BBA 1000 GENERAL FUND (33,84) BHA 1000 GENERAL FUND (34,83) BHA 1000 GENERAL FUND (146,98) CAA 1000 GENERAL FUND (5,53) CBA 1000 GENERAL FUND (5,53) CCA 1000 GENERAL FUND (33,64) CCA 1000 GENERAL FUND (35,64)	8,210.28
AFA 1000 GENERAL FUND (75) AGA 1000 GENERAL FUND (149,45) AGA 1000 GENERAL FUND (149,45) AHA 1000 GENERAL FUND (43,90) AHA 1000 GENERAL FUND (80) AMA 1000 GENERAL FUND (2,307,54) ANA 1000 GENERAL FUND (137,93) BAA 1000 GENERAL FUND (137,93) BAA 1000 GENERAL FUND (137,93) BBA 1000 GENERAL FUND (33,33) BHA 1000 GENERAL FUND (33,33) BHA 1000 GENERAL FUND (146,98) CAA 1000 GENERAL FUND (146,98) CAA 1000 GENERAL FUND (5,53) CBA 1000 GENERAL FUND (5,53) CCA 1000 GENERAL FUND (33,63)	0,703.25)
AGA 1000 GENERAL FUND (149,45) AHA 1000 GENERAL FUND (43,90) AHA 1000 GENERAL FUND (43,90) AMA 1000 GENERAL FUND (80) ANA 1000 GENERAL FUND (2,307,54) ASA 1000 GENERAL FUND (2,307,54) AUA 1000 GENERAL FUND (137,93) BAA 1000 GENERAL FUND 12 BBA 1000 GENERAL FUND 33 BHA 1000 GENERAL FUND 33 BHA 1000 GENERAL FUND 1,49 BNA 1000 GENERAL FUND (146,98) CAA 1000 GENERAL FUND (146,98) CAA 1000 GENERAL FUND (5,53) CBA 1000 GENERAL FUND (5,53) CBA 1000 GENERAL FUND (33,13) CCA 1000 GENERAL FUND (33,13)	3,209.74)
AHA 1000 GENERAL FUND (43,90) AHA 1000 GENERAL FUND (80) AMA 1000 GENERAL FUND (2,307,54) ANA 1000 GENERAL FUND (2,307,54) AUA 1000 GENERAL FUND (137,93) BAA 1000 GENERAL FUND 12 BBA 1000 GENERAL FUND 33 BHA 1000 GENERAL FUND 33 BHA 1000 GENERAL FUND 1,49 BNA 1000 GENERAL FUND (146,98) CAA 1000 GENERAL FUND (5,53) CBA 1000 GENERAL FUND (5,53) CBA 1000 GENERAL FUND (3,31) CCA 1000 GENERAL FUND (3,31)	(51.16)
AHA 1000 GENERAL FUND (43,900 AMA 1000 GENERAL FUND (800 ANA 1000 GENERAL FUND 12 ASA 1000 GENERAL FUND (2,307,540 AUA 1000 GENERAL FUND (137,900 BAA 1000 GENERAL FUND 12 BBA 1000 GENERAL FUND 12 BBA 1000 GENERAL FUND 14,400 BNA 1000 GENERAL FUND 14,400 BNA 1000 GENERAL FUND 14,400 BNA 1000 GENERAL FUND (146,900 CAA 1000 GENERAL FUND (146,900 CAA 1000 GENERAL FUND 10,553 CBA 1000 GENERAL FUND 10,553 CBA 1000 GENERAL FUND 10,553 CCA 10,553 CCA 1000 GENERAL FUND 10,553 CCA 10,	9,789.17)
AMA 1000 GENERAL FUND (800 ANA 1000 GENERAL FUND 12 ASA 1000 GENERAL FUND (2,307,540 AUA 1000 GENERAL FUND (137,930 BAA 1000 GENERAL FUND 12 BBA 1000 GENERAL FUND 333 BHA 1000 GENERAL FUND 1,490 BNA 1000 GENERAL FUND 4,333 BRA 1000 GENERAL FUND (146,980 CAA 1000 GENERAL FUND (5,530 CBA 1000 GENERAL FUND 2,460 CCA 1000 GENERAL FUND 63,130 CCA 1000 GENERAL FUND 77,320 CCA 1000 GENERAL FUND 333	(27.15)
ANA 1000 GENERAL FUND 12 ASA 1000 GENERAL FUND (2,307,54 AUA 1000 GENERAL FUND (137,93 BAA 1000 GENERAL FUND 12 BBA 1000 GENERAL FUND 33 BHA 1000 GENERAL FUND 1,49 BNA 1000 GENERAL FUND 4,33 BRA 1000 GENERAL FUND (146,98 CAA 1000 GENERAL FUND (5,53 CBA 1000 GENERAL FUND 2,46 CCA 1000 GENERAL FUND 63,13 CCA 1000 GENERAL FUND 77,32 CCA 1000 GENERAL FUND 33	2,882.52)
AUA 1000 GENERAL FUND (137,93) BAA 1000 GENERAL FUND 12 BBA 1000 GENERAL FUND 33 BHA 1000 GENERAL FUND 1,49 BNA 1000 GENERAL FUND 4,33 BRA 1000 GENERAL FUND (146,98) CAA 1000 GENERAL FUND (5,53) CBA 1000 GENERAL FUND 2,46 CCA 1000 GENERAL FUND 63,13 CCA 1000 GENERAL FUND 77,32 CEA 1000 GENERAL FUND 33 CHA 1000 GENERAL FUND (35,82)	9,574.48
BAA       1000       GENERAL FUND       12         BBA       1000       GENERAL FUND       33         BHA       1000       GENERAL FUND       1,49         BNA       1000       GENERAL FUND       (146,98         BRA       1000       GENERAL FUND       (5,53         CBA       1000       GENERAL FUND       2,46         CCA       1000       GENERAL FUND       63,13         CCA       1000       GENERAL FUND       77,32         CEA       1000       GENERAL FUND       33         CHA       1000       GENERAL FUND       (35,82	8,531.00)
BBA         1000         GENERAL FUND         33           BHA         1000         GENERAL FUND         1,49           BNA         1000         GENERAL FUND         4,33           BRA         1000         GENERAL FUND         (146,98           CAA         1000         GENERAL FUND         2,46           CBA         1000         GENERAL FUND         63,13           CCA         1000         GENERAL FUND         77,32           CCA         1000         GENERAL FUND         33           CHA         1000         GENERAL FUND         (35,82	6,453.21)
BHA       1000       GENERAL FUND       1,49         BNA       1000       GENERAL FUND       4,33         BRA       1000       GENERAL FUND       (146,98         CAA       1000       GENERAL FUND       (5,53         CBA       1000       GENERAL FUND       2,46         CCA       1000       GENERAL FUND       63,13         CCA       1000       GENERAL FUND       77,32         CEA       1000       GENERAL FUND       33         CHA       1000       GENERAL FUND       (35,82	1,239.08
BNA       1000       GENERAL FUND       4,33         BRA       1000       GENERAL FUND       (146,98         CAA       1000       GENERAL FUND       (5,53         CBA       1000       GENERAL FUND       2,46         CCA       1000       GENERAL FUND       63,13         CCA       1000       GENERAL FUND       77,32         CEA       1000       GENERAL FUND       33         CHA       1000       GENERAL FUND       (35,82	4,436.90 5,710.00
CAA       1000       GENERAL FUND       (5,53         CBA       1000       GENERAL FUND       2,46         CCA       1000       GENERAL FUND       63,13         CCA       1000       GENERAL FUND       77,32         CEA       1000       GENERAL FUND       33         CHA       1000       GENERAL FUND       (35,82	2,658.91
CBA         1000         GENERAL FUND         2,46           CCA         1000         GENERAL FUND         63,13           CCA         1000         GENERAL FUND         77,32           CEA         1000         GENERAL FUND         33           CHA         1000         GENERAL FUND         (35,82	2,117.12)
CCA         1000         GENERAL FUND         63,13           CCA         1000         GENERAL FUND         77,32           CEA         1000         GENERAL FUND         33           CHA         1000         GENERAL FUND         (35,82	0,862.44)
CCA         1000         GENERAL FUND         77,32           CEA         1000         GENERAL FUND         33           CHA         1000         GENERAL FUND         (35,82	8,464.07
CEA         1000         GENERAL FUND         33           CHA         1000         GENERAL FUND         (35,82	7,692.14
CHA 1000 GENERAL FUND (35,82	1,444.80
CHA 1000 GENERAL FUND (2.241.02	3,337.10)
	4,853.87)
	3,787.47)
•	(7,601.92) (1,628.35)
	9,832.75)
	4,880.96)
	5,424.11
	8,991.56)
•	9,464.33) 6,556.60)
(***,=*	4,133.38
	0,752.29
DTA 1000 GENERAL FUND (2,13	4,677.58)
	2,252.60
EBA 1000 GENERAL FUND (6,65 EDA 1000 GENERAL FUND (31,113,96	0,467.55)
(*, *, *, *, *, *, *, *, *, *, *, *, *, *	1,742.09)
(-,	8,244.92)
EVA 1000 GENERAL FUND 2,07	0,182.70
	2,704.25
	0,137.09)
(10)	(2,939.94) (6,228.35)
HCA 1000 GENERAL FUND (11,121,04	,
	0,861.57)
	1,865.52
•	5,430.64)
	4,849.17) 9,805.78)
(100,10	3,651.86)
·	0,000.00)
•	7,154.28)
	4,720.92
	7,712.12 7,800.00
	7,800.00 4,016.00
	4,366.49
ICA 1000 GENERAL FUND 1,06	6,855.99
	(2,807.68)
	0,632.90
· ·	(7,878.75) (1,475.23)
	(1,473.23) (0,858.19)
	9,192.20

	AGY		
AGY	FUND	TITLE	<b>Ending Balance</b>
MAA	1000	GENERAL FUND	(79,530,041.08)
MEA MIA	1000 1000	GENERAL FUND GENERAL FUND	5,575,798.58 (7,926,651.23)
MTA	1000	GENERAL FUND	411,167.91
NAA	1000	GENERAL FUND	(784,858,875.68)
NBA	1000	GENERAL FUND	277,948.85
NCA NSA	1000 1000	GENERAL FUND GENERAL FUND	343,425.28 (924,084.08)
OBA	1000	GENERAL FUND	202,174.45
OSA	1000	GENERAL FUND	650,515.92
OTA PBA	1000 1000	GENERAL FUND	182,768.00
PEA	1000	GENERAL FUND GENERAL FUND	479.53 (10,377,588.01)
PHA	1000	GENERAL FUND	(5,949,442.41)
PIA	1000	GENERAL FUND	4,880,063.99
PMA	1000	GENERAL FUND	3,461,777.99
POA PPA	1000 1000	GENERAL FUND GENERAL FUND	126,380.93 (6,715,795.83)
PRA	1000	GENERAL FUND	(498,088.18)
PSA	1000	GENERAL FUND	(633,337,504.92)
PTA	1000	GENERAL FUND	520,612.85
PVA RBA	1000 1000	GENERAL FUND GENERAL FUND	345,328.34
RDA	1000	GENERAL FUND	256,956.68 (4,203,926.35)
REA	1000	GENERAL FUND	10,187,703.01
RGA	1000	GENERAL FUND	8,248,061.29
RSA	1000	GENERAL FUND	(1,023,000,000.00)
RVA RVA	1000 1000	GENERAL FUND GENERAL FUND	(614,513.08) 66,403,678,686.95
SDA	1000	GENERAL FUND	(155,908,864.88)
SFA	1000	GENERAL FUND	(1,664,768,730.92)
SNA	1000	GENERAL FUND	(66,516,741.75)
SPA STA	1000 1000	GENERAL FUND	(712,899,495.49)
SYA	1000	GENERAL FUND GENERAL FUND	(107,056,616.45) 483,649.88
TEA	1000	GENERAL FUND	2,549,187.06
TOA	1000	GENERAL FUND	(53,842,486.49)
TRA	1000 1000	GENERAL FUND	1,011,685,923.34
TXA UAA	1000	GENERAL FUND GENERAL FUND	(1,919,536.69) (1,953,832,136.54)
VSA	1000	GENERAL FUND	(61,413,248.22)
VTA	1000	GENERAL FUND	530,944.53
WCA	1000	GENERAL FUND	(91,039,458.43)
AAA AAA	2601 2602	CREDIT CARD ADM CREDIT CARD DIS	1,120,509.64
AAA	5005	CERT OF PARTICI	158,008.70 6,906,011.10
ABA	2001	BRD OF ACCOUNTA	3,065,727.33
ABA	2600	CREDIT CARD CLE	(480.15)
ADA ADA	1107 1600	PERSONNEL DIVIS	3,826,984.24
ADA ADA	2000	CAPITAL OUTLAY FED GRANTS	44,929,146.12 153,882.83
ADA	2025	ADOA DONATIONS	2,852.06
ADA	2088	CORRECTIONS	(74,125,227.80)
ADA	2152	INFORMATION TEC	5,747,489.67
ADA ADA	2176 2177	DOA 911 EMERG T TEXT TO 911	14,950,121.27 1,090,658.55
ADA	2226	AIR QUALITY	2,151,871.92
ADA	2261	STEMPLOYEE RIDE	883,658.55
ADA	2338	STMONUMENT AND	237,520.97
ada Ada	2453 2500	STTRAFFIC AND P	4,131.95
ADA ADA	2500 2503	INTERAGY SVC AG ADOA SPECIAL EV	3,409,143.38 16,403.37
ADA	2531	STWEB PORTAL	9,245,888.54
ADA	2566	AUTOMATION PROJ	4,502,609.15
ADA	2599	TRANSPARENCY WE	37,908.49
ADA ADA	2600 3015	CREDIT CARD CLE SPECIAL EMPLOYE	776.76 57,362,511.55
ADA	3035	ERE BENEFITS AD	2,223,706.20
			_,,, 00.20

	AGY		
AGY	FUND	TITLE	Ending Balance
ADA	3127	LEGIS-EXEC-JUDI	3,732,399.68
ADA ADA	3211 3917	CAPITOL MALL	449,260.60
ADA	4204	VW MITIGA TRUST MOTOR POOL REVO	119,746.09 2,830,404.34
ADA	4208	SPECIAL SVCS	237,837.14
ADA	4213	CO-OP ST PURCH	4,868,734.56
ADA	4214	SURPLUS PROPERT	2,296,340.37
ADA	4215	SURPLUS PROPERT	8,799.49
ADA	4216	RISK MANAGEMENT	103,778,462.38
ADA ADA	4219 4220	CONSTRUCTION IN AFIS COLLECTION	19,752,899.61 2,225,408.08
ADA	4230	AUTOMATION OPER	10,747,758.75
ADA	4231	TELECOMMUNICATI	1,214,169.55
AFA	1107	PERSONNEL	72,959.18
AGA	2000	FEDERAL FUND	1,249,417.80
AGA	2130	ARRF-OPERATING	7,006,294.43
AGA AGA	2131 2132	ARRF-PASS THRU ARRF-CASES	20,009,444.20 1,213,336.05
AGA	2361	APAAC	115,453.64
AGA	2362	CJEF	942,745.95
AGA	2500	IGA	1,743,089.12
AGA	2540	CFA FUND	100,000.02
AGA	2573	#MULTIVALUE	6,775,525.81
AGA AGA	2574 2657	CRRRF-REMEDIATE	13,006,476.12
AGA	3102	ISA-OPERATING AG TRUST FUND	2,167,577.56 40,980.02
AGA	3181	COTF-OPERATING	4,066,520.77
AGA	3182	COTF-PASS THRU	2,933,920.31
AGA	3211	CERF-OPERATING	5,514,735.36
AGA	3212	CERF-PASS THRU	76,852.47
AGA	3213	CERF-SUSPENSE	858,372.33
AGA AGA	3217 4216	ICAC RISK MANAGEMENT	2,144,191.93 578,988.61
AGA	4240	LSCAF	780,991.78
AGA	5361	MOTOR CARRIER	46,303.40
AGA	6211	CPFRF	40,561,159.71
AGA	6212	CPFRF-RESTRICT	978,817.19
AGA	6311 7361	ANTITRUST	1,958,926.38
AGA AGA	7511	CRIM CASE PROC VICTIMS RIGHTS	179,563.40 1,224,582.23
AGA	9001	INDIRECT COST	7,026,100.55
AGA	9006	PRV SUSPENSE FD	18,415,043.44
AHA	1239	AGRICULTURAL CO	19,258.68
AHA	2000	FED GRANTS	4,066.56
AHA	2012	COMMERCIAL FEED	859,097.18
AHA AHA	2022 2050	STEGG INSPECTIO PEST MANAGEMENT	824,741.36 2,356,368.38
AHA	2051	PESTICIDE	1,169,145.54
AHA	2054	DANGEROUS PLANT	75,272.22
AHA	2064	SEED LAW	302,582.89
AHA	2065	LIVESTOCK CUSTO	143,448.85
AHA AHA	2081 2083	FERTILIZER MATE	967,720.69
AHA AHA	2083	BEEF COUNCIL AZ FED-STINSPEC	95,520.13 8,657,600.48
AHA	2138	NUCLEAR EMERGEN	104,649.35
AHA	2201	AZ GRAIN RESEAR	85,585.10
AHA	2226	AIR QUALITY	12,537.72
AHA	2259	ICEBERG LETTUCE	42,357.73
AHA	2260	CITRUS FRUIT AN	181,774.39
AHA AHA	2297 2298	AQUACULTURE	48,999.15 13,628,28
AHA	2299	AZ PROTECTED NA AZ CITRUS	13,628.28 481.47
AHA	2368	LEAFY GREEN MAR	225,361.67
AHA	2372	INDUSTRIAL HEMP	811,353.36
AHA	2378	LIVESTOCK AND C	242,926.87
AHA	2436	AGRICULTURE ADM	69,675.41
AHA AHA	2458 2489	COMMODITY PROMO EQUINE INSPECTI	22,593.75 782.20
AHA.	Z <del>4</del> 03	EQUINE INSPECTI	182.20

	AGY		
AGY	FUND	TITLE	<b>Ending Balance</b>
AHA	2600	CREDIT CARD CLE	0.58
AHA AHA	2975 3011	CORONA-V RELIEF	0.28
AHA	9000	AGRICULTURE: DE IND COST RECOVE	1,010,631.88 356,410.12
AMA	2397	COMM OF AFRICAN	7,368.87
ANA	2159	FINGERPRINT	198.00
ANA	2412	ACUPUNCTURE BRD	95,676.05
AUA	2110	AZ WBF - AUA	30,039.49
AUA	2242	AUDIT SVCS REVO	2,104,191.54
BAA	2583	ATHLETIC TRAINI	254,790.84
BBA BFA	2007	BRD OF BARBERS	703,642.30
BHA	2435 2256	BRD OF FINGERPR BRD OF BEHAVIOR	1,414,569.45
BNA	2000	FED GRANTS	4,219,148.22 2,421.91
BNA	2025	DONATIONS GIFTS	24,528.48
BNA	2044	NURSING BRD	8,401,005.61
BNA	2159	FINGERPRINT	20,165.75
BNA	2600	CREDIT CARD CLE	848,953.01
BRA	3131	A&M COLLEGE LAN	0.83
BRA	3132	MILIT INST LAND	0.47
BRA BRA	3134 3136	UNIV LAND EARNI NORML SCHL LAND	0.44
BRA	4300	AZ TCHR ACAD	0.57 15,048,023.15
CAA	1237	AZ JOB TRAINING	15,428,233.19
CAA	2547	AZ COMMERCE AUT	498,402.55
CAA	2548	AZ COMPETES	58,129,706.85
CBA	2017	BRD OF COSMETOL	12,558,442.91
CCA	2000	FED GRANTS	6,201,613.65
CCA	2076	UTILITY SITTING	853.92
CCA CCA	2172 2175	UTI REGUL REVLV RUCO ASSESSMT R	15,158,738.10
CCA	2264	SECURITY REGULA	1,018,921.18 21,034,652.49
CCA	2321	UTILITY SURETY	20.00
CCA	2333	PUBLIC ACCESS	4,263,724.02
CCA	2334	MONEY ON DEMAND	524,934.03
CCA	2404	SECURITIES-INVE	1,899,823.78
CCA	2500	ISA AND IGA	6,453.95
CCA CCA	2566 2600	AUTOMATION PROJ	25.30
CCA	3043	CREDIT CARD CLE AZ ARTS TRUST	282,329.16 145,514.55
CCA	3180	CRT ORD TRUST A	3,328,951.16
CCA	3888	OEOO 3888	182,280.12
CDA	2000	FED GRANT	295,416.66
CDA	2542	PROGRAM ACCOUNT	260,350,915.88
CDA	2543	ADMIN COSTS ACC	60,389,736.44
CDA	2544	PRIVATE GIFTS A	517,854.23
CDA CEA	2545 2010	OTHR GRANT MONI BRD OF CHIROPRA	224,689.60 533,672.79
CHA	2000	FED GRANTS	38,826,367.46
CHA	2025	CHA DONATIONS	31,190.46
CHA	2162	ABUSE PREV	1,317,036.53
CHA	2173	FAM TRAINING	17,685.75
CHA	2192	CHILD PASSNG RE	35,753.67
CHA	2449	EMPLOYEE RECOGN	1,973.71
CHA	2500	DCS AGRMNT FUND	5,527,768.14
CHA CHA	2566 3152	AUTOMATION PROJ ECON SECURITY C	1,266,651.00
CHA	4216	RISK MANAGEMENT	11,051,097.49 1,807,476.74
CLA	4001	COLISEUM	3,088,297.73
CNA	2346	CONST ETHICS-80	403,008.87
CNA	2347	CONST ETHICS-20	255,694.61
COA	2246	JUDICIAL COLLEC	304,312.36
COA	2539	COA COLLECTION	413,493.82
CRA	2013	COTTON RESEARCH	8,714,838.02
CSA CSA	2025 2319	DONATIONS CHARTE AZ ONLIN	5,491.14
CSA	2568	CHARTR AZ ONLIN NEW CHARTR APPL	58,900.00 167,500.00
CTA	2246	JUDICIAL COLLEC	24,489.79
·		302.2	21,700.10

	AGY		
AGY	FUND	TITLE	Ending Balance
DCA	2000	FED GRANTS	847,693.11
DCA DCA	2088 2107	CORRECTIONS ST CORRECTL EDU	(700,141,594.64) 1,060,186.31
DCA	2204	DOC ALCOHOL ABU	1,397,984.36
DCA	2379	TRANSITION PROG	6,204,957.27
DCA	2395	COMMNTY CORRECT	525,509.94
DCA	2428	PRISONER SPENDA	16,678,450.23
DCA DCA	2449 2500	EMPLOYEE RECOGN	78,337.14
DCA	2504	ISA PRISON CONSTRCT	5,308,012.73 17,207,536.56
DCA	2505	INMATE STORE PR	9,028,435.32
DCA	2515	ST DOC REVLV-TR	5,189,634.40
DCA	2551	DOC BUILDG RENW	4,140,108.53
DCA	3140	PENITENTIARY LA	5,576,776.48
DCA DCA	3141 3147	ST CHAR LAND EA DOC DONATIONS	3,646,633.81
DCA	3187	DOC SPECIAL SVC	6,109.00 10,681,861.95
DCA	4002	AZ CORRCTNL REV	11,685,714.57
DCA	4216	RISK MANAGEMENT	163,050.03
DCA	9000	IND COST RECOVE	1,234,832.28
DEA	2000	FED GRANTS	58,166,964.07
DEA DEA	2019 2066	DDC TRUST FD	34,356.44
DEA	2000	DES SPECIAL ADM DES - CSE ADMIN	5,357,281.09 5,871,100.18
DEA	2093	MENTAL RETARDAT	533,376.13
DEA	2160	DOMESTIC VIOLEN	2,066,589.78
DEA	2217	PUBLIC ASSIST C	444,965.96
DEA	2224	LTC SYSTEM	218,667,759.89
DEA	2335	SPINAL HEAD INJ	709,494.33
DEA DEA	2347 2348	F CAREGIVER NEIGHB HELPING	882,342.34 66,194.42
DEA	2449	EMPLOYEE RECOGN	2,230.10
DEA	2500	INTERAGY SVC AG	56,724.24
DEA	2975	CRF	378,784,651.42
DEA	3145	ECON SEC DONATI	66,703.93
DEA DEA	3146	DD CLIENT INVES	1,571,595.23
DEA	3152 3193	ECON SECURITY C REV FR STOR LOC	3,958.70 3,035,687.84
DEA	3240	CRISIS SAFETY	478,743.00
DFA	2025	PRIVATE GRANT	6,599.76
DFA	2047	TELECM FOR DEAF	10,131,492.47
DJA	2000	FED GRANTS	64,549.94
DJA DJA	2025 2281	DONATIONS	1,107.94
DJA	2323	JUV CORR CJEF D JUV EDUCATION	926,352.99 221,946.56
DJA	2449	EMPLOYEE RECOGN	1,277.00
DJA	2476	JUV RESTITUTION	107,777.87
DJA	2487	ST ED SYS FOR C	407,205.14
DJA	3007	LCS FUND	118,739.51
DJA DJA	3024 3029	DEPT OF JUV COR ENDOWMNT LAND E	34,009.72 3,753,125.07
DJA	9000	IND COST RECOVE	206,608.64
DOA	2046	BRD OF DISPENSI	363,817.78
DTA	2005	STAVIATION	75,767,549.29
DTA	2029	RARF	519,082,204.67
DTA	2030	HWY	803,836,314.94
DTA DTA	2031 2044	AHM	4,409,988.55
DTA	2071	HWY DAMAGE RCVY EQR	276,457.01 2,910,611.22
DTA	2097	#MULTIVALUE	1,800,250.35
DTA	2108	SEF	1,542,796.34
DTA	2150	ABAND VHCL ADMI	285,102.20
DTA	2208	IGNTN INTLK DEV	93,909.40
DTA DTA	2226 2244	AQF	267,001.45
DTA	22 <del>44</del> 2266	ESP CSH	3,677,714.63 1,371,433.89
DTA	2272	VIT	1,291,352.36
DTA	2285	LIE	7,154,157.57

	AGY		
AGY	FUND	TITLE	Ending Balance
DTA	2380	MCS	504.47
DTA DTA	2414 2417	SLA HLP	75,149.31 1,223,510.53
DTA	2449	ERP	20,214.39
DTA	2463	GAN	3,505,091.92
DTA	2500	INTERAGY SVC AG	912,102.68
DTA	2566	AUTOMATION PROJ	4,273.75
DTA DTA	2609 2650	MVD EF	333,951.41
DTA	2980	#MULTIVALUE ADOT GEER	2,265,614.12 313,707.89
DTA	3113	HUF	150,981,042.98
DTA	3153	REV	105,180,763.96
DTA	3701	LAD	11,675,654.36
DTA DTA	3728 3737	UST	3,888,661.05
DTA	5004	DEP HBP	473,118.29 120,043.17
DTA	5008	#MULTIVALUE	1,554,350.23
DXA	2020	DENTAL BRD	3,805,095.64
EBA	2025	GIFTS	554.45
ECA EDA	2425 1006	CITIZN CLN ELEC	28,436,376.15
EDA	1007	ACADEMIC CONTES CHARTR SCHL STI	21,013.10 3,567.45
EDA	1009	SPECIAL EDUCATN	11,427,432.34
EDA	1114	SCHL ACCT-P301	7,951,118.70
EDA	1116	SCHL SFTY-P301	17,806,077.48
EDA	1117	CHARACT ED-P301	243,933.72
EDA EDA	2000 2025	FED GRANTS	17,625,640.58
EDA	2026	EDUCATN DONATN ROBERT H SEKVEN	15,757.79 337,829.23
EDA	2136	AZ YOUTH FARM L	172,010.87
EDA	2145	BROADBAND EXP	1,903,032.58
EDA	2399	TEACHER CERTIFI	882,380.77
EDA	2470	FAILNG SCHL TUT	3,573,664.87
EDA EDA	2471 2485	CLASSROOM SITE	258,009,249.72
EDA	2492	ENGL LRNR BONUS INSTRUCTNL IMPR	28,286.58 2,855.66
EDA	2500	IGA	612,107.25
EDA	2528	SW COMPEN INSTR	12.76
EDA	2535	ENGLISH IMMERSN	2,316,292.41
EDA EDA	2566 2570	AUTOMATION PROJ	30,209.51
EDA	2580	EMPOWMT SCHLSHP PROF DEV	8,758,440.28 47,774.10
EDA	2595	DUAL ENROLLMENT	545,912.61
EDA	2612	CIVICS	482,412.00
EDA	2635	COMPSCI PRO DEV	2,998,260.51
EDA	2641	COLLEGE CRED	29,725.91
EDA EDA	2685 2980	CREDENTIALS ED GEER	3,964,629.58 17,975,350.54
EDA	2999	ARRA	0.03
EDA	3138	PERMNNT SCHL EA	7,963,508.54
EDA	4209	DOE INTERNAL SV	2,082,509.82
EDA	4210	EDUC COMMODITY	794,850.57
EDA EDA	4211 9000	DOE PRODUCTN RV IND COST RECOVE	945,917.57 3,630,338.83
EOA	2000	FEDERAL GRANTS	310,009.05
EOA	2500	ISA FUND	151,714.79
EOA	3777	OEO DEVELOPMENT	14,654,204.49
EOA	3888	OEO OPERATIONS	1,586,931.11
EVA	2000	AIR QUALITY FEE	4,760,242.98
EVA EVA	2200 2220	AIR PERMIT ADMI EMISSIONS INSPE	2,795,801.23
EVA	2240	CLN AIR IN LIEU	7,744,336.89 8,288.33
EVA	2365	VOLUN VEHCL REP	2,668,124.43
EVA	2449	EMPLOYEE RECOGN	1,408.75
EVA	3013	ELMIRAGE FLD PR	99.81
EVA	3014	ELMIRAGE CLSR P	125.93
EVA EVA	3031 3032	EMERGENCY RESPO EMERGENCY FEES	483,085.44 438,914.72
- v/ \	0002	LIVILITY FEED	450,314.12

	AGY		
AGY	FUND	TITLE	Ending Balance
EVA	3110	SOLID WASTE FE	2,076,799.50
EVA EVA	3242 3330	RECYCLG PROG AD	934,950.80
EVA	3450	HAZARDS WASTE M UST REVOLVING	758,320.86 32,233,021.08
EVA	3510	FINANCL ASSR RV	47,481.60
EVA	3640	WQARF W OSBORN	27,050.68
EVA	3650	WQARF W CTRL PH	124.34
EVA	3655	NORTH PLUME	31,000.31
EVA	3660	WQARF BRDWAY PA	20,054.89
EVA EVA	3670 3680	HONEYWELL 13 AC AOC - PREPAID S	3,292.70 178,405.54
EVA	3691	WQARF W OSBORN	80,000.00
EVA	3810	ASARCO HELVETIA	461,548.49
EVA	4000	WTR QUALITY ASS	5,054,580.87
EVA	4010	WQARF PRIOR SIT	1.03
EVA	4100	WTR QUALITY FEE	3,097,226.21
EVA EVA	4150 4220	SAFE DRINKING MONITORG ASSIST	930,873.57 509,178.33
EVA	4230	VOLUN REMEDIATI	530,273.48
EVA	4240	INSTITUTIONAL	87,814.80
EVA	4500	DAMAGE CLAIM	4,645.77
EVA	8002	AIR GRANTS	(2,054.22)
EVA	8003	WASTE GRANTS	55,656.39
EVA EVA	8004 8071	WTR GRANTS	129,936.98
EVA	8241	HAZARDS WASTE M MULTI SITE MGMT	196.37 (6,897.53)
EVA	8302	DEFENSE DPT ENV	64,763.34
EVA	8811	PERFOR PARTNRSH	(395,118.98)
EVA	9000	IND COST RECOVE	4,349,700.94
EVA	9500	DEQ IGA	621,030.23
FAA	2225	SMALL WTR SYS	380,551.20
FAA FAA	2311 2336	GADA WTR SUP DEV	12,835,365.34 40,000,000.00
FAA	4309	CW FEE PROGRAM	4,482,846.55
FAA	4310	CW FED LOAN	(12,593.17)
FAA	4312	CW DS PRINCIPAL	60,159,059.57
FAA	4313	CW DS INTEREST	18,041,491.57
FAA FAA	4315 4317	DEBT SVC RSV-CW	3,738,323.92
FAA	4319	CW FEES NON PRO FIN ASSIST - CW	5,525,899.90 14,473,396.55
FAA	4320	DW DSR	2,511,370.58
FAA	4321	NSF	644,137.44
FAA	4322	DW FEES NON PRO	8,751,306.25
FAA	4324	DW FIN ASST	64,647,036.23
FAA FAA	4332 4333	DW DS PRINCIPAL	31,523,002.35
FAA	4336	DW DS INTEREST DW FEES PROG IN	9,312,749.98 519,071.81
FAA	5352	AFA OP FUND	2,051,630.37
FDA	2026	BD OF FUNRL DIR	743,788.92
FDA	2159	FINGERPRINT	752.00
FOA	2169	ARSON DETECTION	104,452.49
FOA FOA	2233 2234	FEDERAL GRANTS OTHER FORESTRY	347,118.44
FOA	2235	INMATE FIRE	1,294,267.42 1,505,903.26
FOA	2360	FIRE SUPP	2,096,020.31
FOA	2456	NONNATIVE VSE	1,947,903.21
FOA	2500	ISA	2,532,408.14
FOA	2578	TRAMPOLINE	9,094.00
FOA FXA	9000 2598	IND COST RECOVE SPAY AND NEUTER	552,171.97 346,674,63
GFA	2000	FED GRANTS	346,674.63 5,475.29
GFA	2027	GM FSH	40,228,057.95
GFA	2028	GM FSH RV L	4,378,269.07
GFA	2029	WLDLF CONSRV RE	367,126.48
GFA	2036	LAND WTR CONSRV	34,238.71
GFA GFA	2062 2079	CONSERVTN DEVEL	2,621,624.42
GFA GFA	2079	WTRCRFT LICENSG WLDLF THEFT PRE	6,167,327.45 144,948.32
	_000		177,070.02

	AGY		
AGY	FUND	TITLE	<b>Ending Balance</b>
GFA	2127	NON GF ENDANGER	839,923.76
GFA GFA	2203 2253	CAPTL IMPRVMNT	1,829.53
GFA	2279	OFF-HWY VEHICLE WILDLIFE ENDOWM	1,665,525.37 4,033,440.39
GFA	2290	HERITAGE EE	236,201.14
GFA	2291	HERITAGE HE	1,045,847.63
GFA	2292	HERITAGE ADM	131,188.42
GFA	2293	HERITAGE PA	308,958.78
GFA GFA	2294 2295	HERITAGE ACQ	7,840,302.68
GFA	2296	#MULTIVALUE HERITAGE UR	3,681,228.98 1,657,622.80
GFA	2442	FIREARMS SAFETY	109,276.74
GFA	2497	AZ WLDLF CONSER	8,463,766.53
GFA	2500	ISG	17,283.49
GFA	2536	WLDLF RESTRTN E	449.56
GFA GFA	2600 3111	CREDIT CARD CLE	(5,185.27)
GFA	3167	G F TRUST IN-LIEU FEE	16,407,911.90 4,207,049.59
GFA	3709	G F CALIFORNIA	41,599.86
GFA	3711	G F FED DUCK ST	140,534.98
GFA	3712	G F BIG GAME PE	356,898.23
GFA	3714	G F KIABAB COOP	122,783.19
GFA	4007	G F PUBL REVOLV	88,133.96
GFA GHA	9000 2000	IND COST RECOVE FED GRANTS	2,070,468.88 86,931.84
GHA	2025	DONATIONS	7,347.00
GHA	2422	DUI ABATEMENT	1,704,230.62
GHA	2479	MOTRCCL SFT EDU	87,507.84
GHA	2480	ST HWY WRKZN SF	25,924.27
GHA	2500	ISA-ST HWY	930,177.52
GHA GMA	2544 2015	207 FUND #MULTIVALUE	9,485,194.62
GMA	2122	PRBLM GMBLG LOT	160.00 382.10
GMA	2159	DPS-FBI FINGRPR	7,298.62
GMA	2206	AZ BREEDRS AWRD	400,351.23
GMA	2340	PERMNT TRBL-ST	1,201,734.48
GMA	2350	AZ BNFTS-REV CL	6,678,994.15
GMA GMA	2369 2500	RACING INVESTIG INTERAGY SVC AG	29,824.32 53,959.75
GMA	2556	RACING REGULATN	2,423,873.73
GMA	3720	RACING COMM BON	55,572.47
GVA	2000	FED GRANTS	276,134.85
GVA	2037	CNTY FRS LV STC	729,659.86
GVA	2250 2277	FOSTER YOUTH	359,711.90
GVA GVA	2439	PRNT COM DRG ED CHILD ABUSE PRE	1,143,861.39 375,167.70
GVA	2500	GOVRNRS ISA	2,417,037.25
GVA	2975	CORONA-V RELIEF	110,629,674.69
GVA	2985	ST.RECOVERYFUND	2,157,986,674.33
GVA	3021	THE AZ	6.16
GVA GVA	3206 3207	GOVRNRS ENDOWME GOV PROMOTIONAL	6.21 20,276.37
GVA	3210	HUMAN TRAFFICKI	431.90
GVA	3216	AMC DONATED S	42,117.35
GVA	3222	D.V. FUND	20,675.52
GVA	3223	S.A. FUND	24,710.81
GVA	3224	EDUCATION	35,000.00
GVA GVA	3225 3226	YOUTH FUND CASEY FUND	11,754.76
GVA	3235	L PLATE	64,089.03 75,000.00
GVA	3236	NCAI	515.00
GVA	3238	GACA DONATION	42,721.89
GVA	3240	CRISIS SAFETY	2,853,306.84
GVA	9000	IND COST RECOVE	8,121,634.57
HCA HCA	1303 1304	TOBCC PROD TX 2 TOBCC PROD TX E	6,266,201.11
HCA	1306	TOBCC PROD TX E	3,337,677.29 2,981,609.94
HCA	2000	FED GRANTS	614,226.66
			·

	AGY		
AGY	FUND	TITLE	Ending Balance
HCA	2120	AHCCCS FUND	22,824,895.89
HCA HCA	2130 2223	DSRIP	52,528,387.52
HCA	2223 2227	AZ LTC SYSTEM SUBST ABUSE SVC	180,263,959.57 853,117.15
HCA	2300	MISC GRANTS	6,483.60
HCA	2301	ST LUKES HEALTH	30,316.00
HCA	2319	SUBST ABUSE-ALC	1,018,726.11
HCA	2325	SUBSTANCE DISOR	234,931.22
HCA HCA	2410 2439	KIDSCARE - FED HAPA	1,590,526.10
HCA	2442	HAPA-ASA3	1,450,382.22 2,705,193.61
HCA	2449	EMPLOYEE RECOGN	3,576.34
HCA	2478	BUDGT NEUTR COM	9,774.93
HCA	2494	TRAUMA N EMERGE	8,510,730.02
HCA HCA	2500 2546	INTERAGY SVC AG	17,609,150.46
HCA	2555	PRESCRP DRG REB SMI HOUSING TF	166,703,290.12 9,650,811.47
HCA	2567	NURSING FACILIT	3,612,836.61
HCA	2576	HOSPITAL ASSESS	122,227,590.44
HCA	2588	HCI FUND	59,934,428.37
HCA	2735	CHILD BH SERV	8,000,000.00
HCA HCA	3791 4503	3RD PARTY COLLE	5,342,548.25
HCA	4560	IGAS COUNTY BHS PRE-NATAL CARE	300,951.75 9,438.59
HCA	4640	AZ EARLY INTERV	25,665.50
HCA	4770	MEMBR SATISF SU	10,000.00
HCA	4850	MEDICAID CONFER	29,721.49
HDA	2000	FED GRANTS	10,582,428.67
HDA HDA	2159	DPS - FBI FING	1,832.50
HDA	2200 2201	AZDOH PROGRAM EMPLOYEE RECOGN	21,793,351.96 499.90
HDA	2235	HOUSING TRUST	44,731,019.12
HDA	2237	MOBILE HOME REL	7,663,165.28
HDA	2500	INTERAGY SVC AG	603,846.95
HDA	2510	ISA - HOUSING F	6,000.00
HDA HDA	2986 2999	HAF	19,698,433.90
HDA	3090	ARRA CONSUMER RECOV	1,101,258.37 661,143.47
HDA	3202	EHV	98,900.00
HDA	3240	CRISIS SAFETY	582,682.25
HDA	3722	MFG HSG CASH BO	670,237.90
HEA	2041	BRD OF HMOPTHC	58,158.26
HGA HGA	1600 2500	CAPITAL OUTLAY ISA	(26,900.00) 60,566.27
HIA	2000	FED GRANTS	9,590.00
HIA	2025	SW DONATIONS	3,154,877.50
HIA	2026	NON EXPENDABLE	147,175.93
HIA	2125	HISTRCL SOCIETY	49,861.54
HIA HLA	2900 2000	#MULTIVALUE	401,929.15
HOA	3207	FED GRANTS PROMOTIONAL	226,387.52 64.32
HSA	1120	SMART & SAFE	703,712.74
HSA	1121	JUSTICE REINVST	2,415,771.06
HSA	1308	TT-HCF-HEALTH E	10,994,397.95
HSA	1344	TOBCC TAX HLTH	355,845.62
HSA HSA	1600 1995	CAPITAL OUTLAY	(22,511,318.62)
HSA	2000	HEALTH SVCS LIC FED GRANTS	5,305,411.73 7,095,266.37
HSA	2008	CHILD CARE DEVE	(93,771.82)
HSA	2025	HLTH SVCS-EMPLO	9,375.85
HSA	2090	DISEASE CONTRL	3,867,217.04
HSA	2096	HEALTH RESEARCH	1,912,464.06
HSA HSA	2100 2138	WIC REBATES	149.79
HSA HSA	2138 2171	NUCLEAR EMERGEN EMERG MED OPERA	548,828.32 770,980.65
HSA	2184	NEWBORN SCREENG	763,867.84
HSA	2230	DRUG DISP EDU	10,000.00
HSA	2255	ALZHMRS RSRCH	5,355.67

	AGY		
AGY	FUND	TITLE	<b>Ending Balance</b>
HSA	2329	NURSG CR INST R	2,406,897.95
HSA	2388	LASER SAFETY	85,008.85
HSA HSA	2541 2544	SMOKE-FREE AZ	1,154,276.22
HSA	2546	MEDICAL MARIJUA PRESCRP DRG REB	58,450,198.47 1,000,000.00
HSA	2560	CHLD CNCR & DIS	33,961.00
HSA	2574	CON REM SACCT	24,828.51
HSA	2775	PH EMERGENCY	350,772.88
HSA	2975	CORONA-V RELIEF	40,939,396.79
HSA	3010	DHS DONATIONS	2,842,741.40
HSA	3011	ADOT BRST CRVCL	894,115.76
HSA	3017	ENVIRO LAB LIC	800,769.98
HSA HSA	3036 3038	CHLD FATLTY REV	271,422.78
HSA	3039	ORAL HEALTH VITL RECRD ESYS	708,951.66 1,454,369.67
HSA	3120	AZ ST HOSPITAL	4,783,215.55
HSA	3128	ST HOSPTL LND E	2,072,195.21
HSA	3170	ASH CHAR TRUST	50,295.79
HSA	3240	CRISIS SAFETY	100,000.00
HSA	3306	MEDCL STDNT LOA	115,828.32
HSA	4202	INTRNL SPCL PUR	3,016.29
HSA	4250	LOTTERY FUND	4,044,234.59
HSA	4500	ISA-IGA FUND	9,559,117.57
HSA	9001	DHS-IND COST	5,296,084.37
HUA HUA	2001 2116	FED GRANTS ARTS SPECIAL RE	203.72
HUA	2569	STPOET LAUREATE	272,527.19 2,500.00
HUA	3043	AZ ARTS TRUST	582,955.93
IAA	2025	DONATIONS	4,596.56
IAA	4014	AZ INDIAN TOWN	2,369.97
ICA	2000	FED GRANTS	215,239.78
ICA	2002	IND COMM REVOLV	256,072.04
ICA	2177	IND COMMISSION-	6,623,638.61
ICA	2180 2449	SPECIAL FUND	2,106,488.34
ICA ICA	2600	ICA EMPL REC CREDIT CARD CLE	1,591.90
IDA	1991	SIMS METAL MANA	2,504.00 1,432.16
IDA	1997	MORTGAGE RECOVE	2,980,112.71
IDA	1998	FINANCIAL SVCS	16,556,120.88
IDA	2004	APPRAISAL SUB	42,695.00
IDA	2034	INSURANCE EXAMI	2,021,298.85
IDA	2060	AUTO THEFT AUTH	7,729,606.17
IDA	2114	AZ PROPERTY	55,777.56
IDA	2126	BANKING DEPT RE	161,055.19
IDA IDA	2154 2163	AZ LIFE N DISAB	45,771.66
IDA	2316	INSRNCE FINGRPR ASSSSMNT FOR VO	106,070.00 94,198.54
IDA	2377	CAPTIVE INSURAN	620,794.59
IDA	2467	HEALTHCR APPEAL	109,526.35
IDA	2473	FINNCL SURVEILL	154,552.31
IDA	2500	ISA	716.90
IDA	3023	DEPT RECEIVERSH	884,108.00
IDA	3104	RECEIVERSHIP LI	108,311.84
IDA	3727	INSURANCE PREMI	22,897,756.83
JCA JCA	2000 2002	FED GRANTS JUSTICE ASSISTA	(5,776.52)
JCA	2134	AZ COMMISSION O	13,704,353.53 959,330.87
JCA	2198	VICTIMS COMPENS	3,084,768.67
JCA	2280	RESOURCE CENTER	468,231.53
JCA	2433	FINGERPRINT	1,145,537.21
JCA	2443	STAID TO CNTY A	0.40
JCA	2445	STAID TO INDIGE	104,091.15
JCA	2449	JCA EMP	342.55
JCA	2500	JCA ISA	42,291.66
JCA LCA	2516 2047	JC DGEF	3,583,847.52
LDA	2024	HEARING SYSTEMS FED RECLAMATION	250,000.00 46,852.74
LDA	2129	CAP MUNI	9,883.88
		S	5,000.00

	AGY		
AGY	FUND	TITLE	Ending Balance
LDA	2204	ADOA RISK MANAG	343,024.83
LDA	2212	LAND NON-GOVERN	136,160.53
LDA LDA	2253 2274	OFFHWY VEHCL RE	636,416.31
LDA	2449	ENVIRNMNTL SPEC EMPLOYEE RECOGN	57,971.76 18.86
LDA	2451	STLAND DEPT -ZO	16,753.60
LDA	2452	STLAND DEPT -LE	142,308.46
LDA	2453	STLAND DEPT -AP	128,965.00
LDA	2454	STLAND DEPT -DU	455.95
LDA	2455	RESTORE	21,424,722.88
LDA	2500	INTERAGY SVC AG	24,000.00
LDA LDA	2526 3135	DUE DILIGENCE UNIVRST IMBER L	774,694.54 98,711.58
LDA	3146	TRUST LAND MANA	20,333,673.01
LDA	3201	RIPARIAN TRUST	6,623.22
LDA	3732	LAND CLEARANCE	62,533,964.67
LDA	4009	RESOURCE ANALYS	139,923.18
LLA	1996	LIQUOR LICENSES	117,454.94
LLA	1997	GROWLERS PERMIT	95,256.83
LLA LLA	1998 2000	SAMPLING PRIVIL	88,870.00
LLA	2025	FED GRANTS DONATIONS	2,414.91 403.94
LLA	2159	DPS - FBI FINGE	5,292.00
LLA	2500	ISA FUND	49,825.49
LLA	3008	LIQUOR LICENSE	1,555,611.20
LLA	3010	AUDIT SURCHARGE	234,280.88
LLA	3011	ENFORCEMENT SUR	160,853.46
LLA	3012	ENFORCEMENT SUR	149,137.96
LLA LLA	3017 3018	3017 ISSUANCE 3018 RENEWAL	229,213.19 468,600.00
LLA	3066	RICO	105.45
LOA	2122	LOTTERY	59,162,633.51
LOA	2133	LOTTERY BENE	40,000,000.00
LOA	3179	LOTTERY PRIZE	39,915,724.84
MAA	1010	MILITARY INSTAL	2,263,267.00
MAA	1990	EMERGENCY AND D	5,136,540.16
MAA MAA	2000 2001	FED GRANTS FED GRNTS EMERG	889.11 1,099,494.92
MAA	2002	FED GRANTS MILI	6,057,639.05
MAA	2100	FED SUPPORT	385.60
MAA	2106	CAMP NAVAJO	11,928,065.11
MAA	2124	MORALE WELFARE	310,009.86
MAA	2138	NUCLR EMERG MNG	2,237,567.88
MAA	2140	NATIONAL GUARD	290,859.11
MAA MAA	2200 2416	FED COOPRTV AGR ARMORYPROPERTY	15,240.35
MAA	2500	INTERAGY SVC AG	960,160.00 856,421.58
MAA	2602	EMAC REVOLVE	1,298,017.43
MAA	2975	CORONA-V RELIEF	176,796.64
MAA	3240	CRISISCSAFETYNT	120,000.00
MAA	9000	IND COST RECOVE	2,633.04
MEA	2038	AZ MEDICAL BRD	9,334,087.89
MIA MIA	2000 2400	FED GRANTS FED EDUC TRAINI	(8,620.39) 293,249.18
MIA	2408	ABANDONED MINE	134,785.40
MIA	2511	AGGREGATE MINNG	144,043.35
MTA	2159	FINGERPRINT PRO	922.00
MTA	2553	BRD OF MASSAGE	1,350,131.91
NAA	3002	NAUCAPINFR	0.01
NBA	2042	NATUROPATHIC EX	1,646,339.23
NCA NSA	2043 2110	NURSING CARE IN	517,638.14
NSA	2500	AZ WBF - NSA YEAR 2000 - GIT	352,772.70 222.53
OBA	2023	BRD OF OPTOMETR	462,162.72
OBA	2159	FINGERPRINT	198.00
OSA	2048	OSTEOPATHIC EXA	2,958,356.96
ОТА	2263	OCCUPATIONAL TH	911,884.14
PBA	1107	PERSONNEL DIVIS	443,534.25

	AGY		
AGY	FUND	TITLE	Ending Balance
PCA	2277	DRUG TREATMENT	4,135,436.34
PEA PEA	2000 2128	FED GRANTS	96,801.51
PEA	2358	PRIV POSTSEC ED #MULTIVALUE	2,682.42 815,923.76
PEA	2402	DONATIONS	70,025.90
PEA	2405	PSTSND EDUCATIO	120,827.37
PIA	2449	EMPLOYEE RECOGN	3.71
PIA	3129	PIONEERS HOME S	13,863,503.59
PIA	3130	MINERS HOSP DIS	9,594,779.00
PIA PIA	3143 3144	SPECIAL DONATI CEMETERY PROCD	75,030.06
PMA	2000	MEDICAL GAS	60,274.57 4,800.00
PMA	2052	BRD OF PHARMACY	9,516,835.76
PMA	2359	CONTRLD SUBST P	1,533,500.51
POA	2055	PODIATRY	185,237.87
PPA	2500	INTERAGY SVC AG	132.32
PRA PRA	2000 2106	FED GRANTS	363,819.26
PRA	2202	STLK IMPRV NAPP STPRK REVN OPER	9,789,802.21 33,316,554.81
PRA	2253	OFF-HWY VEHICLE	11,739,198.79
PRA	2434	LCF ADMINISTRAT	94,805.37
PRA	2448	PARTNERSHIP	771,991.75
PRA	2600	CREDIT CARD CLE	305,969.62
PRA	3117	STPARKS DONATIO	565,914.29
PRA PSA	3125 1999	SUSTAIN CAPTL POLCE ADM	523,052.14
PSA	2000	FED GRANTS	21,590.62 1,087,571.59
PSA	2032	HWY PATROL	71,056,248.23
PSA	2049	PEACE OFFICERS	4,525,629.04
PSA	2085	JOINT-CONTROL	13,572,080.01
PSA	2108	SAFETY ENFORCE	257,063.10
PSA PSA	2278 2280	RECORDS PROCESS DRUG ENFORCEMEN	742,964.37
PSA	2285	MV LIABILITY	125,281.53 306,813.00
PSA	2322	ADMINISTRATION	3,265,676.39
PSA	2370	FORENSIC FUND	6,111,946.36
PSA	2380	MOTR SF REVL	26,170.20
PSA	2386	FAMLS FALLN POL	99,843.86
PSA PSA	2391	PUBLC SFTY EQUI	1,532,494.99
PSA PSA	2396 2433	GANG IM INTEL T FINGERPRINT	3,023,531.27 3,613,332.23
PSA	2435	BRD OF FINGRPRN	150,318.53
PSA	2445	INDIGENT	249,736.22
PSA	2490	DPS LICENSING	629,854.33
PSA	2500	ISA	2,849,557.21
PSA PSA	2510	PARITY COMPENSA	5,022,439.99
PSA PSA	2518 2519	CONCEALED VICTIM	3,923,587.68 1,457,519.16
PSA	2975	CORONA-V RELIEF	1,905.17
PSA	3075	POTE	1,044,938.82
PSA	3076	PS IF	1,500,000.00
PSA	3123	ANTI-RACKETEERI	8,529,542.26
PSA	3702	CRIMINAL JUSTIC	1,245,365.36
PSA PSA	4216 9000	RISK MANAGEMENT IND COST RECOVE	18,993.09 2,844,220.51
PTA	2053	BRD OF PHYSICAL	1,679,069.65
PVA	2056	BD OF PRVT PSTS	213,909.90
PVA	3027	STUDNT TUITN RE	181,141.03
RBA	2269	RESPI CR EX BD	203,163.54
REA	2537	CONDO AND PLAN	6,000.00
REA REA	3119 4011	REAL ESTRECOVER	1,037,050.64
RGA	2406	REA EDUCATION R REGISTRAR OF CO	28,858.08 3,859,262.55
RGA	3155	RGA RECOVERY	20,284,145.42
RGA	3721	RGA CASH BOND	1,905,594.43
RGA	3725	PROMPT PAY COM	2,000.00
RSA	1406	PSPRS ADMIN	45,733.59
RTA	1401	RETRMNT SYSTM A	202,968.92

	AGY		
AGY	FUND	TITLE	Ending Balance
RTA	1407	RETRMT SYSTM NA	555,029.60
RTA RVA	1408 1309	LTD TRUST TOBACCO TAX ADJ	22,360.93 141,758.35
RVA	1315	HEALTH CARE ADJ	0.99
RVA	1510	DOR EXCISE	295,402,536.10
RVA	1512	CASH IN LIEU OF	4,321,583.66
RVA	1520	UNCLAIMED PROPE	6,359,799.64
RVA RVA	1530 1601	UNCLAIMED PROPE VETERANSSETTLMT	1,338,296.16
RVA	2069	REV INCM TAX	1,592,650.53 24,920,351.47
RVA	2088	CORRECTIONS	785,064,313.97
RVA	2166	REV PUBLICTN RV	20,517.14
RVA	2179	DOR LIABILITY S	1,224,642.55
RVA RVA	2356 2449	WASTE TIRE GRAN EMPLOYEE RECOGN	2,530,224.16 1,140.38
RVA	2463	RVA ADMINISTRAT	7,827,215.37
RVA	2500	ISA	900,777.13
RVA	2975	CORONA-V RELIEF	125.51
RVA	3745	ESCHEATED ESTAT	193,061.86
SDA SDA	1700 2000	TELECOM FR DEAF FED GRANTS	561,040.96
SDA	2011	NON FED GRANTS	745,545.42 549,829.80
SDA	2444	SCHLS DEAF BLND	3,071,182.30
SDA	2486	ASDB CLASSROOM	3,283,686.26
SDA	2492	INSTR IMPRVMNT	1,824.58
SDA SDA	3148 4221	TRUST	261,520.65
SDA	4221	COOPERATIVE SVC ENTERPRISE	4,537,633.10 280,225.72
SFA	2373	LEASE TO OWN	1,743,684.34
SFA	2392	BUILDNG RENWL G	79,709,034.56
SFA	2460	NEW SCHL FACILI	81,509,716.69
SFA	2484	EMERG DEFICIENC	528,343.11
SFA SFA	2500 5010	IGA AND ISA IMPR REV BND DE	72,733.25 9,316,060.25
SFA	5022	IMP BND 2002	299.65
SFA	5030	TRST BND DBT	22,412.86
SPA	2075	SUPRM CRT CJEF	6,829,672.38
SPA SPA	2084 2119	GRNTS N SPECL R	19,167,989.89
SPA	2119	COMMNTY PUNISHM JUV PROBATION	284,687.30 9,041,135.19
SPA	2246	JUDCL COLLCTN E	5,722,122.40
SPA	2247	DEFENSIVE DRIVI	746,293.22
SPA	2275	CRT APPNTD SPEC	10,854,935.85
SPA	2276	CONFIDENT INTERM	814,046.60
SPA SPA	2277 2382	DRG TRTMNT EDUC AZ LENGTHY TRIA	3,913,312.12 455,825.42
SPA	2415	CRIMNL CASE PRO	14,219.29
SPA	2440	COURT REPORTERS	69,799.03
SPA	2446	STAID TO COURTS	721,455.14
SPA SPA	2516 3013	COURTS DGEF	2,300.11
SPA	3075	PUBLIC DEFENDER POTF	2,898.94 1,780,562.00
SPA	3245	ALTERNATIVE DIS	591,809.47
STA	2000	FED GRANTS	411,530.64
STA	2115	STLIBRARY	112,535.35
STA STA	2116	LIBRARY	104,036.09
STA	2117 2265	BTBL-FRIENDS DO DATA PROCESSING	612,259.86 150,025.06
STA	2357	E-SYSTEMS IMPRO	6,306,925.03
STA	2367	COUNTY VR FUND	231,046.78
STA	2387	NOTARY BOND	135,138.67
STA	2426	STANDING POLITI	79,049.23
STA STA	2431 2500	RECORDS SVCS IGA AND ISA	1,107,103.76 44,310.69
STA	2521	ELECTION TRAINI	8,697.81
STA	2557	ADDRESS CONFIDE	246,341.99
STA	4008	GIFT SHOP REVOL	14,986.23
SYA	2058	BRD OF PSYCHOLO	1,292,250.94

	AGY		
AGY	FUND	TITLE	Ending Balance
SYA	2059	BEHAVIOR ANALYS	416,031.50
TEA TEA	2070 2071	TEA	5,460,187.13
TOA	2236	TEA BD INVESTIG TOURISM	41,035.15 7,113,262.05
TOA	2975	CORONA-V RELIEF	6,505.15
TRA	1120	SMARTSAFEAZ	12,905,761.82
TRA	1121	JST REINVEST	17.44
TRA	2059	MINERAL LEASING	290,018.68
TRA TRA	2111 2571	LAW ENFOR BOATN EMPOWERMENT SCH	204,564.92
TRA	2574	PUB. DEP ADMIN	3,078,907.67 498,715.76
TRA	2675	GUARANTEE FUND	102,518,826.35
TRA	2676	EXPENSE ACCOUNT	4,172,068.39
TRA	3033	FIREFIGHTERS EM	267.86
TRA TRA	3034 3122	BUDGET STABILIZ	962,615,700.42
TRA	3157	COLG SVGS TRUST TREAS CONDEMNAT	808,224.96 11,592,655.12
TRA	3166	LGIP-LOCL GOVER	2,031,953,515.52
TRA	3167	LGIP-GOVT POOL	1,993,450,413.77
TRA	3170	LGIP-2004B COP	21,669.65
TRA	3173	LGIP-LEHMAN BRO	20,892,017.39
TRA TRA	3176 3177	LGIP LT INVESTM LGIP-GOV LT INV	532,776,081.76
TRA	3191	PEACE OFFCR MEM	284,003,758.48 1,821.89
TRA	3310	POLITICAL PARTY	19,169.70
TRA	3318	#MULTIVALUE	2,444,993,897.86
TRA	3319	ENDOWMENT TRUST	18,430,828.18
TRA	3323	ENDOW RENTL INC	23,210,731.92
TRA TRA	3702 3738	CRIM JUSTICE EN SUPRM CRT RET	505,765.21 2,490.61
TRA	3739	CT OF APPLS I R	8,360.33
TRA	3740	CT OF APPL II R	1,422.10
TRA	3741	TRSR BANKNG INV	18,153,676.39
TRA	3742	CNTRL AZ WTR CO	503,879,453.99
TRA TRA	3795 3848	TRSRS OPERATING LTAF - VLT	1,172,798.25 52,176.17
TRA	4501	FTGP- ST CRTS	4,946.10
TRA	4502	FTGP- LCL CRTS	155,272.42
TRA	6071	CDILOB N-INVEST	95,053,549.92
TRA TRA	6201 6210	CDILOB INVESTAB	52,798.02
TRA	6372	PPE CASH BOND PLAN SIX - SRP	297,743.49 1,058.38
TRA	6420	TEL SOL - ACF M	13,359.81
TRA	6491	TELE SOL CASH B	568.01
TRA	7090	TREASURERS	3,018,762,840.10
TRA	9005	DES UNEMPLOYMEN	2,680,961.50
TRA UAA	9410 2238	NON-ENDOW INTRS U OF A COLLEGIA	704,944.58 1,375,266.21
UAA	3031	RES ED MUSEUM	863,010.47
UAA	3032	ACQUISITION	299.17
UAA	3133	SCHL OF MINES L	422,523.69
UOA	2175	RESIDNTL UTIL C	1,101,086.86
VSA VSA	1601 2000	SETTLEMENT FUND FED GRANTS	84,743.84 1,912,108.42
VSA	2077	ST VETERANS CON	1,912,100.42
VSA	2339	MILITARY FAMILY	7,395,283.94
VSA	2355	HOME FR VETERAN	14,082,031.15
VSA	2356	VA REIMB-RESTRI	150,733.54
VSA VSA	2441 2449	VETERANS DONATI	5,295,485.87
VSA VSA	2449 2499	EMPLOYEE RECOGN AZ STATE VET	4,829.63 2,109,904.71
VSA	2975	CORONA-V RELIEF	5,348,780.88
VSA	3218	VETERANS FIDUCI	2.49
VSA	3219	HYPERBARIC FUND	25,000.00
VTA	2078	VETER MEDCL EXA	2,146,961.43
WCA WCA	1021 1302	FLOOD WARNG SYS AZ WTR PROTECTI	366,258.52
WCA	1302	AZ WTR PROTECTI AZ WTR PROTC-AD	2,288,668.33 39,341.74
<del>-</del>			50,511.74

	AGY		
AGY	FUND	TITLE	<b>Ending Balance</b>
WCA	2000	FED GRANTS	515,319.94
WCA	2026	DONATIONS	177,492.94
WCA	2111	WBF-PHOENIX AMA	1,182,695.00
WCA	2112	WBF-TUCSON AMA	361,323.31
WCA	2113	WBF-PINAL AMA	209,469.73
WCA	2114	WBF - MARICOPA	3.00
WCA	2115	WBF - PIMA	3.00
WCA	2117	WBF-NEVADA OPER	20,070.09
WCA	2118	WBF-NEVADA RESO	3,825.34
WCA	2119	WBF-GRNTS DONAT	3.71
WCA	2121	WBF-ADMIN	598,543.05
WCA	2191	GENRL ADJUDICAT	35,814.60
WCA	2218	DAM REPAIR	6,459,810.42
WCA	2304	AZ WTR QUALITY	320,999.75
WCA	2398	WTER RECRCS	5,675,838.89
WCA	2410	WCA PUBLICATION	7,114.41
WCA	2411	WCA PRODUCTION	2,303.42
WCA	2449	EMP. RECG. FUND	477.45
WCA	2491	WELL ADMIN ENFO	1,631,086.87
WCA	2500	IGA	547,319.73
WCA	2509	ASSURED	592,337.40
WCA	2600	CREDIT CARD CLE	85,118.06
WCA	3220	GW & IRR EFF FD	26,900,133.96
WCA	3221	SYS CONSV FND	18,860,360.30
WCA	3230	DRGHT MIT REV F	160,000,000.00
WCA	4010	AUGMNT-PHX AMA	907,072.98
WCA	4021	AUGMNT-TUC	80,122.73
WCA	4030	AUGMNT-PRESCOTT	97,673.67
WCA	4040	AUGMNT- PINAL	246,513.40
WCA	4070	AUGMNT-SANTA CR	328,820.07
WCA	4080	DCP C&A GRANTS	1,940,094.00
WCA	4110	PRCH N RETR-PHX	109,004.45
WCA	4140	PRCH N RETR-PIN	39,496.44
WCA	9000	IND CST RECOVER	1,679,195.13
YYA	3200	RETIREE ACCM SL	7,188,040.47
RVA	1032	TEMP TRANS PRIV/USE TAX	2,402,384.27
RVA	1510	DOR EXCISE	295,402,536.10
RVA	1512	CASH IN LIEU OF BONDS	4,321,583.66
RVA	2069	REVENUE INCOME TAX	24,920,351.47
		GRAND TOTAL	\$ 23,148,901,023.69

50

# STATE OF ARIZONA OFFICE OF THE TREASURER NOTE TO SUMMARY OF CASH ON DEPOSIT WITH TREASURER JUNE 30, 2021

#### (UNAUDITED)

NOTE - The Summary of Cash on Deposit with Treasurer schedule presents a detail summary of the monies the State Treasurer holds for state agencies, other political subdivisions (primarily counties, cities, and towns), and public entities for the year ended June 30, 2021, as recorded on the Arizona Financial Information System (AFIS) on essentially a cash basis. The operating fund balance (at cost) is \$8.9 billion, which includes the general fund's share (at cost) of \$1.8 billion.