Chandler Unified School District

Maricopa County

Efficiency peer groups 1 and T-3, Achievement peer group 2¹

Legislative district(s): 12, 17, and 18

District size, location: Very large, Suburb

Students attending: 44,256

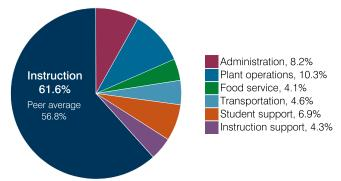
STUDENT ACHIEVEMENT, STUDENT AND

TEACHER MEASURES, AND REVENUES

Number of schools: 43

OPERATIONAL EFFICIENCY

Spending by operational area



Efficiency measures relative to peer averages

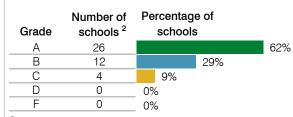
Operational area	Measure	District	Peer average	State average	
	Cost per pupil	\$613	\$712	\$860	
Administration	Students per administrative position	104	80	66	
Plant	Cost per square foot		\$6.18	\$6.34	
operations Square footage per student		106	149	156	
Food service	Cost per meal	\$3.03	\$2.87	\$3.02	
Cost per mile		\$5.12	\$4.47	\$4.05	
Transportation	Cost per rider	\$1,404	\$1,248	\$1,301	
Very low	Low Compar	able	High	Very high	

Per pupil spending

					Peer	State		
		District average				average		
Spending by area	2017 2018				2017 2018 2018			
Instruction	\$	4,402	\$	4,606	\$ 4,531	\$ 4,480		
Administration	597 613				712	860		
Plant operations	765 769			769	916	988		
Food service		323		308	331	425		
Transportation		342		347	358	388		
Student support		511		516	704	693		
Instruction support		320		316	395	462		
Total operational		7,260		7,475	7,947	8,296		
Land and buildings		1,814		785	631	827		
Equipment		414		295	317	409		
Interest		220		236	232	228		
Other		270		284	207	169		
Total nonoperational		2,718		1,600	1,387	1,633		
Total per pupil spending	\$	9,978	\$	9,075	\$ 9,334	\$ 9,929		

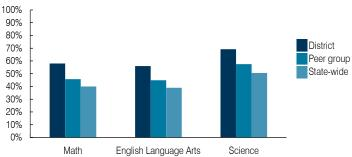
See Appendix A for information such as districts included in each peer group and Appendix B for sources and methodology.

ADE-assigned school letter grades



Excludes schools for which letter grades were not published by ADE. See Appendix B for more information.

Students who passed State assessments



Student and teacher measures

		Peer	State
Measure	District	average	average
Attendance rate	95%	94%	94%
Graduation rate (2017)	94%	90%	78%
Poverty rate (2017)	9%	12%	19%
Special education population	11%	13%	12%
Students per teacher	18.9	18.5	18.4
Average teacher salary	\$55,242	\$47,265	\$48,951
Amount from Prop 301	\$6,405	\$6,556	\$6,411
Average years of teacher experience	11.5	11.5	11.4
Percentage of teachers in first 3 years	12%	19%	19%

Per pupil revenues

						Peer		State	
	District				a١	/erage	average		
Revenues by source		2017		2018		2018	2018		
Federal	\$	567	\$	443	\$	875	\$	1,317	
State		3,765		3,986		3,546		4,011	
Local		4,309		4,526		5,443		4,592	
Total per pupil revenues	\$	8,641	\$	8,955	\$	9,864	\$	9,920	
Select revenues from common sources									

ocicot icventaco nom commo	11 3	ouices
Equalization formula funding	\$	5 190

Equalization formula funding	\$ 5,190	\$ 5,328	\$ 5,492	\$ 5,585
Grants	571	522	937	1,241
Donations and tax credits	165	156	94	90

Number of peers

Select revenues from less common sources re							
Desegregation	\$	0	\$	0	4 of 10		
Small school adjustment		0		0	0 of 10		
Federal impact aid		0		0	2 of 10		
Voter-approved levy increases	1	,319		1,389	10 of 10		

Arizona Auditor General

Arizona School District Spending—Fiscal Year 2018 | March 2019 | Report 19-203

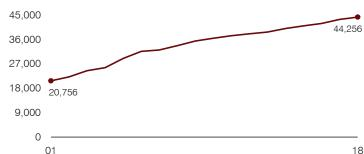
Chandler USD—page 2

Instructional spending percentage

Year: 2001 2002 2003 2004 2005 2006 2007 2008 2009 2010 2011 2012 2013 2014 2015 2016 2017 2018 Percentage: 60.7 62.1 63.2 63.6 63.7 63.7 63.2 62.3 62.4 62.0 60.6 60.9 60.6 61.1 61.1 61.0 60.6 61.6

TRENDS AND FINANCIAL STRESS ASSESSMENT Fiscal years as indicated

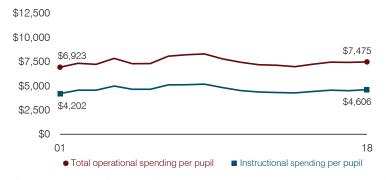




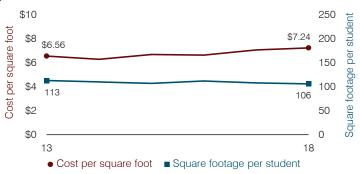
Administrative cost per pupil



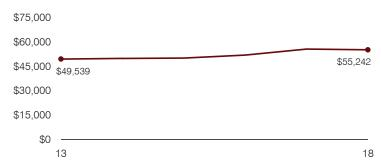
Total operational and instructional spending per pupil (inflation adjusted to 2018 dollars)



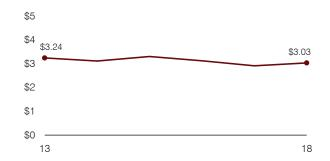
Plant cost per square foot and square footage per student



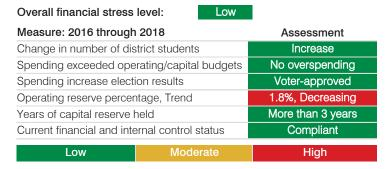
Average teacher salary



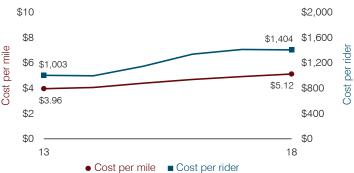
Food service cost per meal



Financial stress assessment



Transportation costs per mile and per rider



Arizona Auditor General

Arizona School District Spending—Fiscal Year 2018 | March 2019 | Report 19-203