Avondale Elementary School District

Maricopa County
Peer groups: Operational 8 and T-2, Achievement 13¹

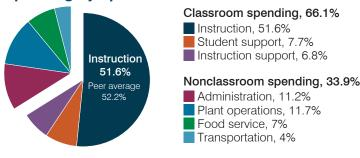
Legislative district(s): 4, 13, and 19

District location: Suburb Number of schools: 8 Graduation rate (2018): N/A

Instructional spending percentage by year

2001 2002 2003 2004 2005 2006 2007 2008 2009 2010 2011 2012 2013 2014 2015 2016 2017 2018 2019 60.1 62.4 64.8 64.1 63.9 61.1 60.3 59.7 58.6 56.3 55.2 52.2 50.7 52.6 51.6 53.1 50.9 50.5 51.6

Spending by operational area



Operational measures relative to peer averages

Operational area	Measure	District	Peer average	State average
Administration	Cost per pupil	\$955	\$1,047	\$903
	Students per administrative position	62	65	66
Plant operations	Cost per square foot	\$7.05	\$6.60	\$6.49
	Square footage per student	141	145	158
Food service	Cost per meal	\$2.88	\$2.91	\$3.08
Transportation	Cost per mile	\$6.47	\$6.82	\$4.29
	Cost per rider	\$1,349	\$1,386	\$1,424
Very low	Low Compa	rahlo	High	Very high

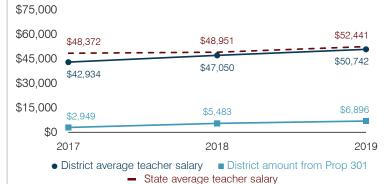
Per pupil spending

				Peer	State
	District		average	average	
Spending by area		2018	2019	2019	2019
Instruction	\$	3,958	\$ 4,383	\$ 4,648	\$ 4,869
Student support		578	650	678	754
Instruction support		508	579	551	497
Administration		963	955	1,047	903
Plant operations		960	996	972	1,027
Food service		544	591	672	438
Transportation		319	340	345	417
Total operational		7,830	8,494	8,913	8,905
Land and buildings		322	385	1,393	1,086
Equipment		392	499	556	496
Interest		205	252	344	261
Other		150	200	203	180
Total nonoperational		1,069	1,336	2,496	2,023
Total per pupil spending	\$	8,899	\$ 9,830	\$11,409	\$10,928

Percentage point change in spending by operational area (fiscal year 2014 versus 2019)

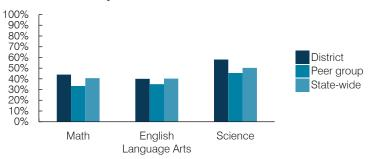


Average teacher salary and other measures



Measure	2017	2018	2019
Students per teacher	18.9	19.8	19.2
Average years of teacher experience	8.1	8.5	8.6
Percentage of teachers in first 3 years	26%	31%	29%

Students who passed State assessments²



See Appendix A for information, such as districts included in each peer group, and Appendix B for sources and methodology.

Arizona Auditor General Arizona Scho

School letter grades are available at https://azreportcards.azed.gov.